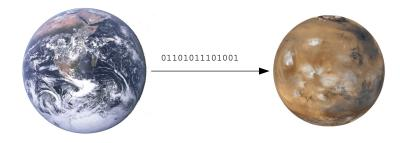
Architecture Guide for Geo-Redundancy

Multiversion Asynchronous Replicated Storage



Thomas Schöbel-Theuer (tst@1und1.de)

Version 0.1a-140

Copyright (C) 2013-16 Thomas Schöbel-Theuer

Copyright (C) 2013-16 1&1 Internet AG (see http://www.lund1.de shortly called 1&1 in the following).

Permission is granted to copy, distribute and/or modify this document under the terms of the GNU Free Documentation License, Version 1.3 or any later version published by the Free Software Foundation; with no Invariant Sections, no Front-Cover Texts, and no Back-Cover Texts. A copy of the license is included in the section entitled "GNU Free Documentation License".

Abstract

This guide explains how to select the right $storage\ architecture$ for typical use cases in big enterprises. Besides general storage architectures, solutions and pitfalls of **geo-redundancy** / long-distance replication are highlighted.

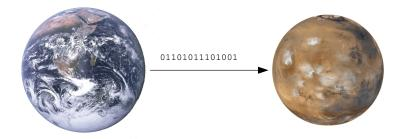
Cost and risk are treated as well, addressing some management needs up to CTO level. Part II explains the architectural goals and methods behind the Linux-based OpenSource solution MARS.

MARS is a key component for achieving **geo-redundancy** under Linux, for example Disaster Recovery (DR) at datacenter granularity, and/or Location Transparency (LT) at VM / LV granularity.

It can help to increase **reliability** via Sharding, and to **save cost** by optional support for local storage in addition to network storage.

It eases load balancing and background migration of data, even over long distances.

MARS is in enterprise-critial production since 2014, and on thousands of Linux servers replicating petabytes of data.



Many thanks for constructive feedback which helped to improve this document series and related material like presentation slides:

- Philipp Reisner from Linbit
- Ewen NcNeill and Simon Lyall from the Australian / New Zealand Linux community
- \bullet Jens Clever and Jörg Mann, external free lancers working at 1&1
- $\bullet\,$ Anders Henke and Christian Albert and Kai Müller and David Meder-Marouelli from 1&1 Ionos
- $\bullet\,$ Olof Sandström-Herrera from Arsys

Please report any omissions in case I forgot somebody.

Preface

Introduction

This guide explains how to select the right *storage architecture* for typical use cases in big enterprises. Besides general storage architectures, solutions and pitfalls of **geo-redundancy** / **long-distance replication** are highlighted.

Cost and risk are treated as well, addressing some management needs up to CTO level. Part II explains the architectural goals and methods behind the Linux-based OpenSource solution MARS.

MARS is a key component for achieving **geo-redundancy** under Linux, for example Disaster Recovery (DR) at datacenter granularity, and/or Location Transparency (LT) at VM / LV granularity.

It can help to increase **reliability** via Sharding, and to **save cost** by optional support for local storage in addition to network storage.

It eases load balancing and background migration of data, even over long distances.

MARS is in enterprise-critial production since 2014, and on thousands of Linux servers replicating petabytes of data.

Purpose

This document explains and discusses how to select the right storage architecture for typical use cases in big enterprises. Besides general storage architectures, pitfalls of geo-redundancy and long-distance replication are highlighted.

In addition to technical discussion, **cost and risks** are treated as well, addressing some **management needs** up to CTO level.

In contrast to several other publications, it is *not* an enumeration of sheer endless possibilites and components on the market. It provides **guidance** about the **structures** and **ideas** *behind* storage architectures and their connection to application processing. Particular attention is on **avoidance** of **pitfalls**.

It provides both *technical* and *management* guidance about selection of architectures as well as their implementation *classes*, and also about selection of suitable component *classes*.

Finally, it helps checking for use cases where MARS will be a good solution, and where other solutions will be better suited. It also addresses some unexpected problems when inappropriate types of cluster managers are selected for long-distance replication.

Scope

The following topics are covered within this document:

- Management Summary
- Architectures of Cloud Storage, and
 - their application area
 - their reliability / risks / pitfalls
 - their cost
 - scalability and performance of architectures
 - recommendations for managers and architects
- Selection of components
 - MARS vs DRBD
- Architecture and pitfalls of Cluster Managers

Audience

This document is mainly written for system architects. Technical decision makers / managers with technical background, up to CTO level, should also benefit from **risk reduction** and **cost saving**, when making clever investment and consolidation decisions.

Researchers in the field of storage systems are also addressed in the section about **reliability** and the appendix, by providing mathematical models of reliability.

How to use this document

Managers should start with chapter Management Summary. Then read the short chapter Important Concepts. For details, just follow the internal links within this document. In any case, the last chapter Recommendations for Managers is highly recommended.

Manager Hint 0.1:

These boxes are something you definitely should read as a manager. It explains **important key items** in a nutshell.

All others should read chapter 1 and 2 sequentially, and proceed to the other chapters when interested.

When MARS is already in use (or planned to be used), reading all of the chapters may pay off for avoidance of pitfalls.

Example 0.1:

Examples are marked with boxes like this. They can be skipped if you don't have much time. Examples will however help for understanding of complex material.

Details 0.1:

Detail explanations are marked like this. They are recommended for system architects for more elaborate methodology, and for deeper understanding of fundamentals.

Hint for research 0.1:

This document is no scientific work in a strong sense. However, it is based on scientific background. In a few places, hints like this could be fruitful for spawning research activity.

Related documents

- mars-user-manual.pdf: for sysadmins who want to install and run MARS.
- football-user-manual.pdf: for sysadmins and userspace developers who want to use Football.
- \bullet mars-for-kernel-developers.pdf: some infos for kernel developers.

Table of Contents

Contents

Pr	eface		5
	Purp	e	5
	Scop		-
	Aud	<u>.ce</u>	6
		o use this document	6
			6
			6
	Tabi	of Contenes	(
	<u> </u>	Delta la conferencia de la conferencia	
I.		Redundancy for Managers and Consultants	_
	Plus	ackground for Responsibles / Architects / Project Members / Sysadmins / etc $$.0
1.	ivian	gement Summary 1	11
2	Imn	ant Concepts 1	13
	•	That is Architecture	
		That is Backup	
		Vhat is Replication	
		That is Location Transparency	
		That is HA = High Availability	
		That is Geo-Redundancy	
		That is Cloud Storage	
		$V_{ m hat} ext{ is SDS} = ext{Software Defined Storage} ext{$	
		$ au_{ m hat}$ is Scalability	
		That is an Object Store	
	2.11.	That is Sharding	32
2	ا میرا	setural Dringinles and Drongeties	33
3.		·	
		undamental Requirements for Geo-Redundancy	
		·	35
		uitability of Architectures for Cloud Storage	
		irchhoff's Law: Suitability of Storage Networks	
	3.5.		49
		5.1. Negative Example: object store implementations mis-used as backend for	
		, , , , , , , , , , , , , , , , , , , ,	5(
		· · · · · · · · · · · · · · · · · · ·	55
		5.3. Negative Example: Inappropriate Replication Layering	57
		VM replication and Dijkstra.	57
		Operational environment conditions for MARS	58
		Sysadmin Perspective	58
		User Perspective	58
		Management Perspective	56
		5.4. Potentially Negative Example: layering directory-alike structures on top	
			30
	3.6.		32
		· · · · · · · · · · · · · · · · · · ·	32
		· · · · · · · · · · · · · · · · · · ·	33
	3.7.		33
	0.1.		33
		7.2. Granularity of Cross-Datacenter and Geo-Redundant Handover / Failover	
		1.2. Grandantry of Cross-Paracenter and Coo-Indultually Hallovel / Pallovel (ノコ

Contents

4.		hitectures of Cloud Storage / Software Defined Storage 68	
	4.1.	Performance Arguments from Architecture	
		4.1.1. Performance Penalties by Choice of Replication Layer	;
		4.1.2. Performance Tradeoffs from Load Distribution 71	
	4.2.	Distributed vs Local: Scalability Arguments from Architecture)
		Definition of Sharding	;
		4.2.1. Variants of Sharding	
		4.2.2. FlexibleSharding	7
		4.2.3. Principle of Background Migration)
	4.3.	Reliability Arguments from Architecture	
		4.3.1. Storage Server Node Failures	
		4.3.1.1. Simple Intuitive Explanation in a Nutshell 81	-
		4.3.1.2. Detailed Explanation of BigCluster Reliability 82	
		4.3.2. Optimum Reliability from Architecture	
		4.3.3. Error Propagation to Client Mountpoints	
		4.3.4. Similarities and Differences to Copysets	
		Similarities	
		Differences	
		4.3.5. Explanations from DSM and WorkingSet Theory	
	4.4.	Scalability Arguments from Architecture	
		4.4.1. Example Failures of Scalability	
		Setup 1 (NFS)	
		Setup 2 (ocfs2)	
		Setup 3 (glusterfs as a substitute for NFS / ocfs2) 98	
		Setup 4 (glusterfs replication as a substitute for DRBD) 98	
		Setup5 (Sharding on top of DRBD)	
		4.4.2. Properties of Storage Scalability	
		4.4.2.1. Influence Factors at Scalability	
		4.4.3. Case Study: Example Scalability Scenario	
		4.4.3.1. Theoretical Solution: CentralStorage	
		4.4.3.2. Theoretical Solution: BigCluster	
		4.4.3.3. Current Solution: LocalSharding, sometimes RemoteSharding . 103	
	4 -	4.4.4. Scalability of Filesystem Layer vs Block Layer	
		Point-in-time Replication via ZFS Snapshots	
	4.0.	4.6.1. Internal Redundancy Degree	
		· · · · · · · · · · · · · · · · · · ·	
		4.6.2. Capacity Differences	
		4.6.4. Latencies and Throughput	
		4.6.5. Reliability Differences CentralStorage vs Sharding	
		4.6.6. Proprietary vs OpenSource	
	17	Cost Arguments	
	4.1.	4.7.1. Cost Arguments from Technology	
		4.7.1.1. Raw Storage Price Comparison	
		4.7.1.2. Waste-Corrected Storage Price Comparison	
		4.7.2. Cost Arguments from Architecture	
		1.1.2. Cool in Guinello Irom in convecture	
ш	M	ARS for Consultants and Architects	
•••		s Background for Interested Managers / Responsibles / Project Members / Sysadmins / etc 12	1
	Pius	s background for interested Managers / Responsibles / Project Members / Sysadmins / etc 12	_
5 .	Use	Cases for MARS 122	<u> </u>
	5.1.	Network Bottlenecks	}
		5.1.1. Behaviour of DRBD	
		5.1.2. Behaviour of MARS)
		Long Distances / High Latencies	
	5.3.	Explanation via CAP Theorem	
		5.3.1. CAP Differences between DRBD and MARS)

	5.4.	5.3.2. CAP Commonalities between DRBD and MARS	
6.			36
	6.1.	Avoiding Inappropriate Clustermanager Types for Medium and Long-Distance Replication	36
		6.1.1. General Cluster Models	
		6.1.2. Handover / Failover Reasons and Scenarios	
		6.1.3. Granularity and Layering Hierarchy for Long Distances	
		6.1.4. Discussion of Handover / Failover Methods	
		6.1.4.1. Failover Methods	
		STONITH-like Methods	
		$ITON = Ignore The Other Node \dots \dots$	
		6.1.4.2. Handover Methods	
		6.1.4.3. Hybrid Methods	
		6.1.5. Special Requirements for Long Distances	46
7.	Advi	ce for Managers and Architects 1	47
		Maturity Considerations for Managers	47
		7.1.1. Maturity of Architectures	
		7.1.2. Maturity of MARS	
	7.2.	Recommendations for Hard- and Software Project Setup	
		7.2.1. Hardware Projects and Virtualization	
		7.2.1.1. Physical Hardware vs Virtual Hardware	
		7.2.1.2. Storage Hardware	
		7.2.2. Software Project Recommendations	
		7.2.2.1. Usefulness Scope of Software	
	7 2	From OpenSource Consumers to Contributors to Leaders	
		Recommendations for Design and Operation of Storage Systems	
	1.4.	7.4.1. Recommendations for Managers	
		7.4.2. Recommendations for Architects	
Ш	. Ар	pendices 1	66
Α.	Mat	nematical Model of Architectural Reliability 1	67
	A.1.	Formula for DRBD / MARS	67
	A.2.	Formula for Unweighted BigCluster	67
	A.3.	Formula for SizeWeighted BigCluster	68
В.	Draf	t Definition of "*Scalabilty" 1	69
C.	GNU	Free Documentation License 1	71

Part I.

Geo-Redundancy for Managers and Consultants

Plus Background for Responsibles / Architects / Project Members / Sysadmins / etc

1. Management Summary

This guide is about **investments and long-term follow-up cost** in the range of **millions** of € or \$. It tries to guide you through the jungle of storage solutions and their features, by focussing at **fundamental principles** and high-level structures, called **architecture**.

For **HA enterprise-critical data** in the range of **petabytes**, different storage architectures are leading to very different properties in the **cost and risk dimensions**.

Manager Hint 1.1: Provably best HA / Cloud Storage architecture

By intuitive explanations as well as mathematical arguments, this guide shows that

- Permanent minimization of the distances between storage and the compute nodes will both increase reliability and reduce cost at the same time.
- When applicable for a certain use case, the best architectural model is shown to be **sharding** on top of **local storage**. It can easily save a cost factor of about 2, while increasing **architectural reliability** at the same time.
- When the so-called **FlexibleSharding** variant of the sharding model is possible, and when combined with a novel load balancing method called **Football**, it can deliver a very similar level of **flexibility** than network-centric BigCluster architectures are promising.
- By both intuitive and mathematical explanations, and contrary to some contemporary belief, you will learn *why(!)* BigCluster architectures are generally worse in practically any dimension, with only *few exceptions*. Hints are provided at certain use cases where BigCluster cannot be explicitly recommended, and other hints at some of the few exceptions.
- When built and dimensioned properly, **cross-datacenter replication** and/or **geo-redundancy** will *not* double TCO = Total Cost of Ownership, but can cost roughly about the same as local redundancy in the same datacenter. The key is a certain class of **wide-area distribution of resources** in place of local replication
- When cross-datacenter replication and/or geo-redundancy is required, the so-called **ability for butterfly** leads to further HA = High Availability improvements during ordinary operations.
- Object-based **Cloud Storage** can also be built on top of a sharding model, avoiding cost and reliability / risk pitfalls caused by BigCluster.
- Distributed Systems (aka loosely coupled systems) are much more complicated to program and operate than tightly coupled systems (aka SMP or NUMA). You will unnecessarily loose TCO = Total Cost of Ownership and TTM = Time To Market by unappropriate selection of coupling architectures for a certain use case class. This guide will explain.
- You will learn why OpenSource component-based storage systems are much cheaper than commercial storage appliances (up to factors), at least when you need a few petabytes of storage. Alone by relinquishing Vendor-Lock-In and going to RAID-based Linux storage, invest will typically decrease by factors between 3 and 10. By going to a LocalSharding or FlexibleSharding model, where possible, another decrease factor of about 2 is typically possible.

In addition, this guide explains the ideas behind the OpenSource components Football on top of

1. Management Summary

MARS. It can be used for cost-reduced load balancing of non-(geo) redundant setups, as well as for geo-replication + migration over short to very long distances. Load balancing and hardware lifecycle / data center defragmentation works via background data migration while your services keep running.

Important Concepts

Recommended reading for *everyone* is *each* of the definitions in *each* section, even if you think that you already know what each concept means.

In case you **notice a difference** between your former opinion about a concept and what you are reading here, then **don't skip the rest** of the corresponding section.



Skipping anything in this chapter exposes you to serious risks:

- Misunderstanding of following important parts. This may become expensive. This guide is about investments and follow-up cost in the range of millions of \mathfrak{C} .
- Second-order ignorance: you probably don't know what you don't know. This is not only risky in enterprise-critical areas. You may also put your carreer in risk.

2.1. What is Architecture

Architecture is important for achievement of **management goals** in companies when they want to control their own long-term IT stategy. Bad architectures can cause you miss your management goals, typically in long term, and/or can increase several **fundamental risks** for you and your company. Therefore, you need *good architecture*, and you need some sort of **quality assurance for architecture**.

There exist multiple definitions of architecture, and there are several related terms like "computer architecture" and "hardware architecture" and "software architecture" etc etc. Some versions are attributed to unrelated fields like "landscape architecture" and many others. We need to hit your real needs as best as possible.

We start with "architecture of anything¹". Important IT-related variants can be found in http://www.iso-architecture.org/42010/defining-architecture.html. We select a short comprehensive definition, focusing on three main bullet points:

- its **elements**: the constituents that make up the system;
- the relationships: both internal and external to the system; and
- the **principles** of its design and evolution.

The order of these bullet points is important: (1) Make clear (with as less ambiguity as possible) about which elements you want to talk. (2) Only after having a clear notion of your elements, you can start talking on relationships. (3) Once the relationships of your elements are clear, both internal and external ones, only then you can start talking on architectural principles.

Consequence: you should **define** the terms you are using for (1) elements, and (2) relationships, and (3) principles.

Software architecture refers to the **high level structures** of a software system and the **discipline** of creating such structures and systems.

Caution: when certain software architectures (even theoretically good ones) are too abstract such they are not fully understood by other people, and/or when they are missing important points for achieving your goals and/or for detection of hidden problems, and/or when introducing unnecessary overhead, they may work even counter-productive.

¹When narrowing down to Software Architecture, we *may* take a more specific version from https://en. wikipedia.org/wiki/Software_architecture, but this might foster more misunderstanding under less-trained staff:

2. Important Concepts

Avoid talking about unclear ideas. Invest some effort into making things clear. Otherwise, the quality of your architecture may lead to confusion or other bad effects, up to millions of $\mathfrak C$ or \$.

It is practically impossible to denote and to define *all existing* elements / relationships / principles. Tell only the **relevant** ones. Conversely, do **not forget** important ones, at least for your IT environment and for your *company culture*. **Omissions are** potentially **dangerous**!

Important: soundness and freeness of contradictions are similarly crucial than in "wrong mathematical theories". But this isn't enough. Otherwise this section would be unnecessary.

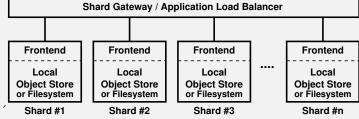
Details 2.1: Example: Distributed System

Typical pictures of Distributed Systems are depicted in the following way:

- 1. Elements are **boxes**, typically depicting *server classes* or a *class of servers* (as deployed into a datacenter), sometimes also *singletons* (each by each), augmented with their (class) names.
- 2. Relationships are lines, typically depicting (bundles of) **network cables**, or other (multiplexed) *communication channels*. When necessary, they may also get (class) names, but typically such detail is not always needed for understanding.
- 3. Principles are communicated as subsequent **explanation text**, typically in English. Do not skip important explanations!

Here is a simple example graphics as used in section Definition of Sharding, depicting the architectural bullet points (1) and (2), while the explanation text (3) can be found in the referenced section:

Internet



In this example architecture of a certain class of Distributed System, the environment of the system is depicted as "Internet" without a box. The system elements consist of boxes, denoted by their inside text, and potentially also named by footers. The relationships are simple lines, denoting the regular mass communication. Less relevant details like ssh access for sysadmins is omitted. The dashed separators are used for optional internal grouping. When important for a certain use case, some numbers depicting quantities (see https://de.wikipedia.org/wiki/Mengenger%C3%BCst) need to be added (which is unfortunately not possible in this paper because we don't talk about concrete instances here). The only abstract number here is n, while others in units like Petabytes or GiB/s or similar should be added for quality assurance.

Intuitively, the reader can imagine that this communication structure features the main property of Sharding as explained in section Definition of Sharding: there is no communication / cross traffic between different shards. There is no SPOC = Single Point Of Contention. The shards cannot influence each other. Thus the risk of catastrophic incidents is reduced.



Unnecessary structural complexity would be an indicator for low quality.

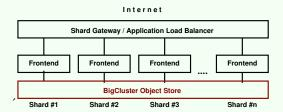
Do not miss the chance for **comparing** multiple **architectural alternatives** for **quality**!

Pitfall: only compare *pictures* of architectures when they are *really comparable*. The boxes need to refer to *comparable items*. You cannot check this in 10 seconds! You will need to invest more time and/or *more* capable people.

Important for creators of diagrams: do not unnecessarily mix boxes or lines depicted in the same graphics style, when they are not easily comparable to each other. For example, do not mix up less distinguishable items from different architecture topics like Distributed Systems (involving relationships at network level) with ones from OO = Object Orientation (involving completely uncomparable relationships like inheritance lines). Another example: mixup of hardware boxes with software boxes (except when you can clearly express the types of boxes as well as the types of relationships – but beware of the complexity of suchalike diagrams). Suchalike mix-ups are indicators for low quality, and can easily provoke various misunderstandings.

Example 2.1: Hypothetical Example of a Misunderstanding

Here is a hypothetical example of a misunderstandable variant of the first graphics. For illustration, the bad parts are coloured in dark red:



What is bad here?

This is not only violating the Definition of Sharding because the bottom box is a SPOC = Single Point of Contention, since multiple shards *must not share* an unnecessary common SPOC [notice that the Internet can also have SPOCs but this is outside your system, and we cannot influence much of it].

Another problem is that the *whole picture* wants to explain a *Distributed System*. However, the dark red box contains **another** very complex **Distributed System** which is much more **structurally complicated** than the original sharding model, but the reader cannot see this. There is a **confusion of the abstraction level**.

When characterizations like "BigCluster" are omitted, readers can easily become **misguided** by believing that the Object Store would be a "simple" or "more easy box".

Throughout this document, the term "architecture" is strictly separated from "implementation". Any of "architecture" or "implementation" can relate to Distributed Systems and/or to both hard- and software, and may need inclusion of further infrastructure like networking.

A certain architecture may have *multiple* implementations. Good architectures are allowing this. **Ability for multiple implementations** may be a *competitive advantage*.

^aNotice: some sort of "Shard Gateway" is unavoidable *in general*, because it actually belongs to the networking infrastructure, which is always needed in order to communicate with the "Internet". However, a good *implementation* of a Sharding Architecture needs to *invest* some **brain power** how to make this actual SPOC as good as possible for the actual use case.

2. Important Concepts

Omission of important implementation considerations, or single-binding to a certain *fixed* environment, or even confusion of "architecture" with "implementation" (aka classes vs instances / confusion with singletons) is an indicator for low quality.



An implementation is based on a set of technologies²

Unfortunately, certain technologies are not suitable for certain architectures. There may be **restrictions**.

Because of **hidden restrictions** which may show up later, you should not start with implementations or technologies. Always start top-down with architectural considerations, while trying to identify potential restrictions as early as possible.

Manager Hint 2.1:

The biggest **potential for good solutions** is at architectural level. Exchanging a single component or a technology is typically much easier than changing a whole architecture, once it has been implemented. Often, changing an architecture is close to impossible.

Important for **quality and usability** of **software developments**: a certain implementation of software, even when intended as *part* of a certain architecture, should be able for **multiple instances**. Good implementations are *constructed* for this. **Ability for multiple instances** may be a *competitive advantage* for development teams, provided they are professional enough for doing this *really* and in proved good quality.

Do not plan software developments as *singletons*. Even worse: do not plan suchalike at architecture level. This would be an indicator for *worse quality* of a certain architecture.

Long-term success killers: never start an architecture with a particular implementation and/or with a particular technology in mind. Even worse, never start with a particular product from a particular vendor (danger of so-called Vendor-Lock-In). Insufficient reasoning about fundamental architecture and fundamental laws (e.g. section Optimum Reliability from Architecture), and/or not seriously considering alternative architectures, is a major source of costly ill-designs. Some failure examples may be found in section Example Failures of Scalability.

Needed skills: confusion of "architecture" with "implementation" and/or "technology" is another major source of ill-designs, which then often cause major product flaws and/or operational problems. Be sure to *really* understand the differences.

Recommended best practice is to (1) look at the **problem space**, then (2) consider a *set* of **architectural solution classes**, and (3) look at each of the **mappings** between problem space and solution space. The *complexity* of such a mapping is a first hint.

 $^{^2}$ Architectures are serving as aids for **classification of solutions**. An implementation is a solution which has materialized (in contrast to solutions which exist only on paper). Complex solutions / implementations are typically matching only one architecture. Thus the relationship between architectures and solutions / implementations is typically 1:n, while the relationship between solutions / implementations and technologies is n:m in general. In case of a very simple solution, it may exceptionally match multiple architectures, but this is not typical for classification schemes.

Details 2.2:

In somewhat more detail: start with **architectural requirements** for a particular **application area** (typically covering *multiple* use cases), then look at **multiple solution architectures**, and finally go down to a **set** of potential implementations, but only *after* the former has been understood. Selection of components and technologies should be the *last* step during the first iteration of this method. Then do a **quality check** at *concept* level. Often, such a review will disguise some problems / limitations etc, which should be treated by further iterations, restarting top-down again.

During this iterative concept work, you should **validate** your solution(s) several times, e.g. for **compatibility** (no conflicts caused by restrictions, etc).

Starting at the bottom with a particular single solution in mind, and/or presuming a certain technology, is almost a *guarantee* for a non-optimum solution, or even a failed project, or even a disaster at company level when **enterprise-critical mass data** is involved. Always consider a *set of* candidate architectures, and for each of them, a *set of* solutions / technologies.

Such a comparison needs to be **fair**, and **no biases**. For new developments, this can easily result in killers. Notice that typical *software projects* have a failure rate about 70%, as can be read in text books from software engineering.

Do not believe that other areas like Distributed Systems are generally much better. There exists a *plethora* of more or less *failed* academic projects from the *viewpoint* of industry, depending on important concepts and **fundamental laws** like **Consistency Models**.

A classical killer, but widely *unknown*, is the failed MIT project which tried to re-implement the semaphore at Distributed System level. Do *not* believe that other distributed re-implementations of other models working well on SMP or NUMA boxes (e.g. filesystems or object stores) have a much better chance. Not not ignore the **plethora of** (more or less) **failed projects**, whether academic or industrial. Distributed Systems can easily turn into **unexpected snake pits**. Otherwise the professors for Distributed Systems would be overpaid or useless!

Another killer when *updating* or *re-factoring* an **enterprise-critical productive system**: Never try this via too big and too less architectural changes. Always do this **incrementally** and via relatively **small architectural changes**, whose impact is *revertable* (analogously to Change Management best practices, e.g. similar to ITIL). It would be foolish to apply ITIL-like practices only to the *rollout phase* after the final implementation of a certain architecture had been completed. Some parts of ITIL & co are very helpful for analogous transfer to *incremental* architecture work.

Do not think in waterfall models. Always work **iteratively** and **evolutionary** by re-considering architecture whenever you find problems / contradictions induced by restrictions, similar to the **spiral model**^a.

Be extremely cautious when transferring software development methods to storage architectures, where operations involves masses of hardware. You need to find a balance between extreme waterfall-like and agile b methods.

^aSee https://en.wikipedia.org/wiki/Spiral_model.

^bPurely agile methods are less suited for quality ensurance of storage architectures, because they are tempting people to start with simple approaches before the problem domain has been fully

understood, increasing the risk of architectural ill-designs. Starting an implementation too early on basis of an ill-design can easily lead into a dead end. Agile methods are typically encouraging early deliverables, which can be counter-productive. Example: it is clearly a bad idea to plan for an early deliverable for some petabytes of storage. Thus architects and managers are tempted to start small, e.g. a BigCluster architecture with only 3 storage servers. This type of "early deliverable" cannot detect any scalability problems early enough, see section Example Failures of Scalability. So you are in a dilemma, whether you like it or not. Although you probably dislike it, the planning phase of big storage systems is unfortunately more like a waterfall process, by its very nature. Thus workarounds for the shortcomings of a pure waterfall model are needed. German readers may also check the V-model XT, as described in https://de.wikipedia.org/wiki/ V-Modell_(Entwicklungsstandard). Unfortunately, the newer XT variant of the V-model is missing in the corresponding English Wikipedia article (retrieved autumn 2019), misleading readers with unfortunate opinions like the V-model being too similar to a waterfall model. Notice that the newer XT variant of the V-model, as well as some other variants (e.g. lecture notes from Professor Jochen Ludewig / University of Stuttgart), have adopted many ideas from the agile community, such as rework in loops and cycles, and thus should not be classifed as "linear waterfall" models. In particular, early quality ensurance of concepts and architectures and rework of architecture as early as possible is something you definitely should borrow from the V-model and its modern variants, even if you dislike V-models otherwise.

Serious bugs in an architectural ill-design (examples see section Example Failures of Scalability) are typically very hard by causing serious limitation and/or impact, and cannot be fixed by the best implementation, or by the best technology of the world. Be sure to understand the fundamental difference between architecture and its (multiple / alternative) implementations, as well as multiple technologies, and their respective restrictions, as well as their reach.

Manager Hint 2.2: Howto QA = Quality Assurance of Architecture Work

It is a bad idea to delegate quality checks onto big teams and/or to treat (unofficially) some people as responsible for quality, but in reality some of them having insufficient skills and/or insufficient experiences on certain classes / parts of architectural work (e.g. mixup of management experiences with technical or architectural experiences).



In place of meetings with more than 3 participants, the following is recommended:

- 1. Identify the *right* people with the best possible skills and experiences, not only in the important tasks, but more importantly at *architectural work* in the application area. When necessary, include external *technical* and *architectural* consultants.
- 2. Instead of few "quality assurance session(s)" in a format where true discussion and **deep dive** into risks etc is unlikely (e.g. for carreer or opportunity or *perceptional* or *political(!)* reasons) or hard (e.g. due to incompatible skill levels), notice that **QA discussion formats**^a are **even harder than development**. Thus discussions make *only* sense when *at least*
 - a) private **preferences** or so-called **hidden agendas** have been counter-acted in advance at HR level, and
 - b) multiple *direct* **personal discussions** between the *right* persons in a **friendly culture** but on **risks** / **reliability** / **scalability** / **architectural flaws** / **cost** / etc are possible from at least *company-level scope*, and
 - c) there are *enough* but not *too much* and not *too big* (= well balanced) **understandable documents** on sufficient *architectural alternatives*, which had been **reviewed** like recommended in *Software Engineering*.

A (single) slide, reducing a complex matter down to 1 page (or too less pages) with *unclear* or *non-checkable* terms and claims \Longrightarrow then you have a **serious risk** you typically know as a manager.

- d) for enterprise-critical work: QA of the QA, e.g. involving *external* experts in architecture and important relatives like Software Engineering.
- 3. **Selection** among *multiple* architectural and/or implementation alternatives should be (1) checked for sufficient QA and (2) **risk approved**, then (3) **decided**, and (4) **backed** by (upper) management.

A leadership style like "the *team* is posponsible for the (single / best / etc) solution" is a **risk** (or almost a *guarantee*) for **non-optimum** or even bad **long-term decisions** (recall that architectures have typically a lifetime of *decades* and are often cumbersome to fix).

Shit is excellent, because *millions* of flies cannot be wrong.

2.2. What is Backup

A Backup is a **copy of your data** at a **different location**. Typically, the copy is *intended* for later *copyback*. There are two distinct operations associated with backup:

- Creation of backup. This creates a copy, or a new version of a copy. It involves some network traffic over various distances, e.g in simplest case over a USB cable, or from the application datacenter to a backup datacenter. Typically, this is done at regular time intervals, e.g. daily.
- 2. Restore from backup. This does the *opposite* of backup creation. It also involves network traffic, but typically in reverse direction. The roles of application datacenter and backup datacenter do not change. Restore is typically triggered manually, and typically only after some incident which led to (supposed) data loss.

In practice (with few exceptions³), it is often a bad idea to restore a backup although there is no real data loss. This would likely overwrite your newest application data with an elder version, likely leading to data loss. Therefore, classical restore is a **potentially dangerous** operation!

Manager Hint 2.3: Summary: structural properties of backup

Backup is $\mathbf{asymmetrical}$. It involves two non-exchangable roles / locations, application location vs backup location.



Confusion of these roles, or triggering an unnecessary restore is a **risk** for **data** integrity.



Conversely, having no reasonable backup at all is an even higher risk. Backup is a

Notice: in *strict* storage semantics, the deletion of data is a *valid* operation, which should not be violated except when you are sure that it will not cause any harm. Example: in Shared Hosting Linux, some customers are creating such masses *regularly* via their own cron jobs. Their *unnecessary restore* may become rather expensive over time.

^aDiscussions in *big groups* about *truth of claims* or even about *facts* are similar to *public* discussions about the truth of Einstein's law. There is a German saying:

³Theoretically, a restore operation could be designed more or less *idempotent*. So only some *missing* data would be restored, all else would typically remain unchanged. However, this *may* violate the semantics of several applications, e.g. violate the referential integrity of certain databases, and/or may leave back some "unknown" and/or "outdated" data, potentially even in huge masses. Example: in Shared Hosting Linux, some old PHP session cookies residing in home directories might be restored, potentially even violating some security rules. When run regularly via cron jobs, the storage space may be flooded in the long term with more or less "useless" data and/or inodes, e.g. exceeding the *user quota*.

best practice.

2.3. What is Replication

Intuitively, data backup and data replication are two different solution classes, addressing different problems.

However, there exist descriptions where both solution classes are overlapping, as well as their corresponding problem classes. For example, backup as explained in https://en.wikipedia.org/wiki/Backup could be seen as also encompassing some types of storage replications explained in https://en.wikipedia.org/wiki/Replication_(computing).

For this guide, we want a clearer discrimination, for better orientation in the solution jungle. As a rough comparison of *typical* implementations, see the following *typical* differences:

	Backup	Replication
Timely pattern	intervals	continuously
Fast handover (planned)	no, or cumbersome	yes
Fast failover (unplanned)	no, or cumbersome	yes
Protect for physical failures	yes	yes
Protect for logical data corruption	yes	typically no
Disaster Recovery Time (MTTR)	typically very slow	fast

There are some solutions implementing a *mixture*, by different combinations of some of these typical properties. Here we focus on fundamental principles.

Although **replication** as defined here **has much better properties** from a risk viewpoint on enterprise-critical data, there remains a gap in favour of backup: backup is typically implemented as a *logical copy*, which lowers risks from certain types of **data corruption**, such as filesystem corruption, for which only risky repair workarounds like **fsck** are the last resort when you don't have a backup in addition⁴ to replication.

Details 2.3: Typical Advantages

Typically, backup improves the recoverability, while replication improves the reliability.

Because of these typical differences, enterprise-critical data typically deserves *both* solution classes at the same time.

Manager Hint 2.4: Important requirements for replication

A good replication solution is **symmetrical**. There a two (or more) copies at different locations. They are either active at the same time (which works reliably only rack-to-rack over crossover cables, see section Explanation via CAP Theorem), and/or they need to **switch their roles quickly**. Switching should have two different triggers: **planned handover**, vs **unplanned failover** in case of an incident.

Symmetry is an important precondition for **fast reaction** onto incidents. For **enterprise-critical data**, this is important for drastically **lowering** the expectance

⁴An integrated solution for continuous replication via logical copies would be difficult. There is a *concept mismatch* between logical copies and strict consistency requirements posed by fast handover, while at the same time compensation of logical data corruption would require the *opposite* of strict consistency. Notice that logical copies are residing at higher layers, e.g. filesystems or database records, while pure replication is easier done at block layer. See also sections Performance Arguments from Architecture and Layering Rules and their Importance. Notice that snapshots at block layer cannot *reliably* protect against long-lasting silent corruptions. Even higher-layer ZFS snapshots treated in section Point-in-time Replication via ZFS Snapshots cannot provide the same protection level as a classical per-inode multi-generation backup onto a different filesystem type, thus lowering systematical risks from software bugs in filesystem code. In general, there always remains a residual risk of data loss. The classical solution is simple: just have two or more different counter-measures in parallel, and spread them over distinct datacenters.

value of losses by incidents.

Confusion of solution classes replication vs backup and/or their corresponding problem classes / properties can be harmful to enterprises and to carreers of responsible persons.

Hint: the *granularity* of replication handover / failover is important for maximum flexibility. See section Flexibility of Handover / Failover Granularities.

2.4. What is Location Transparency

Replication as defined in the previous section works only reasonable fast enough when Location Transparency is implemented reasonably well, see also section Where to implement Location Transparency. Here is a brief explanation what it is.

Location Transparency is an extremely important and well-known **fundamental principle** in Distributed Systems, and has attracted research for decades.

Simply stated, it means that the location of an object or of a service is never (part of) a primary key, but any access is via a *logical name* not depending on the location. Thus the location may (relatively easily) change at runtime.

There are numerous examples where this fundamental principle is obeyed. Unfortunately, there are also many examples where it is violated.

Example 2.2: Phone numbers

Phone numbers are not location transparent in general. For stationary phones, they contain a location-dependent prefix. In general, it is not possible to move to a different city while keeping the old stationary phone number. In case of mobile phones / cellphones, numbers are "more location transparent", but even there they are not fully location transparent: for international calls, they contain prefixes referring to the country, e.g +1 for US or +49 for Germany. In practice, it is not easily possible to permanently move from Germany to US, without giving up the old number after a while. In addition, often the service provider and/or the network technology (D-net vs E-net etc) may be also encoded in cellphone numbers, e.g. somewhere as an infix. Changing the provider may have some restrictions. However, for most practical purposes, such as Europeans spending their holidays in US, mobile phone numbers are sufficiently location transparent.

In practice, location transparency is not just a boolean property. As explained by the cellphone example, it may have various **degrees**. In addition, it can refer to different subsystems at different architectural layers. Some layers / some components may be (more or less) location transparent, but others not at all. Thus it is important to mention the **layer or the component** when talking about location transparency.

Interestingly, the Wikipedia article https://en.wikipedia.org/wiki/Location_transparency is an incomplete stub when this section was written (Autumn 2019). It seems that people are actually paying less attention to it.

Manager Hint 2.5:

Major violations of location transparency are almost always carrying some **technical debt**, likely causing future problems and impediments.

Therefore, establishment of reasonable location transparency needs to be seen as best practice.

2. Important Concepts

It may happen that somebody thinks there would not be enough time and/or resources for implemention of certain kinds of location transparency. Although in many cases this is not really true, there might be some corner cases where it sometimes is true, or close to true.

Manager Hint 2.6:

Investments into location transparency are often *longterm* investments. Not doing it will likely decrease your business opportunities and increase your risks in the long term.

Location transparency is simply a certain type of **redirection mechanism**, which *automatically* follows the current location of a service and/or its storage. It makes you *independent* from various placement strategies.

Once you have established location transparency, a multitude of placement strategies for your services and/or your storage locations is possible. This opens up more opportunities for higher efficiency.

If anyone is arguing that location transparancy were *not needed* as a major feature, you should check whether such a person is really an expert. There needs to be a clear and valid justification for such an opinion.

Hints for implementation of location transparency are in section Where to implement Location Transparency.

2.5. What is HA = High Availability

HA is defined by a single number, denoting the *minimum percentage of uptime* of a certain system from a user's perspective. Some examples:

- 99% availability: a total downtime of more than 87.6 hours per year is not acceptable.
- 99.9% availability: a total downtime of more than 8.76 hours per year is not acceptable.
- 99.99% availability: a total downtime of more than 52.56 minutes per year is not acceptable.

Do not confuse uptime / downtime with service times or similar. For example, internet services typically can require some seconds until web pages are appearing on a smartphone. Thus it does not make sense to define a "downtime" or an "availability" or even a "reaction time" in units of milliseconds.

Requirements vs Solutions HA is a requirement. Requirements are characterizations of the **problem space**. In software engineering, requirements are *strictly separated* from any measures, how a requirement can be met (solution space). In general, there may be *several* solutions for achieving a certain HA percentage.

Manager Hint 2.7:

Some of the potential solutions for the same HA percentage may be much more **expensive** than others, sometimes by *factors*. We will see some examples later.

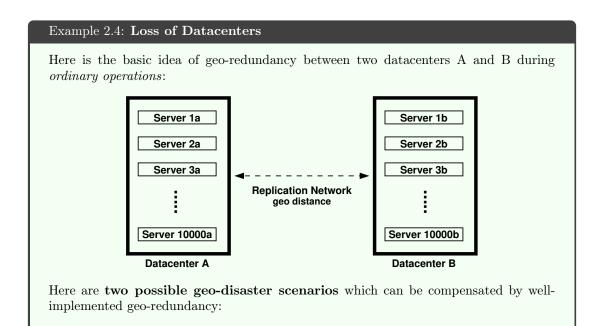
Example 2.3: Expensive Over-Engineering Pitfalls

Some people are arguing incorrectly, by claiming that any HA solution would need to be built by hardware redundancy. Some people even believe that redundancy would be needed at each and every single hardware component, otherwise it would not be HA. This confuses requirements with solutions. It is wrong in general, because even a certain degree of hardware redundancy cannot guarantee a certain overall hard+software HA percentage in general, for example when certain components such as failover software are not reliable enough. See section Detailed Explanation of BigCluster Reliability for another counter-example, where addition of more hardware redundancy > k does not help. Of course, higher degrees of HA are typically(!) built using certain types and degrees of hardware redundancy, including variants like geo-redundancy. In general, however, there might be other means for achieving HA, like extremely quick automatic repair methods, self-healing systems, etc.

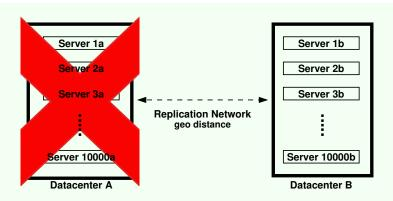
2.6. What is Geo-Redundancy

From the technical viewpoint of HA, geo-redundancy belongs to the *solution space*. From the viewpoint of **government authorities**, and/or from **owners** of a company / rating agencies determining the **business risk** and the **stock exchange value** of a company, it is also a requirement.

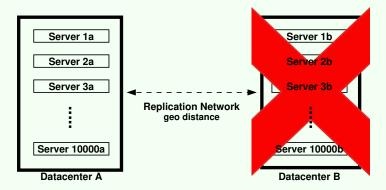
Geo-redundancy means that the **risk** of certain types of geo-localized **physical impacts**, such as earthquakes, floods, terrorist attacks, cascading mass power blackouts, etc, must be **compensated** by being able to run at least the **core business** from another geo-location within some reasonable timeframe.



^aThis is no joke. For example, certain spacecrafts need to run for years or even for decades, without any maintenance. Thus it helps enormously when some of their components are self-healing, for example certain surfaces or shields after a hit by micro meteorites.



OR not predictable



On top of these example geo-disasters, which may last several days / weeks / months / or **forever**, ordinary indicents may additionally occur at the surviving datacenter. Real geo disasters have happened several times in history. For example, the 2021 flood in the German Ahrtal (Ahr valley) has destroyed several local datacenters, even governmental ones e.g. from local tax authorities. Some of these datacenters have been **physically lost forever**.

Scientists are predicting that the climate change will **increase the risk** of big floods. The so-called *jet streams* are weakening, such that low-pressure zones are typically moving only slowly, or even can stay resident at the same geo-position for *weeks*. This has happened in the Ahrtal. If a similar weather scenario would have rained down its *hundreds* of liters per square meter south of Stuttgart, around the Neckar valley, just a few hundred kilometers away from the Ahr valley disaster, relevant parts of the German industry could have been lost, including relevant parts of international companies like Daimler-Chrysler.

This risk increase is not limited to Europe, but a **global risk**. Around 2021, many US citicens have noticed that they are also affected from increased weather risks. President Biden reacts differently from president Trump. Large parts of the industry, as well as stock exchange markets are also adapting strategies.

Other geo-disasters like devastating high-magnitude earth quakes can for example happen in the Rhine valley, which is known for a history of suchalike events around once per century. The last one in Basel is now ~100 years ago. The next bigger one looks overdue in statistical average (depending on expected magnitude), and may potentially happen anywhere in the long rift valley, even near Cologne, or in the Netherlands.

There is no doubt that Japan and many other areas in the Pacific are active earth quake zones. Even the US has geo disaster zones (e.g. around Yellowstone).

Implementation of real^a geo-redundancy has **pitfalls** and needs high-grade methods and skills.

This guide hints you on technical **prevention strategies** against (partly or full) datacenter losses, provided you are investing the time to read it *carefully*.

^aSome advocates are trying to sell their so-called "geo-redundant" solutions or strategies although they cannot actually cope with true geo disasters.

There are some ongoing political discussions about detail requirements for geo-redundancy. The minimum distance requirement between suitable geo-locations is seen differently by different interest groups, and even differently in different countries. Some backgrounds:

- The **enormous cost** for setup of a new datacenter.
- Several commercial geo-redundancy solution components are more expensive with increasing geo-distance, sometimes by factors, or even unapplicable at all for longer distances (e.g. bad historical experiences with > 50 km), while another OpenSource component like MARS does not functionally depend on arbitrary geo distances by construction.

While some NGOs = Non-Governmental Organizations are fighting for a minimum distance of only 5 km, the German government authority BSI recommends a minimum distance of 200 km between datacenters for critical infrastructures. See https://www.bsi.bund.de/SharedDocs/Downloads/DE/BSI/Sicherheitsberatung/Standort-Kriterien_HV-RZ/Standort-Kriterien_HV-RZ.pdf?__blob=publicationFile&v=5. Although this is only a "recommendation" officially, certain sectors like banking are actually forced to treat this more or less like a requirement.

For an observer, it could be interesting how *international requirements* will evolve, and how rating agencies will change their rules during the course of the next decades.

Manager Hint 2.8: Opportunities

Notice that not only the same family of requirements can be solved *very* differently, but also some *combinations of different requirements*. This guide explains ways for both **cost reduction** and **risk reduction** at the same time, by *combining* HA requirements with geo-redundancy requirements in a clever way, such that the combined solution will meet both at the same time.

Example: a resulting combined solution is called **Football on top of MARS**. It provides additional operational value, such as load balancing via the **ability for butterfly**, see section Flexibility of Handover / Failover Granularities.

2.7. What is Cloud Storage

According to a popular definition from https://en.wikipedia.org/wiki/Cloud_storage (retrieved June 2018), cloud storage is

- (1) Made up of many distributed resources, but still act as one.
- (2) Highly fault tolerant through redundancy and distribution of data.
- (3) Highly durable through the creation of versioned copies.
- (4) Typically eventually consistent with regard to data replicas.

A detailed analysis of consequences from this definition are in sections Suitability of Architectures for Cloud Storage and Architectural Properties of Cloud Storage.

2.8. What is SDS = Software Defined Storage

As explained in https://en.wikipedia.org/wiki/Software-defined_storage, SDS is a marketing term, subsuming a wide variety of offerings from several *vendors*.

In essence, it can be *almost anything* from the storage area, where hardware can be treated independently from software, or at least some software configuration is available.

Example 2.5:

Even a "simple" HDD = Hard Disk Drive device has not only some **network interface** (typically SATA or SAS in place of Ethernet), but also contains some software called firmware, which *could* (at least potentially) be exchanged independently. Believe it or not: even such a "simple hardware" device is providing **storage virtualization**, although a rather primitive one. For example, it maps logical sector numbers (LBNs) to physical coordinates like CHS = Cylinder / Head / Sector, or similar. Newer 4k sector disks can emulate old 512 byte sector formats, etc. Thus such devices would match the fuzzy Wikipedia description of SDS.

In practice, the term SDS is a **tautology** because it can mean almost anything from the storage area, thus the term is not really useful.

In order to talk about SDS in technical terms of architecture, here is an *attempt* to somehow narrow it down, and to somehow relate it to Cloud Storage:

SDS (in the sense of this guide) is a Cloud Storage system.

Treating SDS as equivalent to Cloud Storage makes it more useful, but neglects the opportunity for defining something useful inbetween of Cloud Storage and "anything".

Notice that a Wikipedia search "storage as a service" (which could be abbreviated StaaS) is delivering a redirection to "Cloud Storage". Another missed opportunity for getting some useful structure into the **wild-growing jungle**, and for clearly explaining differences, and for a fruitful discussion of pro and cons.

Details 2.4: Remark

This is an indicator that the storage area is not really mature. There are more short-sighted hypes than fundamental concepts. This architecture guide is an attempt to guide you through the hype jungle in a structured way.

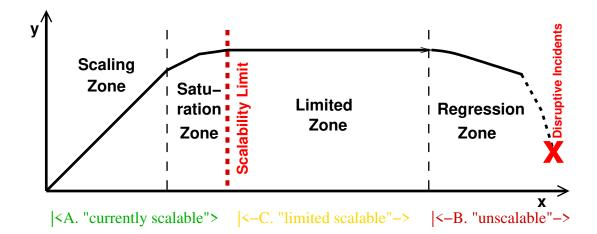
 a German saying, semantically translated to English: "You cannot see the forest because there are too many trees in front of it."

Manager Hint 2.9: Indirect cost of hypes

Beware of hyped buzzwords like "storage as a service". It narrows your attention to network-centric architectures, and distracts your attention from major cost saving opportunities like LocalSharding (see section Variants of Sharding).

2.9. What is Scalability

If you know the zones from the following picture, and if you know what the red X means, you may skip this section:



The term "scalability" can be *dangerous* for your business. Why?

Many technical people know that *tightly coupled* computers like SMP = Symmetric Multi Processing systems or NUMA = Non-Uniform Memory Access systems have some **scalability limit**, also called *bottleneck* (or *RAM bottleneck* or *von-Neumann bottleneck* or similar).

Unfortunately, this can induce a **common mis-belief**: just design a *loosely coupled* cluster or grid, and then any scalability limit would be gone; such a system would have "no scalability limits". Such a belief is **fundamentally broken** and may induce *massive* problems and/or cost.

The fundamental terms "tightly coupled" and "loosely coupled" are **important** to know, also for *responsibles* like managers. They can be found in https://en.wikipedia.org/wiki/Multiprocessing#Processor_coupling. In 2021, this article mentions an interesting experience, with some emphasis added by me:

Tightly coupled systems **perform better** and are physically smaller than loosely coupled systems, but have *historically(!)* required greater initial investments and may depreciate rapidly [...]

Nowadays, the *historic part* of this experience does not apply anymore. Today's standard servers are *tightly coupled* within their enclosure, for ordinary prices. Servers with more than 100 standard SMP CPUs are not extremely expensive, anymore, while even small loosely coupled **clusters** are typically **much more expensive**. In a datacenter, rackspace and network cost are not neglectible, as well as further contributors to TCO = Total Cost of Ownership.

Details 2.5: Horizontal vs Vertical Scaling, alias scale-out vs scale-up

Some presentations are arguing with questionable claims about "horizontal scalability" \cong "scale-out" vs "vertical scalability" \cong "scale-up". These compound notions belong to a taxonomy. Their origin is from scaling methods, which is not the same as "scalability" (notice the grammatical suffixes -ing vs -ability). A rough explanation can be found in https://en.wikipedia.org/wiki/Scalability#Horizontal_(scale_out)_and_vertical_scaling_(scale_up) (retrieved in Feb 2022). Essentially, these notions refer to "loosely coupled" vs "tightly coupled", and thus they belong to the solution space, not to requirements.

As explained in paragraph Requirements vs Solutions and several sections like Fundamental Requirements for Geo-Redundancy, mix-up of requirements with solutions can have adverse effects.

In practice, scale-up by addition of "more disks" or "more RAM" or "more CPUs" depends on already deployed hardware. HDD or SSD addition is possible during operations, provided you have bought some enclosures with hot-swappable free slots. RAM or CPU power requires more preparations. While Intel- oder AMD-based standard servers

2. Important Concepts

are inducing an effort similar to a repair, there exists specialized hardware like IBM mainframes which are constructed for scale-up during 24/7/365 operations.

Do not mix up different hardware classes like mainframes vs contemporary servers. Following are more adverse effects, by incorrect usage of the term "scalability":

Some people believe that the term "scalability" would be *defined as* "there are no limits". Such a belief is not only fundamentally wrong, it is **dangerous**.

Manager Hint 2.10: Failures and Indirect Cost by ill-usage of "scalability"

Scalability isn't for free. Mixup of terms and their meaning can easily endanger your company. We will see an example later. So: what does "scalability" or their fuzzy marketing descendants like "planet scalability" really mean?

or Even when narrowed down to *computer science*, there is no generally accepted unique definition. Even in certain sub-areas like *storage systems* or certain *application classes*, the term "scalability" can easily **mislead** you in your role as a *responsible manager*.

For some people like sales persons or so-called "evangelists" or advocates / influencers, this creates an *opportunity* for their *marketing* (cf footnote 28 on page 96). Internal projects can be argued "more convincing" or "more promising". External products or solutions can be sold more easily. This may tear out money from your pocket. It may imply further bad effects, e.g. by creation of impressions (or un-proved or un-provable claims) about

- arbitrary(!) scalability of certain architectures / solution classes / products / etc, and/or
- marketing buzzwords, e.g. like "planet scale" (e.g. avoiding the -ing or -ability so you cannot check or disprove it), and/or
- several further **mis-guidings**, some of them looking like *deliberately not corrected* even when counter-arguments had been published (see examples in section Scalability Arguments from Architecture).

According to many physical laws like **limited speed of light** or **limited density of matter**, "infinite resources" do not exist. Thus:

"Infinite" or "Arbitrary" Scalability does not exist.

A draft of an attempt for a hopefully better defintion of "*scalable" can be found in appendix B on page 169.

According to Einstein and many other fundamental laws, *every* system on this globe has *always* some scalability limit, somewhere. Even the internet has some limit. Scalability is *always* a **non-linear** behaviour. In general, it cannot be computed or fully predicted due to *unknown influence factors*. As a manager, you are trained to deal with "unknowns". As an architect, you need to deal with this also.

In order to find a practical limit, you must reach it.

Consequence: there exists no general "unlimited scalability", only some "currently scalable"

systems which have not yet⁵ reached their scalability limit.

Details 2.6: Example: Fork Bombs and OOM Killer

When "unlimited scalability" would be possible, then it *must* be possible to literally "run a fork bomb^a" on your system, whether it runs at a NUMA box providing "vertical scalability", or on a BigCluster providing "horizontal scalability", or any combination, or whatever else.

Infiniteness or "unlimited" is a *very bold claim*. Do not promise suchalike. Otherwise, you may need to explain why something does not work as expected, e.g.

- when your **Linux kernel** reacts with customer-visible major slowdown, or with OOM Killer = Out Of Memory Killer), and/or
- when your **BigCluster** is very quickly running out of capacity, and/or
- \bullet when your $\mathbf{network}$ is running out of capacity, and/or
- when your **budget** is running out of capacity, and/or
- \bullet when your customers can \mathbf{sue} you for unmet contracts, and/or
- other relevant topics.

Consequence: you might be forced to admit that "arbitrary scalability" or "planet scalability" (or whatever you name it) cannot exist.

Another type of boldness: do not argue at architectural layer that one of the above examples (e.g. an OOM killer) would "show" that "horizontal scaling" would be better than "vertical scaling", or would even "prove" the opposite, etc. It is simply unfair to compare incomparable b solutions with each other, e.g. by presenting examples of some operational incidents, or similar.

Always take important given context (like the use case, your workload, classes of customers, etc) and their distribution / amounts of resources into account, as well as all relevant parameters^c like TCO etc.

Do **not** assume linearity in complex systems, consisting of a *multitude* of layers, and/or hundreds of software components needing *runtime interactions*, typically based on **message passing** (e.g. over *virtual* networks). OOM or communication overload / **queueing** / deadlocks / **self-amplification** / message floods / etc aren't the only pitfalls. Real systems have *many* places where non-linear or **disruptive behaviour** can appear under (sometimes *unpredictable*) **side conditions** like (customer-induced) bugs, attacks, etc, which may **spread out** (e.g. error propagation, **incident propagation**, etc).

^aBesides classical attacks via fork bombs, there may exist valid use cases for your customers or websurfers for running an application which behaves similar to a fork bomb. Details are out of scope here. By ruling out such-alike "applications" e.g. via customer contract, you can avoid much of the adverse effects

^bEven some more or less "comparable" solutions like nginx vs Apache, or mismatches like solutions vs solution classes like Docker-based AppEngines vs whatever, should not be used for an architectural argumentation.

^cBe sure to check what is *really* given, and what is predicted by whom, and what is *really* required, and what is just a "wish".

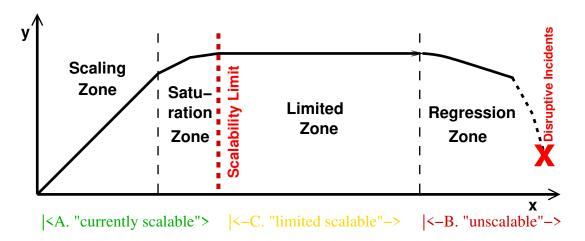
⁵There are *some* cases where the scalability of a certain system is *estimated(!)* as so high, such that it will likely never be reached. Notice: this is not a *proof*, but just a *prediction*.

Details 2.7: Example: Scalability of MARS

The current official scalability limits of MARS are documented in the appendix of mars-user-manual.pdf. They are following a conservative communication strategy, not intended for marketing. Since MARS is a software component, other factors like hardware properties cannot be documented in mars-user-guide.pdf, but only estimated from experiences. Some practical experiences for certain hardware are documented in the ChangeLog. These practical limits are much better, but they are depending on the released kernel and MARS version, and on many other factors. It is all else but easy to provide generic information on scalability of a certain more or less generic product.

More examples, some of them showing **fatal and/or disruptive incidents**, and even requiring (major) **architectural changes** in their specific example use case, can be found in section Example Failures of Scalability.

Once again, here is the general picture of the important **Zones of Scalability** as explained in section Scalability Arguments from Architecture:



Manager Hint 2.11: Importance of Scalability Limits

Do not believe any people who are not aware of the *fact* that "scalability" of a certain offering can only be *claimed* when the **Scalability Limit** is reported and *checkable* for a **certain workload** and/or for a **workload class** and/or for an **application class**.

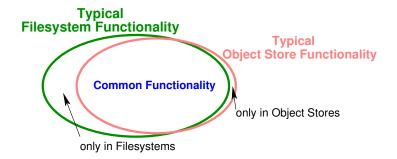
Ensure that you are really talking about a relevant workload and/or (application) class, fitting your needs.

When you **reach a scalability limit** for a relevant product operated on system S_i , and when its *upgrade* to the future workload W_j (definitions see appendix B on page 169) would become *too expensive*, your company is *risking* the **danger** of **loss of a product line**, or potentially even of going **out of business** when your competition can bypass you dramatically.

More details can be found in section Scalability Arguments from Architecture.

2.10. What is an Object Store

The following picture explains the typical **Abstract Functionality** differences between contemporary object store *implementations* and contemporary filesystem *implementations*.



Caution: there exists a large bandwidth of object store implementations, as well as filesystem implementations (e.g. academic prototypes vs industrial). The sizes of the above typical areas cannot tell you too much about implementation efforts as well as maintenance efforts and other efforts, because other factors like strongly coupled vs loosely coupled implementations / ease of caching e.g. in Cache Coherence problems / other architectural differences / Consistency Models / experiences of protagonists / maturity at multiple layers and on subsystems / size of the developer community e.g. in small vs big projects like the Linux kernel / common code e.g. among multiple Linux filesystem implementions / etc are typically much more important. While well-known classical filesystems are mature technology on tightly coupled local servers, object stores often try to be "sexy" and "more intelligent" by "less functionality at the surface" on loosely coupled BigCluster designs. In reality, the latter are typically more cumbersome due to less controllable concepts like "eventually consistent" or high complexity, e.g. in Distributed Systems / at hidden parts / less visible subsystems, leading to various problems in practice.

More details can be found in section Negative Example: object store implementations misused as backend for block devices / directory or pointer structures / POSIX filesystems.

Manager Hint 2.12: Real Functionality and TCO behind typical Object Stores

Typical object store implementations are approximately nothing else but **special** cases of classical fileystems, when looking at the abstract functionality. In reality, their "additional" functionality is close to neglectible.

In many cases, roughly comparable classical filesystems are **more mature**, and/or **more reliable**, and/or **cheaper** in terms of TCO = Total Cost of Ownership.

Don't let **fool** you from contrary generalized claims. **Always check** such claims in detail, and by *real experts* who really know and can not only explain the differences both in terms of **Abstract Functionality**, but also by knowledge and by enough *first-hand* experience on *implementation details*.

When unsure, read the details from section Negative Example: object store implementations mis-used as backend for block devices / directory or pointer structures / POSIX filesystems.

Attention: some evangelists are wrongly claiming that local storage would be "too small" and/or "unmanagle" / etc for too many use cases. Notice: contemporary "local" hardware RAID networks can easily scale up to 1 petabytes or more, and can provide competitive IOPS rates.

⁶For "Distributed Systems", we don't count low-level "local" connections like **short-distance** SAS cables between disk enclosures and servers.

2.11. What is Sharding

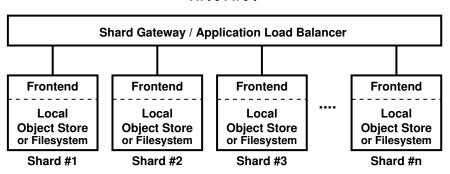
Manager Hint 2.13:

Sharding is an architecture addressing **Distributed Systems** with a certain **horizon-tal scaling** strategy (aka known as *scale-out*), which has interesting properties for enterprise-critical workloads (provided that the method is *applicable* for your use case):

- Minimization of distastrous incidents and good reliability by avoidance of spreading risks (see section Optimum Reliability from Architecture).
- Well-suited for **geo-redundancy**.
- High scalability.
- Minimization of TCO = Total Cost of Ownership.

Example picture, intended for use cases like DropBox & co, typically for use by masses of end users for copies and/or backup of their private filesystem data:

Internet



An example for another use case (Shared Hosting Linux), productive since years with an SLA of 99.98% end-to-end for currently ~6 millions of customers on ~6 petabytes of filesystem data on ~10 billions of files (inodes) can be found in section Positive Example: ShaHoLin storage + application stack.

A definition of Sharding (for the context of *datacenters* e.g. in cloud / hosting / storage systems & co) can be found in section Distributed vs Local: Scalability Arguments from Architecture and its subsection Definition of Sharding.

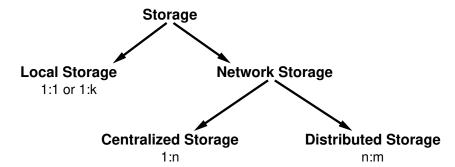
Architectural Principles and Properties

Datacenter architects have no easy job. Building up some petabytes of data in the wrong way can easily endanger a company, as will be shown later. There are some architectural laws to know and some rules to follow.

Manager Hint 3.1:

As a responsible manager, you will make architectural decisions, even if you are *not aware* of them. Bad decisions, even if you are not aware of its consequences, can endanger major products, and increase cost by *factors*. Once you have committed to a certain architecture, it will be *extremely cumbersome* to modify it later. Thus you need to get an architecture right from start. Typically, you will have **only one shot**.

We need to take a look at the most general possibilities how storage can be architecturally designed:



The topmost question is: do we always need to access bigger masses of (typically unstructured) data over a network?

There is a common belief that both reliability and scalability could be only achieved this way. In the past, local storage has often been viewed as "too simple" to provide enterprise grade reliability, and scalability, and maintainability. In the past, this was sometimes true.

However, this picture has changed with the advent of a new load balancing method called LV Football, see football-user-manual.pdf.

Manager Hint 3.2:

When Football is combined with a FlexibleSharding architecture (see section FlexibleSharding), practically the same flexibility as promised by BigCluster is possible.

Before looking into storage architectures, we need to consider extremely important top requirements first.

3.1. Fundamental Requirements for Geo-Redundancy

Some BigCluster advocates are trying to use their favourite implementation for geo-distribution. There is a fundamental misunderstanding about geo-redundancy.

It does not suffice to distribute for example a Ceph or Swift cluster over two geo-locations A and B. Recall the definition of geo-redundancy from section What is Geo-Redundancy: it must be possible to run (at least) the core business from **either A or B**, while the respective other

location B or A is *not available* for several days or weeks, or even when the other location is **lost forever** and needs to be re-constructed **physically from scratch**.

This also applies to **partial unavailability** of a few servers, or of a few racks, or of a few rooms, or of some of the three power phases, or to corresponding *partial* permanent losses.

Nobody can know in advance whether (parts of) datacenter B will be lost during an unpredictable geo disaster, or whether it will be A.

Consequence: any replication system claiming to support geo-redundancy must have a recovery operation.

Example: in DRBD or MARS, the recovery operation is called (fast) **full-sync**. It can be started with commands like drbdadm invalidate or marsadm invalidate, or with replica creation operations like {drbd,mars}adm join-resource.

Notice: when you have a few petabytes of data, the recovery operation needs to transfer a non-trivial amount of data over a cross-datacenter bottleneck (cf section Kirchhoff's Law: Suitability of Storage Networks), and will take a considerable time, typically weeks, up to months. During all of this, operation must continue.

Consequence: during recovery, the data must be **alterable**. In other words, the recovery must work *while* the data is being modified by your running applications. Data must remain **logically consistent** during all of this.

All of this must be enterprise-grade, meeting some appropriate SLAs. You cannot assume that a certain storage implementation will reliably be able to cope with geo-failure scenarios, when it isn't explicitly constructed and tested(!) for geo-redundancy like MARS is.

In addition to the storage, enough **application servers** must be present at both locations A and B, and they need to know where their corresponding data is. When the active side is lost by a spontanous geo-disaster like an earthquake, all the application servers, their services, networking functionality, etc, must be successfully restarted at the other location within a reasonable timeframe. It must be guaranteed that all servers and services are running on the right corresponding data, with the right IP addresses, etc.

All of this needs **prepared processes** in advance, for

- 1. coping with planned handover and unplanned failover scenarios to KTLO = Keep The Lights On, and
- 2. Later recovery within a reasonable timeframe.

These are **hard requirements**. Recommended soft requirements like Ability for Butterfly are described in section Flexibility of Handover / Failover Granularities.

Never use any replication system inside of VMs! Suchalike attempts are fundamentally broken. See section Negative Example: Inappropriate Replication Layering.

Manager Hint 3.3: Important Advice on Geo-Redundancy: Time and Cost

When **geo-redundancy** is required for a certain application class, it **must be constructed in** from the very beginning.

If you believe that geo-redundancy would be an *optional feature* which could be added later at any time, you will **lose a lot of time and money**.

Consequence: any storage strategy in an enterprise must start with the question whether geo-redundancy is required, or not.

Any error in the requirement will become **extremely expensive** with respect to a close-to-optimal solution, typically factor 2 or more for TCO. When selecting an inappropriate storage+application *fundamental architecture* like BigCluster, it may be easily much more.

Never start with a particular solution in mind. Always start with requirements.

3.2. Architectural Properties of Cloud Storage

Manager Hint 3.4: Pitfall: Use Cases for Cloud Storage

The following **compatibility table** is important for understanding the *consequences* from combinations of requirements with solutions:

	Solution is Eventually Consistent	Solution is Strictly Consistent
Task permits Eventually Consistent	ОК	ОК
Task requires Strictly Consistent		ОК

Important: from customer view, Eventually Consistent has **worse** functional properties than Strictly Consistent. Do not believe any propaganda claiming the opposite.

Do **not** place the following business tasks on top of Eventually Consistent cloud storages:

- Email or important documents.
- Financial data, Invoices, Payment records, etc.
- Contracts / legal / etc.
- Security critical / secret data.
- Enterprise-critical data.
- Any other *risky* data.

Read the following explanation why Cloud Storage allows Eventually Consistent solutions by definition and thus conforms to the left column and its skull symbol:

Brief recall from section What is *Cloud Storage*. According to https://en.wikipedia.org/wiki/Cloud_storage and several other definitions in the literature, cloud storage is

- (1) Made up of many distributed resources, but still act as one.
- (2) Highly fault tolerant through redundancy and distribution of data.
- (3) Highly durable through the creation of versioned copies.
- (4) Typically eventually consistent with regard to data replicas.

Several cloud storage solutions are eventually consistent with respect to data access during ordinary operations \Longrightarrow although claimed by advocates, such solutions are actually missing(!) the above definition \Longrightarrow they are actually not cloud storage. Due to implementation policies and/or due to the famous CAP theorem (see

section Explanation via CAP Theorem) they may be even missing the standard storage semantics as explained in academic textbooks / literature on Formal Semantics (outside the scope of this paper \implies ask the real experts).

Regularly missing the standard storage semantics \Longrightarrow such a solution is not even a "storage" at all. For example, it may deliver mathematically wrong data at any unpredictable time without notice.

Details 3.1: What the Definition of Cloud Storage means

Some people are confusing cloud storage with other types of storage. Please read the above definition *carefully*.

Requirement (4) is clearly stating that replicas $need\ not$ have $realtime\ consistency\ properties$. Unfortunately, some advocates are incorrectly claiming that replicas would need to be updated and/or usable for failover in $realtime^a$, otherwise it wouldn't be cloud storage. By using a wrong definition at concept or architecture level, it is possible to screw up whole product lines, at least in the financial dimension: **realtime requirements are expensive** to achieve, leading to **unnecessary cost increases** up to $orders\ of\ magnitude$. It is one of the **central ideas** of **cloud storage** to get rid of realtime requirements at those places where it is reasonable. More on (unnecessary) realtime requirements and its financial consequences see section Kirchhoff's Law: Suitability of Storage Networks.

The requirement (1) "act as one" implies some appropriate type of **location transparency** (see section What is Location Transparency).

The definition says nothing about the **granularity** / sizes of the distributed resources. See section Granularity at Architecture for a more detailed discussion of opportunities arising from better informed decisions about this.

Notice that the term "network" does not occur in this definition. However, the term "distributed resources" is implying some(!) kind of network.

The definition does *not* imply some *specific* type of network, such as a costly **dedicated storage network** which must be capable of transporting masses of IO operations in **realtime**. In general, we are free to use other types of networks, such as cheaper **replication networks**, which need not be dimensioned for realtime IO traffic, but are sufficient for **background data migration**, and even over long distances, where *any* network has some bottlenecks. Requirement (4) is even *suggesting* that costly realtime requirements are not needed everywhere. See also section Kirchhoff's Law: Suitability of Storage Networks.

Often, there are **restrictions from technology**. Not every architecture as discussed in this guide can be easily implemented via a certain technology. Example: when a so-called **Vendor Lock-In** is binding you to to a certain brand of commercial storage boxes, certain opportunities will be missed. By going to self-built and self-administered RAID storage, typically an invest factor between 3 and 10 can be saved (see section Cost Arguments from Technology). On top of this, about another factor of 2 is possible, about halving your total hardware invest, by use of Linux-based local storage + Football in place of network-based commercial storage, provided it is possible for your use case. See sections Proprietary vs OpenSource and Local vs Centralized Storage.

The definition says nothing concrete about the **time scale** of operations, except (4) which is *explicitly permitting* a relatively coarse timescale for replicas. We are *explicitly encouraged* to implement certain operations, such as **background data migration**, in

a rather long timescale (from a human point of view). This bears an opportunity for major cost reduction (see relaxation of realtime requirements in section Kirchhoff's Law: Suitability of Storage Networks), as well as improving reliability by decreasing dependencies from (hidden) $SPOFs^c = Single Points Of Failure$.

Example 3.1: In-Datacenter storage network failures

It is clear that a failure of a classical storage network will halt all services depending on it. Some people believe that realtime storage networks cannot be avoided, in order to react at varying load situations, and are running much faster due to load distribution. This is not the full picture:

1. Football plus FlexibleSharding can achieve a similar level of elasticity.

Example 3.2: Long-distance replication network failures

Football on top of MARS for background LV migration over both short and geo-distances. When the replication network is down, it will just pause for a while, and MARS will automatically resume once the network is up again. Football can be configured to also resume the higher-level migration process, when necessary.

- 2. Load distribution is essentially nothing else but a variant of **data striping**. If you really need it for performance reasons, you can often do similarly with certain types of local RAID, such as RAID-10 or RAID-60, and with a variety of RAID parameters. Notice that *any* kind of data striping, whether at block level or at object level, is coming with some cost^a.
- 3. LocalStorage is even faster (when using a comparable technology yielding the same size), because IO does not involve *any dedicated storage network* at all. Therefore, it is also more reliable (when using comparable technology). See also section Kirchhoff's Law: Suitability of Storage Networks.
- 4. Reorg tasks: these can occur in all top-level architectures. In general, not all operations can run in realtime, by construction. For example, increasing the number of replicas in an operational Ceph cluster, already containing a few hundreds of terabytes of data, will not only require additional storage hardware, but will also take a rather long time, implied by the very nature of bigger reorganisational tasks.

[&]quot;For a given redundancy degree k, reliability is reduced by striping. In case of RAID, this is well-known since decades. Unfortunately, in case of BigCluster some misleading "propaganda" was blurring the public opinion for many years. Notice that the BigCluster analysis in section Detailed Explanation of BigCluster Reliability is showing up some parallels to the well-known reliability loss caused by RAID striping, when some granularity differences (block vs object level etc) are ignored.



When **geo-redundancy** = some minimum distance between datacenters for **survial of**

^aFrom (4) it becomes clear that failover in *realtime* to a *strictly consistent* replica is explicitly *not* requested. Requiring suchalike *in addition* would lead to a *contradiction* with the above definition. This extends to *eventually consistent*. Even when respecting the CAP theorem (see section Explanation via CAP Theorem) by prefering A in front of C, *realtime* requirements for failover to an *old* version / replica are *not* implied. A *realtime* interpretation of A simply does not make sense in the presence of (3) and (4). In order to remain honest and fair, the timescale requirements for achieving A must not artificially tightened stronger than those implied by (4).

^bDistribution is mentioned in requirements (1) and (2). According to the CAP theorem and its sister theorems, distribution is even an **antagonist** to realtime requirements.

^cSeveral people appear to work with the *assumption* that networks are available all the time. Although minor network outages can be compensated very well, there remains a **residual risk** for a major outage, similar to what happened in Fukushima. Thus such an attitude can endanger both companies and carreers.

3. Architectural Principles and Properties

geo-disasters like earthquakes or floods is added to (2) as an additional requirement (see also section What is Geo-Redundancy), some further consequences will arise. For example, the German government authority BSI recommends a minimum distance of 200 km between datacenters for **critical infrastructures**¹. Over suchalike distances, realtime storage networks cannot be used anymore in general. Thus some kind of "migration" of data over long distances will be needed anyway.

Manager Hint 3.5:

Since data migration is needed *anyway* over long distances, there is an opportunity for saving cost *and* increasing reliability + flexibility all at the same time.

Manager Hint 3.6:

Basic idea behind Football on top of a Sharding model: **minimize the** *distances* between your storage spindles and the corresponding data processing.

When background data migration is automated properly, real-time storage networks can become superfluous, or at least the corresponding realtime IO traffic can be drastically reduced.

When minimization is well dimensioned, a pair of storage + application server residing in the same geo-location can be **collapsed into a single box**. This is not only a **major cost reducer**, it also **improves reliability** because there are less components which can fail.

Manager Hint 3.7:

Unfortunately, this opportunity is easily *missed* if both system architects and responsible managers are just requiring only DR = Disaster Recovery over long distances, instead of **requiring** the **ability for butterfly** (see section Flexibility of Handover / Failover Granularities).

Details 3.2:

Essentially, suchalike minimum requirements can be easily interpreted as "everything has to be doubled" in order to survive any geo-disaster^a. This would double cost in comparison to certain kinds of fully locally redundant architectures, missing the opportunity for *splitting* much of the overall redundancy into two geo-locations, **instead of doubling** virtually everything.

Some people are arguing that doubling were unavoidable, which is *incorrect in general*, as Football can demonstrate as a positive counter-example. See section Cost Arguments from Architecture.

Counter-productive cost arguments are sometimes heard when geo-redundancy is discussed about, without considering newer possibilities such as Football. As explained in section Flexibility of Handover / Failover Granularities, the granularity of failover should not be required as a coarse failover of a full datacenter, but explicitly be required as fine-grained cross-geo failover + handover at VM level, or at a similar granularity (c.f. section Granularity at Architecture). This will force people

Some press comments on this: https://www.it-finanzmagazin.de/bsi-rechenzentren-entfernung-bafin-84078/

to think about wide-area distribution of resources instead of plainly doubling them (once again^b).

^aA geo-disaster like an earthquake will typically last for weeks, if not months, until it is fully repaired. During such a period, a single surviving datacenter must be capable of providing "good enough" SLAs. These disaster-SLAs can be lower than usual. For example, in place of an ordinary 99.98% availability, 98% may be a sufficient target during such a geo-disaster. By unnecessarily requiring much more during a very rare corner case, you can easily explode the cost, even beyond doubling, without reasonable benefit during ordinary operations.

^bExample: commercial storage boxes from NetApp, IBM, etc already have some *local redundancy*, typically doubling the amount of physical disks you are actually buying when you buy a single storage box. Typically, the amount of *physical* disks is not directly reported as a KPI, although it is major cost producer. When introducing geo-replication, you will likely need to buy double the number of boxes, resulting in a total of about 4x the capacity at the physical layer. In contrast, MARS + Football can often be built on top of local RAID-6. As pointed out in section Cost Arguments from Architecture, this leads to only about 2.2x the physical capacity you will need to buy. In addition, the rackspace is much lower when using local storage, reducing the number of servers to deploy and administer, and reducing networking cost by omission of dedicated storage networks.

Manager Hint 3.8:

Important keyword for flexible cross-geo distribution: ability for butterfly, see section Flexibility of Handover / Failover Granularities.

There is a **tradeoff** between the effort for implementation of per-VM flexibility, and hardware cost savings. Sometimes arguments are heard that a high level of flexibility would be too costly. Although this might be true in some relatively small corner cases, the picture can rapidly change when thousands of servers and/or petabytes or storage are involved.

Manager Hint 3.9:

Doubling the overall cost for big datacenters instead of intelligently geo-distributing resources, is likely much more cost intensive in the long term than investing once into **intelligent abilities** of the company like Football, which can then **scale up** (more details see section Scalability Arguments from Architecture).

As a consequence from sufficiently fine-grained handover + failover, the above definition of cloud storage can be **met at geo-datacenter level**, i.e. the distributed resources according to (1) will be distributed over *multiple geo-redundant* locations / datacenters. As pointed out in section Cost Arguments, sometimes this may be even cheaper than building certain types of local redundancy inside the same datacenter.

Details 3.3:

The famous CAP theorem (see section Explanation via CAP Theorem) is one of the motivations behind requirement (4) "eventually consistent". This is not an accident. There is a *reason* for it, although it is not a *hard* requirement.

Strict consistency is not needed for *some* applications running on top of cloud storage, e.g. *less crucial* application data. In addition, the CAP theorem and some other theorems cited at https://en.wikipedia.org/wiki/CAP_theorem are telling us that Strict Consistency would be difficult and expensive to achieve at *global* level in a *big* and/or *long-distance* Distributed System, and at the cost of other properties. However, classical *local* Unix or Linux filesystems have already implemented Strict Consistency (aka POSIX semantics), more of less for free. More detailed explanations are in section Explanation via CAP Theorem.

3.3. Suitability of Architectures for Cloud Storage

Details 3.4:

There are some consequences from the above definition of Cloud Storage (see section Architectural Properties of Cloud Storage), for each of our high-level storage architectures:

Distributed Storage, in particular BigCluster architectures (see section Distributed vs Local: Scalability Arguments from Architecture): many of them (with few exceptions) are conforming to all of these requirements. Typical granularity are objects, or chunks, or other relatively small units of data.

Distributed Storage is the growground where Cloud Storage was invented.

Many contemporary BigCluster implementations are *not really* supporting **geo-distribution** of masses of objects over long distances, in the sense of well-proven use cases (maturity). Small object granularity and/or strict consistency on top of unreliable objects are worsening the effects of the CAP theorem and its sister theorems. Thus object-based architectures are typically only suited for local (non-geo) operations.

Example: at the moment (mid 2019), Amazon AWS is offering object replication only over campus distances, which cannot meet the requirements from BSI.

Centralized Storage: does not conform to (1) and to (4) by definition^a. By introduction of synchronous or asynchronous replication, it can be made to *almost* conform, except for (1) where some concept mismatches remain (probably resolvable by going to a RemoteSharding model on top of CentralStorage, where CentralStorage is only a *sub-component*). Typical granularity is replication of whole internal storage pools, or of filesystem instances.

In general, CentralStorage architectures are a mismatch to Cloud Storage, by their very nature. Healing suchalike **concept** mismatches may be close to impossible, or at least very tricky and costly.

Adding asynchronous replication to commercial storage boxes will not only double the cost, which are anyway at a very high starting level (see section Cost Arguments from Technology). In addition, the handover granularity (see section Flexibility of Handover / Failover Granularities) may not meet the optimum.

LocalStorage, and some further models like RemoteSharding (see section Variants of Sharding)

There is some historical belief that cloud storage cannot be reasonably built on top of them. When newer developments and opportunities are taken into account, this has changed. Here are some examples, mentioning some example components:

- (1) can be achieved at LV granularity with Football (see football-user-manual.pdf), which creates a Big Virtual LVM Pool. Football is in mass production at 1&1 Ionos since August 2018.
- (2) can be achieved at disk granularity with local RAID, and at LV granularity with DRBD or MARS. Both are in mass production since several years.
- (3) can be achieved at LV granularity with LVM snapshots, and/or ZFS (or other filesystem) snapshots, and/or above filesystem layer by addition of classical backup.
- (4) at least Eventually Consistent or better can be alternatively achieved by one of the components

(4a) DRBD, which provides Strict Consistency during connected state, but works only reliably with passive crossover cables over **short distances** (see CAP theorem in section Explanation via CAP Theorem).

DRBD violates any type of consistency within your *replicas* during (automatic) re-sync, and thus does not *fully* comply with the above definition of cloud storage in a *strong* sense. You may argue at a coarse time granularity scale in order to "fix" this.

(4b) MARS, which works over long distances and provides two different consistency guarantees at different levels, both at the same time:

 ${\bf locally:}$ Strict Consistency at local LV granularity, also ${\it within}$ each of the LV replicas.

globally: Eventually Consistent between different LV replicas (global level).

The CAP theorem (see section Explanation via CAP Theorem) says that Strict Consistency is **not possible** in general at *unplanned failover* during long-distance network outages (P = Partitioning Tolerance), when A = Availability is also a requirement.

However, in case of a *planned handover*, MARS is also Strictly Consistent at a global level, but may need some extra time for catching up.

Notice: global Strict Consistency is also possible at a *coarse timescale*, in accordance with the CAP theorem, if you decide to sacrifice A = Availability during such a network incident by simply *not* executing a failover action. Just wait until the network outage is gone, and MARS will automatically resume verything ASAP, and thus you are using MARS *only* as a protection against **fatal** storage failures / unplanned **disasters**.

Notice: A = Availability is not generally required by the above definition of cloud storage, because from a user's perspective it would not generally make sense in the global internet where connection loss may anyway occur at any time. Thus it is a valid operational strategy to not fail-over your LVs during certain minor, or even during certain types of major network outages (e.g. when failover would not improve much).

Notice: long-term **disaster tolerance** (e.g. perpetual loss of some storage nodes during an earthquake) is *not* modeled by the CAP theorem, but is more or less required by (2) and (3) from the above definition of cloud storage.

BigCluster architectures are creating *virtual* storage pools out of physically distributed storage servers. For fairness reasons, creation of a big virtual LVM pool, must be considered as *another* valid Cloud Storage *model*, matching the above definition of Cloud Storage. The main architectural difference is (1) **granularity**, as explained in section Granularity at Architecture, and (2) the **stacking order of sub-components** (cf. section Layering Rules and their Importance).

^aNotice that sharding on top of CentralStorage is no longer a CentralStorage model by definition, but a RemoteSharding model according to section Variants of Sharding.

^bThis automatic MARS behaviour is similar to the behaviour of DRBD in such situations, when DBRD can automatically go to disconnected-like state, and you are later manually or automatically resuming the DRBD connection for an incremental re-sync. MARS does everything automatically because it has no firmly built-in assumptions about the actual duration of any network communication.

Football is creating **location transparency** inside of the distributed virtual LVM pool. This is an important (though not always required) basic property of *any* type of clusters and/or grids.

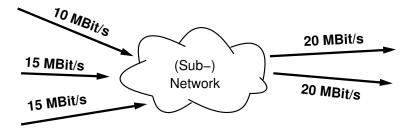
3.4. Kirchhoff's Law: Suitability of Storage Networks

When storage networks are used at certain architectures, they will have some impact which is widely under-estimated. Disregarding this impact can lead to serious problems, up to major project failures, and may induce **high cost** for problem compensation.

The most important fundamental law for any type of network is **Kirchhoff's first law** (see https://en.wikipedia.org/wiki/Kirchhoff's_circuit_laws), shortly called Kirchhoff's law. It does not only hold in electrical engineering, but also in information theory, and in computer networking².

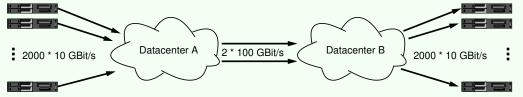
The sum of all $actually \ successful^3$ ingoing data flows into an abitrary sub-network, or into a single network compenent (e.g. a router or a switch) equals the sum of all actually outgoing traffic flows.

For simplicity, the following graphics shows only one way of an actual full-duplex data flow:



Kirchhoff's law is a very universal natural law. It holds in many places at the same time. It is not only valid for each and every single network switch and/or router (independently from each other), but also for complete sub-networks, and even approximately for the internet as a whole.

Example 3.3: Datacenter Coupling of 2,000 Servers each Typical servers have uplinks with a capacity of 10 GBit/s. For coupling of 2,000 servers in datacenter A with another 2,000 servers in datacenter B, such that anyone can (at least potentially) talk to anyone else, a lot of intermediate switches and backbone wires are needed. Typically, backbones and datacenter interconnects are built with 100 GBit/s technology. The following graphics displays the wire capacities:



Notice: 2,000 uplinks with a capacity of 10 GBit/s each are summing up to a total uplink capacity of 20,000 GBit/s, which is bigger than the backbone capacity of 200

²In strong sense, Kirchhoff's law is only valid when there is no *internal* traffic *between* network switches / routers, and between internal and external nodes. In practice, ICMP and similar traffic is very low, typically only a few percent or permille (as long as there are no major misconfigurations or attacks). Therefore, we can neglect these special cases and treat Kirchhoff's law as *approximately* valid.

³In the presence of low-level communication errors or packet loss, there may be some unsuccessful traffic, which need not obey Kirchhoff's law. However, these flows do not contribute to the overall functionality provided by the network. Thus they can be ignored in this high-level architectural consideration.

 $\mathrm{GBit/s}$ by a factor of 100. Now Kirchhoff's law comes into play: the *actual* data flow is limited to 200 $\mathrm{GBit/s}$, due to the bottleneck inbetween the two datacenters.

In other words, the **Network Overprovisioning Factor** = **NOF** is 20,000 / 200 = 100 in this example^a.

A network bottleneck with a ratio of 1:100 means: if only 1% of the servers would be sending data with full speed, the whole network would be already at its limits.

In practice, network traffic is almost never equally distributed, but varies heavily over time. **Timely bursts** are occurring regularly, flooding their respective uplinks. If such bursts are occurring at only 1% of the servers, queueing theory (see https://en.wikipedia.org/wiki/Queueing_theory) will come into play: somewhere in the overall system, **spontanous queues** will start to form.

Queueing theory says that any queue will grow *indefinitely* whenever the arrival rate λ is *permanently* higher than the departure rate μ . During *permanent* overload, this is *approximately* the case. As a consequence from those spontanous queues forming anywhere in the complex system, **network latencies** will rise up. Example, observed in practice: depending on the number of machines causing traffic jam by overload, iSCSI latencies may climb up from tenths of milliseconds, sometimes up to several seconds (measured with blktrace and visualized with blktreplay).

This is also called **jitter** (see https://en.wikipedia.org/wiki/Jitter), or PDV = Packet Delay Variation.

iSCSI and similar TCP-based protocols are known for **over-reacting** on jitter produced by spontanous queues, since their internal queueing discipline is FIFO-like. Result of too high latencies / jitter: customers will be dissatisfied with their application behaviour.

Often a "rescue" comes from the **application burst behaviour**: when bursts are relatively short with respect to pauses between bursts, the resulting latencies may be less disturbing, because the queues will get a chance to drain. However, the network will **depend on the application behaviour**, and thus will become **flaky = unreliable** in general. When it "appears to work", you are just in **good luck**. Since application behaviour is non-predictable in general, your luck may change at any time, forming a **risk** from a management perspective.

In general, a network dimensioned with NOF $\gg 1$ is **not capable of carrying** realtime traffic. Consequently, storage networks must not be built in such a way.

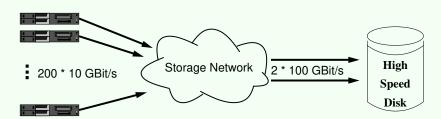
Many network protocols from the storage area, like iSCSI, NFS, glusterfs, etc, are heavily reacting at PDV / jitter produced by spontanous queues. Notice that Kirchhoff's law is the real reason behind the observation that these protocols are often working over point-to-point connections (e.g. crossover cables) where NOF=1, but often show up some problems in complex networks when NOF $\gg 1$.

Example 3.4: **NOF of a Storage Network**

In the following example, we assume to have a *dedicated* storage network, interconnecting 200 clients to a high-speed storage server. This time, Kirchhoff's law tells us that the network overprovisioning factor is "only" NOF = 10:

^aIn general, the NOF must be computed for each pair of (sender,receiver). Only in very symmetric corner cases, like explained here for didactic reasons, the NOF is globally unique.

 $[^]b$ In practice, queues are limited, and congestion control algorithms will also limit their length (see TCP window sizes etc).



Now the question is: is this type of network capable of realtime IO traffic? Will this storage network be reliable?

There is a clear answer: NO. With an overprovisioning factor of 10, it is possible to overload the storage network by forming spontanous queues, for example when more than 10% of all servers are reading or writing big chunks of data. Suchalike can happen very easily, for example when masses of page cache data are dirtified in a very short time in the Linux kernel. See the example story in section Example Failures of Scalability where customers pressing the "save" button were inducing spontanous page cache dirtifications in masses. Another possibility are databases with a huge number of transaction commits running in parallel. Although each single commit may involve a relatively low number of IOs, huge masses of them may also lead to network congestion during peaks. Database administrators will confirm that commits are very sensitive to PDV / jitter.

The only *reliable* way to achieve realtime capabilities in a storage network would be lowering the overprovisioning factor down to NOF ≈ 1 .

Except when using crossover cables rack-to-rack, this would make the storage network **very expensive**, as soon as some hundreds or thousands of servers need to be coupled with storage boxes over a routed network.

Details 3.5: Pitfalls: VLANS and ROCEv2 and Spine-Leaf Architectures

As mentioned in this guide at several places, realtime storage networks should always be built as **physically separate networks**, in order to lower the NOF as much as possible. Here are some common pitfalls which may easily turn out counter-productive:

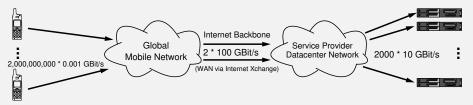
- 1. VLANs and other methods for **network virtualization** are a method for *isolation* of multiple sources of traffic from each other. As a result, realtime storage network traffic can be *non-functionally disturbed* by other traffic, as soon as they are *sharing* some physical resources. Unfortunately, (internal) customers cannot see the reasons for this, because the *virtual* network structures are isolating them from each other *functionally*, although the disturbance is at non-functional level.
 - As said: realtime storage networks should always be built as **physically separate networks**, each by each, and over **shortest possible physical distances**. Their NOF should be as low as possible. Consequently, VLANS are not necessary, since there would be an 1:1 ratio between virtual and physical LANs.
- 2. At the moment (2020), a hype cycle is starting with new network protocols like ROCEv2 claiming (or at least psychologically suggesting) that they would be able to guarantee predictable / realtime behaviour over conventional IP networks. Do not believe in such hypes. Kirchhoff's law is a natural law, which is stronger than any human-made hype. Notice that Kirchhoff's law does not depend on details of traffic congestion control, whether packet loss can be observed somewhere, or whether it cannot be observed anymore because congestion control is hiding the effect. ROCE and siblings should get their chance to demonstrate their merits in

reducing packet loss *overhead*, caused by classical IPv4 congestion control algorithms (by shifting congestion control down in the OSI reference model to some lower layers). However, these new protocols **cannot work miracles** with respect to Kirchhoff's law.

- 3. Notice that the NOF is a relative measure. It does not change, for example when you upgrade your uplinks from old-style 1 GBit/s to contemporary 10 GBit/s and also upgrade your switches and bockbones from old-style 10 GBit/s to contemporary 100 GBit/s, while keeping all other parameters like numbers of servers etc. Intuitive explanation: by increasing the total uplink capacity, you are also increasing competition. Not only your server, but all of your neighbor servers can also grasp more network bandwidth, thus competing at the upgraded backbone in a similar way than before.
- 4. Network topologies (see https://en.wikipedia.org/wiki/Network_topology) can have a tremendous impact onto the NOF. For example, star-ring hybrid topologies or generalizations like spine-leaf topologies and many other models are used for avoiding the hardware cost of a full mesh $O(n^2)$ network, when n servers are interconnected with each other such that anyone can (at least potentially) talk to anyone else (see also section Scalability Arguments from Architecture). The idea is to use only a small number of parallel spines, for reduction of $O(n^2)$ hardware cost. However, such topologies increase the risk of producing indirect cost in a different dimension: they tend to worsen the NOF by asymmetry in the actual load distribution, such that spontanous bottlenecks may arise unexpectedly.

Details 3.6: Varieties of NOF

It must be stressed that there exists no global NOF limit for all types of applications and workloads and networks. Here is an extreme example where a rather huge NOF can be tolerated in practice:



Although each single cellphone has a rather low data rate (1 MBit in this example), there are huge numbers of them spread over the world. In this example, we have 2 billions of them, leading to a grand total uplink capacity of $2,000,000~\mathrm{GBit/s}$. By assuming that the internet backbone would be totally dedicated to this type of application (no other shared a traffic occurring there), the NOF would be 2,000,000~/~200 = 10,000. Although this is a really huge overbooking, it does typically work in practice (as long as no DDOS attacks from bot nets are mixing up the scene). Why aren't there similar problems in practice than with the above storage network example?



The key point is: smartphone users do not expect realtime behaviour. The latencies

^aClassical star topologies have a central hub, which can easily become a bottleneck in itself. In general, its internal "collapsed backbone" bandwidth must also be considered when computing the NOF. This also applies to generalizations like spine-leaf topologies.

^bExample: spine-leaf wires look symmetric on paper. However, the *servers* are typically attached to the network in clusters or in other types of *local aggregates*. When the leafs are interconnected via a ring-like bus structure, different segments of the bus-like wheel may be loaded differently. This is like a bicycle wheel, where some *external* weights are non-centrically attached onto the spines in an *asymmetric* manner. In a network, this may easily create **hot spots** in the space dimension, which come *on top of* the timely load peaks mentioned above.

in their local radio networks are anyway in the range of 100ms, sometimes up to seconds, e.g. when the radio signal strength is bad. Mobile users are adapted to such mobile network behaviour, without complaining in huge masses. Thus, adding a few more ms latency produced by the internet backbone and/or by the datacenter network will not make a big difference to them. They are humans, where an additional latency of 100ms or more can be tolerated, since reading and understanding the web pages will take even longer.

In contrast, a NOF of 10,000 would be completely unbearable in a loaded production realtime storage network. This is a striking example that realtime requirements versus non-realtime requirements can make a *huge* difference, requiring totally different technical means / solutions.

Storage networks are typically carrying **realtime traffic**. For them, low NOF values are a must, otherwise PDV / jitter may easily grow too high. In some cases, like attempts to deliver **full SSD performance** to external customers, the NOF requirements might be even lower than 1. Notice that NFS or iSCSI workloads may have a **high internal parallelism degree**, even for a single customer (see some captured real-life workloads from www.blkreplay.org). Queueing theory suggests that a NOF of 0.7 or lower might be required in order to make the performance impact of a non-local storage network "invisible".

In addition to throughput requirements, the NOF is a major influence factor at the **price tag** of a storage network. When mixing realtime traffic with ordinary bulk network traffic, you will pay the low NOF also for the ordinary traffic part. This may easily lead to another cost increase, or the PDV / jitter could grow higher than expected. Therefore, **do not mix realtime traffic with ordinary traffic**.

Details 3.7: Workarounds against PDV / Jitter in Storage Networks

Here are some countermeasures, in descending order of effectiveness, specifically for storage networks:

- 1. Simply avoid realtime traffic over IP-based networks (and other types of non-realtime capable networks). For example, use MARS + Football on LocalStorage. Do not use realtime traffic requesters like NFS or iSCSI or DRBD etc.
- 2. Do **not** build **monolithic network topologies** / structures, and **avoid traffic sharing**. Storage networks, when unavoidable, should always be built as a multitude of **dedicated** and small (local) **islands**, according to the **sharding principle** (see section Definition of Sharding).
- 3. Check whether there is traffic whose timely behaviour can be improved. For example, do not start nightly backups all in parallel and all at the same time, but smear them over a larger time window.
- 4. Check whether upgrading of outdated network technology to a contemporary stage may help for improving the NOF. Also, changing the network topology in the right direction might help if you know what you are doing.

Blindly upgrading hardware, or "throwing with hardware", has never been a good strategy. First check whether other measures mentioned earlier can do it not only much cheaper, but also much better.

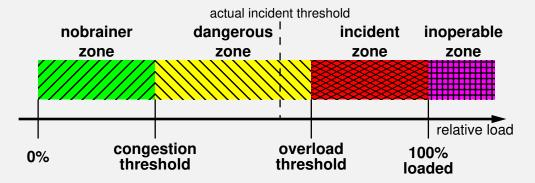
5. Do not over-estimate the potential of **network scheduling**. You may try better

 $[^]a$ By assuming that the shared backbone lines are occupied by 10%, the effective backbone bandwidth would drop to 20 GBit/s. As a result, the NOF would rise to 100,000 in this example.

congestion control algorithms (e.g. try ROCEv2 whether it really helps), and/or use classical traffic shaping with an appropriate classification of realtime traffic. However notice: Kirchhoff's law cannot be circumvented. Whenever you are improving the PDV / Jitter of one traffic class somewhere via packet scheduling, you will necessarily worsen the PDV of another traffic class at the same place.

Details 3.8: Potential Benefits of Network Packet Scheduling

Here is a schematic explanation of the zones where scheduling (in general) can improve things. It also holds for the special case of network packet scheduling for a given storage network:



- 1. As long as the congestion threshold is not exceeded, you typically won't need a sophisticated scheduling algorithm. Practically any type of (reasonable) scheduling will do it, even FIFO. Simply because there is nothing relevant which needs^a to be scheduled. By definition of the so-called "nobrainer zone", congestion is so low that the effort for implementation of a sophisticated scheduling algorithm and its supporting infrastructure will not pay off. In general, the congestion threshold depends on the application and its requirements. When hard realtime behaviour would be required, the threshold might be very low, e.g. at 10% or less. For ordinary non-realtime applications with a well-behaving distribution function, classical queuing theory as well as practical experiences are suggesting that the congestion threshold may be around 30%. Sometimes even 50% or more is bearable (see the above example characterization of requirements for mobile phone users).
- 2. Next comes the overload threshold. It is characterized by a simple property: once it is exceeded, even the *very best scheduling algorithm in this universe* (which would be able to predict the future^b) will **not be able to help** anymore. For ordinary non-critical workloads, queueing theory predicts that this point is around 70%. For realtime-critical workloads heavily reacting onto PDV, it may be however *much* lower.

The yellow zone is the only one where scheduling can be beneficial. Improvements by better scheduling algorithms will not change the size of the zone, but will move the *actual incident threshold* a little bit rightwards. Depending on the concrete use case, the size of the yellow zone may be big, or rather small. In general, its size may depend on further factors like the *inherent parallelism degree* of the application workload, and on further factors mentioned in section Influence Factors at Scalability.

Warning: in some corner cases, the size of this zone might be even near zero. Do not invest huge amounts of money into scheduling unless you have determined its size \approx potential in advance.

3. The incident zone is characterized by the queuing behaviour, where queues and

their effects are dominating the scene. Scheduling cannot help here much more, the system is simply overloaded too much.

4. The last zone is easy to understand: you cannot *permanently* povide less resources to your applications *in weighted average* than is *necessary* for providing the service / its SLA.

Notice: this *looks* like a rather *static* model. In practice, DDOS attacks and other dynamic runtime behaviour, such as PDV peaks resulting from a high NOF, may completely change the game. Thus the graphics has to be interpreted as a *dynamic* one. The point "100% loaded" must not be determined according to *unweighted average* behaviour, but according to your *concrete SLAs* applied to your *concrete load distribution*, or approximately due to **near-worst-case** behaviour.

When your input application workload (as such) has some **load peaks** which are higher than the average load by several orders of magnitude, scheduling will typically not help much more. Typical iSCSI workloads from external customers are behaving like this (e.g. when many of them are starting their nightly backups around the same time, and it is not prevented by contract plus some governance). In simplest case, load peaks may result from reboots with **cold caches**. Your complex shared storage network needs to be dimensioned according to the load peaks, in order to prevent a few "pig customers" or a DDOS attack from missing your SLAs, or from tearing down masses of ordinary customers. This means **expensive over-engineering** by factors. In the context of factors by orders of magnitude, the relative size of the yellow zone does not play a big role anymore. Your money pocket needs to be deep anyway.

Do not trust some frequently heard arguments, claiming that you just would need huge masses of customers, then the total load distribution would become smooth. This need not apply to peaks. As observed at ShaHoLin, where several thousands of customers are concentrated onto each LXC container, the *average* IOPS demand of a container is around 70, while **load peaks** can easily go up to several thousands of IOPS. This is about 2 orders of magnitude.

ShaHoLin's storage doesn't suffer from Kirchhoff's law and all the other problems discussed in this section, since it uses LocalStorage. Load balancing is done via MARS + Football, which has no realtime requirements onto the network.

Typical real-life timely load distributions aren't purely Gaussian or Markov. They are a *mixture* of *many* influences. Among them is Zipf's law, which means **exponential distribution** within some boundaries.

Of course, you might artificially limit your customer's IOPS in such a way that expensive over-engineering is avoided. But then you have given up the above goal of high performance, and in some sense you have relaxed the "realtime requirements" onto your storage network. Consequently, you shouldn't buy expensive SSDs anymore in masses d.

^aNotice: packet scheduling makes only sense when there currently is a spontanous queue. When no queue has formed at a certain point in time, no elaborate scheduling decision is necessary at all: whenever a packet arrives, just serve it directly without delay.

^bThere are academic papers on realtime scheduling with pre-assumptions on predictability, such that solutions exist where the overload the shold is near 100%. I have never seen such a case in practice, at least not in the area of storage networks. In practice, details of application behaviour timings are not predictable.

^cCaution TCO waste: blindly taking worst-case behaviour in place of well-defined SLAs is a major pitfall. When peak behaviour is spanning a few orders of magnitude (e.g. exponentinal distributions according to Zipf's law), and when there are no well-defined SLAs such that extreme but short peaks can be ignored, TCO may be worsened by factors due to over-engineering.

^dThis may be a TCO pitfall. Some people are apparently using SSDs for *compensation* of a fraction of problems, which are most likely caused by their high-NOF storage network.

Manager Hint 3.10: Advice on Storage Networks

For each type of application workload behaviour, the **storage network overprovisioning factor NOF** is an important key parameter, following from **Kirchhoff's law**. When it grows too high for a certain use case, the **incident rate** will grow.

Depending on storage network topology, low NOF can turn out very expensive. Do not neglect its influence at business cases!

Do not build monolithic storage networks. Never build a storage network as a non-dedicated / shared network. Never mix realtime storage IO traffic with ordinary traffic, because it would induce a **risk** that both traffic types can disturb each other. Never use VLANs or similar network virtualization techniques for storage networks, which can easily create such a traffic-type mix on the physical wires.

This guide shows you a solution: how to **get rid of realtime-capable storage networks** at all. Load balancing via background data migration (e.g. using Football) does neither require realtime IO behaviour, nor does it require a dedicated storage network. In addition, background data migration traffic is VLAN / spine-leaf friendly and can be combined with traffic shaping.

3.5. Layering Rules and their Importance

Complex systems are composed of several layers. In this section, we will learn how to organize them (close to) **optimally**.

Manager Hint 3.11:

Non-optimal layering is a major cause of **financial losses**, decreased reliability increased risk, worse scalability, etc.

Well-designed systems can be recognized as roughly following Dijkstra's famous layering rules, originating from his pioneer THE project. Wikipedia article https://en.wikipedia.org/wiki/THE_multiprogramming_system is mentioning an important principle behind Dijkstra's layers, in section "Design":

higher layers only depend on lower layers

The original article https://dl.acm.org/citation.cfm?doid=363095.363143 contains very interesting information, and is a highly recommended reading. The introduction and the progress report is relevant for today's managers, optionally the "design experience", and certainly the conclusions. The section "System hierarchy" is relevant for today's system architects, while the rest is mostly of historical interest for OS and kernel specialists. Reading the relevant parts after more than 50 years is extremely well-invested time. Dijkstra provides solutions for invariant problems which are facing us today with the same boring ignorance, even after 50 years. The heart of his conclusions is timeless.

Dijkstra's methodology has been intensively discussed⁴ by the scientific OS community, and has been generalized in various ways to what folklore calls "Dijkstra's layering rules". Here is a condensed summary of its essence:

⁴An important contribution is from Haberman, by clarifying that there exist serveral types of hierarchies.

3. Architectural Principles and Properties

- Layers should be viewed as **abstractions**.
- Higher layers should only depend on lower layers.
- Each layer should add some new functionality.
- Trivial conclusion by reversing this: **Regressions** should be avoided. A regression is when some functionality is *lost* at a higher layer, although it was present at a lower layer.

This sounds very simple. However, on a closer look, there are numerous violations of these rules in modern system designs. Some examples will follow in the next subsections.

The term "functionality" is very abstract, and deliberately not very specific⁵. It is **independent** from any implementations, programming languages, or programming / user interfaces, or other matters of **representation**.

The same functionality may be accessible via *multiple* different **interfaces**. Thus a different interface does *not imply* that functionality is (fundamentally) different.

Nevertheless, people are often confusing functionality with interfaces. They think that a different interface must provide a different functionality. As explained, this is not correct in general.

Manager Hint 3.12: Pitfalls from Confusion of "Excellent Slides" with Reality

Confusion of interfaces with functionality can be exploited by so-called *marketing drones* and other types of advertising (e.g. aquisition of **venture capital**), in order to **open your money pocket**.

As a responsible manager, you should always check the *functionality* behind a certain product and its interfaces: what is *really* behind the scenes?

For enterprise-critical "marketing slides" & co: checks of abstract functionality aren't enough in many cases. Find the *right* experts for additional checks of the *real* functionality (for *existing* and/or *future* implementations / hardware / etc).

3.5.1. Negative Example: object store implementations mis-used as backend for block devices / directory or pointer structures / POSIX filesystems

Several object store implementations have two or more high-level layers, each possibly decomposable into several sub-layers.

Manager Hint 3.13: Pitfalls from Disregarding Nested Sub-Layers


Simple slides can be produced when the top layers are small and look "easy", but the *real* functionality is *hidden* in **nested sub-layers**.

At least the high-level layers of object stores are typically following the client-server paradigm, where servers and clients are interconnected via some $O(n^2)$ storage network (see section Distributed vs Local: Scalability Arguments from Architecture).

⁵Elder schools of software engineering know that **design processes** must *necessarily* start with unspecific terms, in order to start to bridge the so-called **semantic gap**.

We start by looking at the *internal* architecture of certain OSD = Object Storage Device (see https://en.wikipedia.org/wiki/Object_storage) implementations. Some publications are treating them more or less as black boxes (e.g. as abstract interfaces). Certain people are selling this as an advantage.

However, we will check this here. Thus we need to take a closer look at the *internal* sub-architecture of certain OSD implementations:



The crucial point is: several OSD implementations are internally using **filesystems** for creating the object abstraction.

Details 3.9: **OSD implementation strategies**

For implementors, filesystems seem to be a tempting a shortcut strategy. Implementing their own object store functionality on top of block devices, which could easily take some years or decades until mature enough for production use. Linus Torvalds, for example, is measuring the maturity cycles of filesystem implementations in units of decades, not in years. Pure object stores would need to solve similar fundamental problems, like fragmentation problems, which is a science in itself. Thus existing kernel-level filesystem implementations are often just re-used for OSDs. They seem to be already there, "for free".

However, at architectural level, they are *not* for free. They are violating Dijkstra's layering rules by causing *regressions*.

At abstract functionality level: passive objects, and even some associated *rich metadata*, are more or less nothing else but **restricted files**, optionally augmented with POSIX $EAs = Extended Attributes^{b}$.

- Object IDs can be **trivially mapped**^c to filenames / pathnames. At abstract functionality level, there is almost no difference between pathnames and object IDs, with the exception that pathnames are more general, e.g. by allowing deep nesting into subfolders.
- Newer versions of certain Linux-based filesystems can even automatically generate random object keys, and even atomically (= free of race conditions when executed concurrently). Example: supply the option O_TMPFILE to open(), followed by linkat().
- While filesystems are translating file IDs = pathnames into **file handles** before further operations can be carried out, object stores are typically skipping this intermediate step from a user's viewpoint. The user needs to supply the **object ID** for *any* operation.

In the implementation, this can lead to considerable **runtime overhead**, because ID lookup functionality similar to **open()** has to be re-executed for each operation. In contrast, valid file handles are *directly* referring to the relevant kernel objects in RAM, without need to search for a filename again. Extreme example:

consider the total runtime overhead by repeatedly appending 1 byte to an object in a loop.

- Consequently, certain file operations associated with file handles are missing in pure object stores, such as lseek(), as well as many other operations.
- Concurrency functionality of a POSIX-compliant difference is much more elaborated than actually needed by an object store. Examples: fine-grained locking operations like flock() are typically not needed in pure object stores. The rename() operation, including its side effects onto concurrency, would even contradict to the fundamental idea of immutable object IDs.
- Shared memory functionality. Filesystems need to support mmap() and relatives. This is inevitable in modern kernels like Linux, for hardware MMU-supported execution of processes, employing the COW = Copy On Write strategy. See fork() and execve() syscalls, and their relatives. In general, shared memory can be used by several processes concurrently, and on sparse files. Filesystem implementors need to spend a considerable fraction of their total effort on this. Concurrency on shared memory, together with SMP plus NUMA scalability to a contemporary degree, is what makes implementation really hard, and why there are only relatively few people in the world mastering this art. As a responsible manager, please compare with Dijkstra's remarks on required skill levels for serious OS work.

Object stores are typically lacking shared memory functionalities completely. Thus they are not suited as a *core component* of a modern OS.

In comparison, creating a different interface for an *already existing* subfunctionality, and optionally adding some metadata harvesters and filters, is requiring lower skills and effort.

• Several less-used functionalities, like hardlinks etc.

fRoughly, computer science students should be able to do that after a 1 semester OS course.

Obviously, these functionalities are lost at the object layer and/or latest at the exports interface. Thus we have identified a Dijkstra regression.

As explained in the detail box: **trivial differences** in an interface, such as usage of intermediate file handles / or not, or near-trivial **representation** variants like pathnames vs object IDs, are no valid⁶ arguments for claiming differences in the *abstract functionality* in the

^aLinux kernel implementations of file systems need typically at least 10 years, if not 20 years to be considered "mature" enough for mass production on billions of inodes. Search the internet for remarks from Linus Torvalds.

bPosix EAs = Extended Attributes implementations as provided by classical filesystems are providing roughly the same functionalities as passive augmented object metadata. Even active metadata is possible, e.g. by separate processes run by metadata indexing tools like Akonadi or miner or baloo. With such a standard addendum, classical filesystems can also be used for providing active functionality.

^cExample: random hex key 0123456789ABCDEF can be trivially mapped to a path /objectstore/0123/4567/89ABCDEF in an easily reversible way (bijective mapping)

^dPOSIX requires **strict consistency** for many operations, while weaker consistency models are often sufficient (but not required) for object stores.

^eYears ago, certain advocates of object stores have claimed that filesystems would be superseded by object stores / OSDs in future. This is unrealistic, due to the lack of mentioned basic functionalities. When missing functionality would be added to object stores, they would turn into filesystems, or into so-called "hybrid systems". Consequently, there is no clue in claiming that object stores are forming a fundamental base for operating systems. They are essentially just a special case, optionally augmented with some active functionality, which in turn should be attributed to a separate layer, independently from filesystems or object stores.

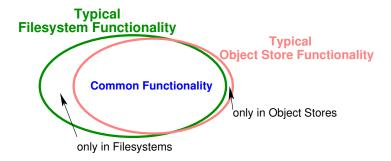
⁶Arguing with trivial syscall combinations or trivial parameter passing can be observed sometimes. As a responsible manager, you should draw another conclusion: someone arguing this way is likely fighting for a particular **political interest** in an **unfair** manner, and/or possibly demonstrating a **poor skill level**.

sense of Dijkstra.

Manager Hint 3.14: Real functionality behind object stores

Conclusion: passive object stores are approximately nothing else but a special case of fileystems.

Here is the picture from section What is an Object Store once again:



Now let us look at some *active* functionality of some object stores, such as automatic collection of **rich metadata**, or filtering functionality on top of them: are suchalike functionalities *really specific* for object stores?

There is a clear answer: NO.

Example 3.5: Active Functionality in Linux on top of Filesystems

For example, Akonadi, miner, baloo, and similar standard Linux tools (and several multimedia frameworks like gstreamer) are indexing the EXIF metadata of images, or metadata of mp3 songs, videos, etc, residing in a classical filesystem.

Do not draw wrong conclusions from the fact that the classical Unix Philosophy (see https://en.wikipedia.org/wiki/Unix_philosophy) has a long tradition of **decomposing** functionality into **separate layers**, such as the distinction between passive filesystems and active metadata indexing. When some object advocates are merging these separate layers into one, and/or **presenting** some **impressive slides**, this is not an advantage. In contrary, there are disadvantages like hidden cartesian product multiplications occurring at (nested) architecture level, and possibly also in implementations.

Manager Hint 3.15: Real implementation value of $OSDs \implies business value$

For responsibles: when certain advocates are claiming that functionality mergers, such as more or less **trivial combinations** of filesystem sub-functionality with some metadata harvesters, are constituting some new product, be **cautious**. It is about *your* **money**, or about your company's money.

While it might be a "new" product from the perspective of end customers, you should **check** the **technical effort** for "implementing" the "new" functionality. There are cases where more than 90% functionality is already there. When it is from OpenSource, do not pay a lot of money for some more or less trivial adaptors.

When more than 95% of functionality is already there for free, beware of costly blown-up architectural ill-designs, such as $O(n^2)$ client-server BigCluster architectures.



Dijkstra's layering rules can be used as tools for analyzing this, and for discovery

of **technical debt** by unfortunate layering, causing further cost and trouble in the long term.

When augmented metadata functionality is present (whether actively or passively), it should *not* be viewed as an integral part of object stores, but as an *optional addendum*.

Reason: **rich metadata is conceptually independent** from both filesystems and object stores.

You may wonder what is the *damage* caused by Dijkstra regressions at object stores.

We now look at a certain *mis-use* of object stores, which has been unfortunately advocated by object store advocates several years ago. Some advocates appear to have learned from bad experiences with suchalike setups (see examples in section Explanations from DSM and WorkingSet Theory), no longer propagating suchalike mis-uses anymore, but to focus on more appropriate use cases for *native* object stores instead.

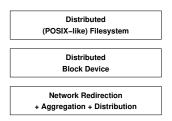
We continue by looking at the *client part* of distributed block devices / distributed filesystems on top of OSDs, and/or on top of distributed object stores, or similar.

In general, POSIX-like semantics are not necessarily needed for each and every use case. See section Architectural Properties of Cloud Storage for some examples where POSIX or transactional databases are typically really needed. Examples for unneeded POSIX are "simpler" or "less critical" use cases, like (parts of and/or native) Docker / Kubernetes applications etc, e.g. for developers or similar customers.

Filesystem-like functionality typically needed by developers (and their users) are for example "directory-alike" **index functionality** on **file names** or **object names**, or similar. *Full* POSIX semantics is typically only required when a certain **parallelism degree** must be delivered, while certain types of **race conditions** must be *hidden* from the end user.

Strict Consistency is a *subset* of POSIX, and may remain critical by some *weaker* use cases like backends for DropBox & co, or by some non-POSIX-like use cases e.g. like banking or stock exchange marketplaces etc. Do *not misinterpret* the following picture where (POSIX-like) is written in parentheses. The parantheses do *not imply* that Strict Consistency can be dropped. See section Architectural Properties of Cloud Storage.

We start the next example picture with a more elaborate filesystem semantics on top of pure object stores. The following example would require POSIX compliance⁷ for some top-level applications like Apache webhosting with ssh access, while some other applications would't require it necessarily:



It should catch your eyes that both block-device and filesystem functionality is re-appearing once again, although it had been already implemented at OSD level. Obviously, there are two more Dijkstra regressions.

Do not over-stress the fact that now we are creating distributed block-devices, or distributed filesystems in place of local ones. This does not imply that a BigCluster architecture is needed on top an $O(n^2)$ storage network, or that **random replication** inducing further problems and serious reliability problems (see section Reliability Arguments from Architecture) is needed. There are near-trivial alternatives at architecture level, see Variants of Sharding.

⁷1&1 Ionos has made the experience that a near POSIX-compliant filesystem called nfs did not work correctly, causing customer complaints, because it is not fully POSIX-compliant.

There is another (fourth) Dijkstra regression in further sub-layers, not depicted here. Distributed block devices are typically storing 4k sectors or similar⁸ fixed-size entities in the object store, although objects are capable of varying sizes. Thus objects and their *dynamic key indirection mechanisms* are "misused" for a restricted use case where array-like virtual data structures would be sufficient. When some petabytes of block device data are created in such a way, a massive overhead⁹ is induced.

As explained in section Architectural Properties of Cloud Storage, do not place Strictly Consistent filesystems and/or object stores on top of Eventually Consistent object stores. Suchalike is very dangerous at risk level. Even when you would have the time (measured in decades) and the money and the top-grade developer skills to get this implemented and tested for enterprise grade and rolled out to operations, you could be investing into a Dijkstra regression. Other aspects are in section Potentially Negative Example: layering directory-alike structures on top of billions of eventually consistent objects.

Manager Hint 3.16:

Some damages caused (or at least *supported*) by Dijkstra regressions:

- **Risk** from ill-belief that Eventually Consistent would be sufficient for a certain use case, and/or **risk** from stacking Strictly Consistent (hidden) sub-systems on top of other Eventually Consistent (hidden) sub-systems.
- Increased invest. Further reasons like doubled effort are explained in section Cost Arguments from Architecture.
- Increased operational cost, both manpower and electrical power. Example: certain Ceph OSD implementations have been estimated as roughly consuming 1 GHz CPU power and 1 GB RAM per spindle. Even when newer versions are implemented somewhat more efficiently, there remains architectural Dijkstra overhead as explained above.
- Decreased reliability / increased risk, simply caused by additional complexity introduced by Dijkstra regressions. Further reasons are explained in section Reliability Arguments from Architecture.
- Decreased total performance, simply induced by regression overhead. Some more reasons can be found in sections Explanations from DSM and WorkingSet Theory and Performance Arguments from Architecture.
- Limited scalability as explained in sections Scalability Arguments from Architecture and Explanations from DSM and WorkingSet Theory is further worsened by Dijkstra regressions.

3.5.2. Positive Example: ShaHoLin storage + application stack

ShaHoLin = Shared Hosting Linux at 1&1 Ionos. It is a **managed product**, i.e. the sysadmins can login anywhere as **root**. Notice that this has some influence at the architecture. In general, layers dealing with *unmanaged products* need to be constructed somewhat differently.

ShaHoLin's architecture does not suffer from Dijkstra regressions, since each layer is adding new functionality, which is also available at higher layers, or at least provides functionality.

⁸Mapping of multiple 4k sectors onto a smaller number of bigger objects (e.g. 128k) opens up another tradeoff, called false sharing. This can lead to serious performance degradation of highly random workloads.

⁹For example, an xfs inode has a typical size of 256 bytes. When each 4k sector of a distributed block device is stored as 1 object in an xfs filesystem consuming 1 inode, there is not only noticable space overhead. In addition, random access by large application workingsets will need at least two seeks in total (inode + sector content). Disregarding caching effects, this just doubles the needed worst-case IOPS. When taking the lookup fuctionality into account, the picture will worsen once again.

Because of this, and by using a scalability principle called Sharding (see sections Definition of Sharding and Variants of Sharding), architectural properties are close to optimal.

Details 3.10: ShaHoLin Layering

The following bottom-up description explains some granularity considerations at each layer:

- 1. Hardware-based RAID-6, with an internal sub-architecture based on SAS networking^a. The newest LSI-based chip generation supports 8 GB fast BBU cache, which has RAM speed. Depending on the number of disks, this creates one big block device per RAID set. Current dimensioning (2019) is between ≈15 TB on 10 fast spindles in a small pizza box, and 48 large-capacity slower spindles with a total capacity of ≈300 TB, spread over 3 RAID sets. This is somewhat conservative; with current technology higher capacity would be possible, at the cost of lower IOPS.
- 2. LVM = Logical Volume Management. This is provided by the dm = device mapper infrastructure of the Linux kernel, and by the standard LVM2 userspace tools. It is sub-divided into the following sub-layers:
 - a) PV = Physical Volumes, one per RAID set, with practically the same size / granularity.
 - b) VG = Volume Group. All PVs \cong RAID sets are merged into one local storage pool. Typical sizes are between 15 and 300 TB, depending on hardware class. Very old hardware may have only ≈ 3 TB, but these machines should go EOL soon.
 - c) LV = Logical Volumes, one per VM \cong LXC container instance. Typical sizes are between ≈ 300 GB and ≈ 40 TB. When necessary, the size can be dynamically increased during runtime. Typical number of LVs per physical machine (also called **hypervisor**) is between 3 and 14 (or exceptionally only 1 on very small old hardware).

The number of LVs per hypervisor can change during operations by moving around some LVs \cong VMs \cong LXC containers via Football (see football-user-manual.pdf). This is used for multiple purposes, such as decommissioning of old hardware, or load balancing, or for physical reorganizations, e.g. defragmentation of racks in some of the datacenters.

- 3. Replication layer for achieving geo-redundancy (see sections What is Geo-Redundancy and Fundamental Requirements for Geo-Redundancy) using the OpenSource project MARS (see https://github.com/schoebel/mars/docu/mars-user-manual.pdf). MARS is the base for planned handover, and for unplanned failover. Each LV can be switched over individually (ability for butterfly, see Flexibility of Handover / Failover Granularities). In addition to geo-redundancy, MARS provides the base for LV migration operations via Football (see https://github.com/schoebel/mars/docu/football-user-manual.pdf). The number of replicas is typically between 2 and 4, where higher replication degrees are only used temporarily, e.g. during a migration, or for compensation of near-defective / unreliable hardware instances.
- 4. Filesystem layer, typically xfs mounted locally^b. This layer is extremely important for getting the granularities right: typically, each xfs instance contains several millions of customer inodes and/or files. In some cases, the number can climb up to several tenths of millions. Reason: shared webhosting has to deal with myriads of extremely small customer files, intermixed with a lower number of bigger files, up to terabytes in a handful of scarce corner cases.
- 5. LXC containers \cong VMs. Each of them has a publicly visible customer IP address, which is shared by all of its customers (typically a few hundrets up to several

tenthousands per container). Upon primary handover / failover, this IP is handed over to the sister datacenter via BGP = Border Gateway Protocol. Upon Football migrations, this IP is also retained, but just automatically routed to a different physical network segment.

- 6. Application layer. Here are only some important highlights:
 - a) Apache, spawning PHP via suexec. One Apache instance per LXC container is typically sufficient for serving thousands or tenthousands of customers.

Some surprising detail: fastcgi is deliberately not used at the moment, because security / user isolation is considered much more important than a few permille(!) of performance gain by saving a few fork() + execve() system calls. While the Linux kernel is highly optimized for them, typical PHP applications like Wordpress are poorly optimized, for example by clueless runtime inclusion of ≈ 120 PHP include files, cluelessly repeated for each and every PHP request. Even when OpCache is enabled, this costs much more than any potential savings by fastcgi.

b) EhB = Enhanced Backup. This is a 1&1-specific proprietary solution, supporting a grand total of ≈10 billions of inodes. It is also organized via the Sharding principle, but based on a different granularity. In order to parallelize daily incremental-forever backups, several measures are taken. Among others, customer homedirectories are grouped into 49 subdirectories called *hashes* in 1&1-slang. Both backups and restores may run in parallel, independently for each hash, and distributed over multiple shards. Hashes are thus forming an intermediate granularity between xfs instances, and a grand total of ≈9 millions of customer home directories.

3.5.3. Negative Example: Inappropriate Replication Layering

Several people have independently tried to use MARS within VMs. This may look like a reasonable idea, but has a number of disadvantages:

- 1. It contradicts to Dijkstra's layering rules.
- 2. It ignores the operational recommendations for MARS.

VM replication and Dijkstra. Please be aware that Dijkstra's layering is not a restriction of MARS, but a fundamental issue for *any* kind of replication mechanism.

In general, creation of a **separate replication layer at bare metal** is the strongly recommended solution by Dijkstra, e.g. using dedicated storage boxes, or directly replicating at hypervisor hardware when using local storage (e.g. at ShaHoLin).

Dijkstra's layering rules are *implying* that an actively running VM can never replicate *itself* into *another* VM, at least not its entire¹⁰ internal state. Trying to do so would lead to an **endless nesting recursion**¹¹ of runtime state. Dijkstra's rules are clearly forbidding

^aCertain advocates are overlooking the fact that SAS busses are a small network, just using the SAS protocol in place of TCP/IP. When necessary, the SAS network can be dynamically extended, e.g. by addition of external enclosures.

^bOnly on a few old machines, which are shortly before EOL, /dev/mars/vm_name is exported via iSCSI and imported into some near-diskless clients. This is an old architectural model, showing worse reliability (more components which can fail), and higher cost (more hardware, more power, more rackspace, etc). Due to iSCSI, IOPS are much worse than with pure LocalStorage. Contrary to some old belief, it is not much more flexible. The ability for butterfly is already sufficient for rare exceptional overload situations, or for sporadic hardware failures. Since Football also works on the old iSCSI-based architecture, load balancing etc does not need to be done via iSCSI.

¹⁰Being unable to replicate the *entire* VM state is also a violation of the blackbox principle.

¹¹A replicator replicating itself would change the state of the VM by its replication activity, triggering another replication, which in turn would trigger another replication, and so on.

3. Architectural Principles and Properties

cyclic layering. Therefore, replication must always be considered as a *separate* layer, and not intermixed with other layers.

This isn't specific for MARS and its heavy statekeeping in /mars. Dijkstra's rules also apply to any other replication system.

In addition to formal layering rules, resource management can easily become a hell when based on virtual resources instead of on physical ones.

Another outbreak of the hell will happen on highly over-provisioned VM farms when masses of VMs are starting their (geo-redundant) **recovery phase** after a disaster (see section Fundamental Requirements for Geo-Redundancy) all in parallel¹². This is not limited to DRBD or MARS full-sync, it is also a problem for any other replication system trying to be operated in overprovisioned VM environments. Hypervisor-level sysadmins have no control over internals of external customer VMs, and thus cannot temporarily suspend the massive IO and network traffic. Limiting the IO is no good solution, since it will also sacrifice ordinary application performance. Simply do replication right, by implementing it at the right layer of the Dijkstra hierarchy.

Operational environment conditions for MARS. With respect to MARS: not only for performance reasons and for resource allocation reasons, MARS is *explicitly* constructed for running on bare metal $solely^{13}$. A single storage-level or hypervisor-level MARS instance can *share* a single /mars filesystem instance for multiple resources, while a multitude of per-VM /mars instances would induce a waste of storage space by *factors*. See also description of hardware requirements in mars-user-manual.pdf.

Sysadmin Perspective.

Example 3.6: Why Replication inside of VMs is a $Bad\ Idea^{TM}$

I never heard of anyone who tried to use DRBD productively inside of VMs. Apparently, sysadmins understand that this would be a bad idea, worsening performance over-proportionally and $unpredictably^a$, since the passive side would have to react in realtime, and for each single IO request. People seem to understand that realtime behaviour cannot be expected from ordinary VMs. Often they already had a bad experience, such as huge performance differences between para-virtualized device drivers and physical hardware drivers, both running on so-called "virtual hardware b". Sometimes, the latter cannot run $reliably^c$ under KVM/qemu, other than for non-critical or minor workstation loads. Even then, they often work as a CPU burner.

For unknown reasons, a few people seem to $expect^d$ that MARS would be able to work miracles there.

User Perspective.

^aTheoretical foundation: queueing theory. VMs are introducing *several* queues into workloads, which did not exist without them. In addition, it becomes impossible to guarantee a maximum service time.

^bThe term "virtual hardware" is a contradiction in itself. It simply isn't hardware at all. Hardware is something which creates an "Outch" when falling down onto your feet.

 $[^]c\mathrm{Standard}$ problem: missed interrupts, or interrupts not delivered in-time.

 $[^]d$ From a management perspective, this looks like a broken expectation management.

 $^{^{12}}$ In contrast, a single /mars instance at storage or hypervisor layer will *automatically* limit the sync parallelism degree to some reasonable value. In addition, sync is easily controllable by sysadmins.

¹³A minor exception is functional component testing inside of KVM (as opposed to end-to-end system testing, aka integration testing, and as opposed to non-functional testing). This can be done inside of KVM, provided that /dev/mars/mydata is not used for further sub-virtualization (except lightweight containers like Docker & co), and only for non-critical test loads.

Details 3.11: End users messing around with IPs

I don't know of any virtualization platform where ordinary VM users can easily configure and use BGP themselves. Therefore, geo-redundant replication setups under VMs would lack location transparency, and provide a crippled user experience.

Leaving geo-replication and BGP handover to be managed by end users would be a bad idea. Apart from skills and from a management hell to be mastered by end users, it would be a waste of IP addresses. When external VM customers would need to control BGP themselves, at least 3 public IP addresses would be needed: each of both non-location-transparent VMs running in parallel would require at least 1 public IP for external ssh access etc, which is 2 in total, and a third public IP for BGP handover, carrying the workload traffic. Notice that public IPv4 addresses are a scarce resource.

A good virtualization platform must provide **full location transparency** of the VMs, without user intervention. Only a single public IP per VM is then required, which automatically follows the current geo-location of *the* single per-user¹⁴ VM instance running at the same time. This is already standard for local VM handover in the same datacenter. No serious VM user would accept manual IP renumbering work, or responsibility for routing changes, when his VM is suddenly running on a different hypervisor, just because another customer used some more RAM, or because some hardware went defective. For unknown reasons, a few people are however *expecting* ¹⁵ a similar effort and similar skills from their (internal or external) VM customers as soon as geo-redundancy comes into play.

BGP or a sister protocol is a $must^{16}$ for geo-redundant VMs. It should be automatically controlled by the storage or by the hypervisor layer, instead of by end users. When storage and hypervisors are anyway managed by sysadmins, users should not notice where their VM is currently running (see What is Location Transparency). In addition, managed geo-control may become a sold feature. Customers can then trigger automatic handover of the geo-location with a single click (provided that both locations are healthy).

Management Perspective.

Details 3.12: OPEX Cost Savings by Managed Geo-Location Transparency

When using a geo-redundant RemoteSharding or FlexibleSharding model, passiveside hypervisors do not carry any workload. Thus they may be powered off, until they are needed again. Only the corresponding passive storage boxes need to remain powered all the time.

However, this can only work when managed geo-location transparency is implemented. Otherwise, end users would get a pair of VMs instead of a single VM, running all the time, in order to be able to manage geo-redundancy themselves.

Manager Hint 3.17: Manager Briefing

Never accept a proposal to use MARS or any other replication system inside of VMs. **Insist on fully managed geo-location transparency** from the viewpoint of VM users. It is even **considerably cheaper** at OPEX, since unnecessary doubling of the

¹⁴At the passive / secondary side, only the LV replica is updated. No VM is started there. Thus no additional VM is requiring CPU and RAM resources. In contrast, 2 non-location-transparent VMs responsible for replication would essentially **double the necessary compute resources**. In addition, total disk space allocation for multiple /mars instances instead of a shared one would be much higher. All of these would result in a **massive cost increase**.

 $^{^{15}\}mathrm{From}$ a management perspective, this looks like a broken expectation management.

¹⁶The 1&1 Ionos ShaHoLin setup (see section Positive Example: ShaHoLin storage + application stack) is a striking example that BGP and its control by hypervisors is possible in large scale.

number of concurrently running VM instances is avoided.

Do not call any VM system "geo-redundant" if it misses this simple standard requirement. It should not require any political discussions at all (since local location transparency is standard at local VM farms for decades).

Managed BGP makes you independent from the OS running inside of VMs. For example, Windows guests will become geo-redundant without modification.

3.5.4. Potentially Negative Example: layering directory-alike structures on top of billions of eventually consistent objects

The following example is about a *potentially planned* system, which *could* be deducable from Dijkstra and/or contemporary belief. We are *not discussing* direct violations¹⁷ of Disjtra's rules (which are discussed e.g. in section Negative Example: object store implementations mis-used as backend for block devices / directory or pointer structures / POSIX filesystems), but here we discuss a *potential misinterpretation* of Dijkstra by ignoring some important **non-functional properties**.

When directory structures are implemented straight-forward on top of object stores for billions of objects, there will be a risk from fundamental problems which are known by filesystem and database implementers and their experienced architects, provided they also know the **Theory of Databases** and/or the **Theory of Filesystems** as published in the traditional research field about filesystems and databases. For example, a huge bulk of academic research activity was historically invested into OODB = Object Oriented DataBases, while contemporary implementations like Kassandra & co are typically contradicting to (or ignoring) some of their results. Another huge bulk can be found in traditional VLDB = Very Large DataBases.

The following explanation is referring to *very big* eventually consistent object stores (see section What is an Object Store), independently from local vs distributed types of object stores.

What is one of the important fundamental problems of directory-alike data structures (among a long list of other fundamental problems to be solved)?

Situation: data structures are living **inside of objects** which contain **pointers or references to other objects**. These may also contain some more pointers or references to further objects, in a *transitive* manner.

Typical userspace programmers will not notice a problem here. For example, Java enthusiasts or Python enthusiasts are using references all the time, but they are using their pointers in the *virtual address space* of a **userspace process**. These processes are typically *much smaller* than billions of objects. In practice, their relatively few long-living objects are stored either in

- (a) databases, or
- (b) in POSIX-aware local filesystems plus some object-oriented import / export layers.

Result: these programmers will likely confirm that they (almost) never have seen a *fundamental* problem caused by their **persistence model** (a) or (b) where some of their relatively few objects are living for a *longer* time than their userspace processes are typically living.

Why does such a relatively small object pointer structure typically work in practice, at least when using (a) or (b) (with few exceptions)?

Details 3.13: Hints for Risk Reduction

- (a) Traditional databases are following the well-known $\mathbf{ACID} = \mathbf{A}$ tomicity + \mathbf{C} onsistency + \mathbf{I} solation + \mathbf{D} urability principle. There is an easily usable \mathbf{commit} operation which ensures this by definition.
- (b) POSIX filesystems are lacking the I = I solution property, but they can typically

¹⁷In general, (distributed) object stores *can* be constructed without major violations of Dijktra's rules. However, some contemporary implementations *may* have some problems in this area, see section Negative Example: object store implementations mis-used as backend for block devices / directory or pointer structures / POSIX filesystems. Important: Distributed Systems (aka loosely coupled systems) are much more complicated to program and operate than tightly coupled systems.

provide sufficient $\mathbf{A} = \mathbf{A}$ tomicity + $\mathbf{C} = \mathbf{C}$ onsistency + $\mathbf{D} = \mathbf{D}$ urability properties for important use cases.

Reason: some ACID databases must be able to run on top of some classical filesystems. Thus some members of the OS = Operating System community were traditionally supporting the needs of some members of the database community (and some old computer science members were even members of both communities in the good old times). More details can be found in the old literature.

Now comes the 1 million € or \$ question:

(c) What is the problem if you want to reliably store pointer-like or other referential structures in millions or billions of eventually consistent objects, containing pointers or references to other eventually consistent objects?

We leave the answer to this question as an *exercise* to the reader. Hint: large parts of a correct answer are already mentioned above.

Another fact is also important: by definition, true "eventually consistent" does deliberately not provide (or omit for performance reasons) POSIX-like semantics and/or POSIX operations like global sync() or their weaker sisters fsync() or msync(), at least for each client instance (which is often equivalent to "in the whole cluster"), and at least by default.

Manager Hint 3.18: Required Skills for Projects using References on top of Eventually Consistent Object Stores

Do **not** accept important enterprise-level projects which place **masses** of complex pointer or reference structures on top of **eventually consistent object** stores. You may become confronted with some of the following *potential problems*:

- Dangling Pointers, also called Referential Integrity in databases (references to non-existing or lost or even *wrong* objects, potentially belonging to other customers, thus breaching privacy / security / isolation / etc).
- **Dangling Objects** (unused / unreachable objects forgotten to free, filling up your storage space over time).
- False Sharing problems.
- Endless Loops / Cycles in long reference chains.
- When active-active parallel writes to logically shared data in distributed object stores are possible: beware of split brain (see CAP theorem) and/or some necessary locking (e.g. usage of distributed lock managers) leading to systematic deadlocks and/or Transaction Aborts similar to OODBs, see also Transaction Theory in the database literature. Notice that Distributed COW = Copy on Writes may correspond to some known transactional abort behaviour of MVDB = MultiVersion DataBases, even when not distributed, also described in the literature on Transaction Theory. There are known solutions, but they may increase the total effort for reaching certain SLAs.
- Further classical problems from the old database and filesystem literature, like unexpected data loss requiring an *equivalent* of **database recovery** and/or fsck. Beware of running suchalike on some billions of objects in a BigCluster shared **pool**. Notice that sharding architectures are requiring less effort, because there is no **error propagation** between relatively small pools.

Exception: under certain circumstances, you *might* accept such a project proposal when your staff has the **proven skills** and **experiences with** (a) writing and maintaining an **ACID** database, or (b) writing and maintaining at least a *journalling(!)* filesystem.

If so, insist on an acceptable **project plan** with appropriate **fallback strategies**, and on competitive TCO. There may be further requirements from company level, such as geo-redundancy, typically imposing further conditions and implying **serious pitfalls** (cf section Fundamental Requirements for Geo-Redundancy).

3.6. Granularity at Architecture

There are several alternative implementation technologies for (cloud) storage systems. They can be classified according to the granularity of their basic transfer units.

3.6.1. Granularities for Achieving Strict Consistency

End users are always expecting **strict consistency**¹⁸ from a storage system. Whenever they are "saving" several "things" to a (cloud) storage system in a particular order, they are expecting to always retrieve the *newest* version of each of them, afterwards.

Anyone who claims that "eventually consistent" & co would be sufficient for end users: beware of **reputation problems**, e.g. articles in **test magazines** / postings in **social media** / **shitstorms** / etc. We are talking about expectations from end-user customers. The **customer** is king and thus decides on your success!

Consequences at technical level: here are the most important architectural differences between object-based storages and LV-based (Logical Volume) storages, provided that you want to cover comparable use cases:

Strict Consistency required	Objects	LVs
Granularity	small (typically KiB)	huge (several TiB)
Number of instances	very high	low to medium
Native consistency model	weak	strict
Typical access	random keys	named
Update in place	no / yes	yes
Resize during operation	no / yes	yes
Object support	native	on top of
LV support	on top of	native
Filesystem support	on top of	on top of
Scalable	at cluster	both cluster and grid
Location distances	per datacenter / on campus	long distances possible
Centralized pool management	per cluster	Football uniting clusters
Easy sharding support	cumbersome	yes

As explained in sections Potentially Negative Example: layering directory-alike structures on top of billions of eventually consistent objects and Reliability Arguments from Architecture and Explanations from DSM and WorkingSet Theory, there are known problems with object storage's consistency model when higher aggregates like LVs or filesystems are requiring strict consistency, but are built on top of objects which are only eventually consistent due to their inherent nature.

¹⁸For an overview of consisteny models, see https://en.wikipedia.org/wiki/Consistency_model. While strict consistency is the most "natural" one as expected by humans, most other models are only of academic interest.

3.6.2. Granularity for Achieving Eventually Consistent

This section is *not* about expectations from end users. It is about implementation-specific **weak consistency models**, such as **eventually consistent**, see https://en.wikipedia.org/wiki/Consistency_model#Eventual_consistency, or several other weak consistency models and their variants.

The following table reflects use cases for "native" object storage, where eventually consistent (or similar) is sufficient, or at least *claimed* to be sufficient:

Eventually Consistent sufficient	Objects	LVs
Granularity	medium (1 object = 1 file)	huge (several TiB)
Number of instances	medium to very high	low to medium
Typical access	random keys	named + random
Update in place	possible, less common	yes
Object support	native	on top of
Scalable	at cluster	both cluster and grid
Location distances	per datacenter / on campus	long distances possible
Typical operation mode	active - active	active - passive
Centralized pool management	per (big) cluster	Football uniting clusters
Easy sharding support	possible but expensive	yes

3.7. Flexibility of Handover / Failover Granularities

This section is also relevant for **networking departments** and their **management** in a bigger enterprise.

There are two important properties of replication handover / failover:

- 1. **Timely behaviour**: how fast can it be done?
- 2. What is the **granularity**: which are the items that can be switched?
- 3. Physical **distance**: both geo-redundancy (see section What is Geo-Redundancy) and cross-datacenter replication, even when the latter is only over short distances, are requiring different **network support** than simple handover / failover in the same rack.

All of these aspects are only reasonable to implement via Location Transparency. Location Transparency has been introduced in section What is Location Transparency. Here we look into some details how to implement it.

3.7.1. Where to implement Location Transparency

Details 3.14: Where location transparency makes sense or not

In general, it is not necessary to implement location transparency *everywhere*, for each and every single component / subsystem. The art of system architecture consists of knowing

- 1. where it is needed,
- 2. where it is beneficial for future growth / future reqirements in multiple dimensions,
- 3. where it is (or will be) too expensive to pay off in the mid-term future, using current technology, but nevertheless *cheap provisions for its later introduction* can be prepared, and
- 4. where its lack can be easily (or even *trivially*) compensated by location transparency at another layer, such that a particular component does not need to be constructed with location transparency, but nevertheless the *overall system* is sufficiently location transparent, and

3. Architectural Principles and Properties

- 5. when there are multiple choices *where* to implement it, knowing which will be the best one for a family of use cases, and finally
- 6. how to implement it. For example, a common misconception is to believe that storage must always reside at a storage network. Football (see football-user-manual.pdf) demonstrates that sufficient^a location transparency can be achieved on top of local storage, while expensive and performance-eating dedicated storage networks^b are not generally necessary for achieving location transparency.

In the definition of Cloud Storage in section Architectural Properties of Cloud Storage, the requirement "act as one" is *implying* some appropriate type of location transparency of the resources.

Manager Hint 3.19:

Consequence: any system not sufficiently implementing location transparency of the customer's resources (visible layer from outside) should not be called "Cloud Storage" or a "Cloud Product" when location transparency is not sufficient from the viewpoint of customers.

In the rest of this section, we concertate on cross-datacenter replication scenarios, including geo-redundancy.

3.7.2. Granularity of Cross-Datacenter and Geo-Redundant Handover / Failover

Typical management buzzwords like DR = Disaster Recovery or CDP = Continuous Data Protection are neglecting the *granularity* of the data units to be protected by replication, and the ability for quick service¹⁹ handover due to **maintenance** reasons such as power supply maintenance. The following table explains some differences when granularity aspects like replication at physical volume (PV) aka physical disk level versus logical volume (LV) resp filesystem level are taken into account:

^aThere could be arguments that Football's background migrations might be too slow or might take too long for certain use cases. Notice that BigCluster also needs data migration during operations, e.g. upon replacement of physical disks. When the FlexibleSharding model (see section FlexibleSharding) is combined with Football, it provides practically the same timescale and flexibility than BigCluster.

^b Anyway, realtime storage networks cannot span long distances. Thus they are not suitable for achieving location transparency in a geo-redundant setup.

¹⁹In the table, "Backup" means that only the data is replicated into a different datacenter. In difference, "Replication" means that both the data and the necessary compute resources are available in two datacenters. See also sections What is Backup and What is Replication.

Method	Disadvantages	Advantages	
Backup at FS level	no real data consistency	logical copy	
	no handover / failover		
	no load balancing		
	no CDP / high MTTR		
Backup via FS snapshots	handover cumbersome	some point-in-time consistency	
	no real load balancing		
	medium to high MTTR	- logical copy	
	delayed consistency		
Replication at PV granularity	whole clusters switch	easier to setup	
	no load balancing		
	physical copy		
	medium MTTR		
Replication at LV granularity	physical copy	load balancing between LVs	
		easy migration / Football	
		full handover consistency	
		low MTTR	

In order to implement good flexibility of handover / failover, the network infrastructure (as well as other infrastructures) must support it. Here are **levels of flexibility**, in ascending order:

0. (completely inflexible) Statically assigned IP addresses at *each* server and at *both* of 2 datacenters, and in particular for **customer traffic**. This is typical for contemporary backup solutions. As a consequence, any handover / failover attempt would need massive sysadmin work, even if there were enough CPU and RAM power at the target datacenter. Switching whole datacenters or bigger server farms would take days, if not weeks, to manually reconfigure. Consequence: sysadmins will heavily dislike such type of work (acceptance problem of geo-redundancy).

Some people think this can be easily done at DNS level. Just update all of your publicly visible DNS records to point to the new IP addresses. However, DNS updates have serious drawbacks for public internet traffic. Although there exists a field TTL = Time To Live for limiting the caching period of DNS clients, this field is *ignored* by many clients / DNS caches throughout the world. In practice it will take days, if not weeks, until the last client has got the new IP address, even if you try to speed this up by setting a TTL of 1 minute. It simply does not work as expected.

Dynamic routing protocols at AS = Autonomous Systems level are your friend, such as **BGP** = **Border Gateway Protocol**. For any *serious* cross-datacenter scenarios and/or geo-redundancy, it is a **must**. If you don't have the ability for **dynamic routing at the appropriate granularity**, you should better not claim that you are geo-redundant. If handover / failover takes far longer than acceptable by customer expectations / SLAs (typically minutes), you are *not really* geo-redundant from the viewpoint of your customers.

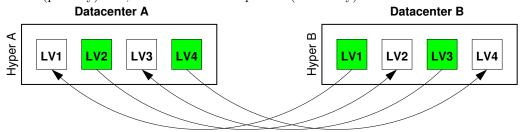
- 1. (inflexible) Manual or semi-automated routing at datacenter uplink level. Here the customer traffic is always routed to the same IP visible from outside, while there is a separate static IP per server for sysadmin ssh access. The customer traffic routing needs to be changed globally for the complete traffic to any of two datacenters, and thus is very inflexible. This model protects only against a full datacenter loss, but almost nothing else. Unfortunately, this model appears very simple to implement, so both staff and chief executive managers are sometimes preferring this "simple" model, although it causes headaches at operational level when really needed.
- 2. (medium flexibility) Dynamic routing of customer traffic at the granularity of building blocks, or even per hypervisor / physical server. When automated appropriately, switchover is a matter of minutes, or even seconds.

Manager Hint 3.20: Requirements for networking

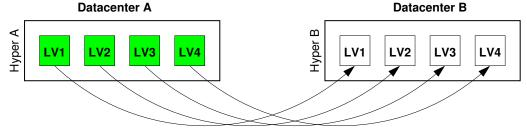
Starting with this level of flexibility, $\mathbf{BGP} = \mathbf{Border}$ Gateway Protocol or similar network protocols are a **must**.

Anyway, when you have the effort of BGP implementation for this level, consider to **do it right from scratch**. Also support the following better levels from the network side of the company.

3. (flexible) Dynamic routing of each VM / LV / resource, individually. This has massive advantages: in case of overload, DDOS attacks, etc, you can quickly load-balance into a so-called **butterfly runtime configuration**: half of your VMs belonging to the same hypervisor is running in datacenter A, while the other half is running in datacenter B. In the following illustration showing one hypervisor per datacenter, green color denotes the active (primary) side, while white means passive (secondary):



During butterfly, each of your hypervisor iron has to carry only *half* of the ordinary workload. For comparison, here is the normal situation where only datacenter A would be active:



In the above butterfly configuration, you have essentially **doubled the available CPU** and RAM power, when compared to the ordinary situation where side B does not carry any application workload. This is a *tremendous* aid for **survival** of certain types of incidents, such as (unhandled²⁰) DDOS attacks.

4. (most flexible) In addition to dynamic routing at VM level, the VMs themselves are location transparent (see section What is Location Transparency). They may transparently migrate to another hypervisor, possibly residing in another building block, or even residing in a different datacenter. In its most general form, the number of replicas may be different for each VM, and may change dynamically, adapting to any needs.

Manager Hint 3.21: Recommended flexibility

The ability for butterfly is relevant at CTO level. It is a massive risk reducer, even at company and at stock exchange value level.

In order to really get it implemented in its best form, CTOs should clearly require

Location Transparency at Application Level

It means that not only your servers, but also your **services** can run in any of more than 1 datacenter, without notice by your customers.

²⁰There is no 100% DDOS protection. Attackers are continuously improving their methods. Catching all types of novel patterns is not possible in general.

The location of your services is no longer a primary key, but a dependent runtime attribute which may change at runtime. Of course, your databases, your dashboards, your monitoring, and other surrounding tools, must also be able to properly deal with location transparency.

Example 3.7: Ability for butterfly

1&1 Ionos ShaHoLin = Shared Hosting Linux has implemented the ability for butterfly via BGP location transparency on thousands of servers, and on several petabytes of data. See Positive Example: ShaHoLin storage + application stack.

Architectures of Cloud Storage / Software Defined Storage

This chapter compares several *architectural* alternatives with each other. In order to not get lost in the jungle of numerous implementations and their features, the description focuses on *architecture* (see section What is Architecture) wherever possible. Nevertheless, principal behaviour of implementations are also discussed.

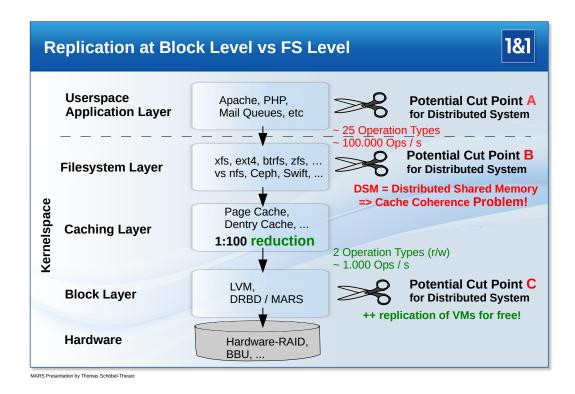
4.1. Performance Arguments from Architecture

4.1.1. Performance Penalties by Choice of Replication Layer

Some people think that replication is easily done at filesystem layer. There exist lots of cluster filesystems and other filesystem-layer solutions which claim to be able to replicate your data, sometimes even over long distances.

Trying to replicate several petabytes of data, or some billions of inodes, is however a much bigger challenge than many people can imagine.

Choosing the wrong layer (see section Layering Rules and their Importance) for mass data replication may get you into trouble. Layer selection is much more important than any load distribution argument as frequently heard from certain advocates. Here is an architectural-level (cf section What is Architecture) explanation why replication at the block layer is more easy and less error prone:



The picture shows the main components of a standalone Unix / Linux system. It conforms to Dijkstra's layering rules explained in section Layering Rules and their Importance.

In the late 1970s / early 1980s, a so-called *Buffer Cache* had been introduced into the architecture of Unix. Today's Linux has refined the concept to various internal caches such as the **Page Cache** (for data) and the **Dentry Cache** (for metadata lookup).

All these caches serve one main purpose¹: they are speeding up your application while reducing the load onto the storage by exploitation of fast RAM. For the vast majority of typical² workstation or server applications, which typically show good **locality of reference**, a well-tuned cache can yield high cache hit ratios, typically 99%. In some cases (as observed in practice) even more than 99.9%.

Now start distributing the system over long distances. There are potential cut points A and B and C^3 .

Cut point A is application specific, and can have advantages because it has knowledge of the application. For example, replication of mail queues can be controlled much more fine-grained than at filesystem or block layer.

Cut points B and C are *generic*, supporting a wide variety of applications, without altering them. Cutting at B means replication at filesystem layer. C means replication at block layer.

When replicating at B, you will notice that the caches are *below* your cut point. Thus you will have to re-implement **distributed caches**, and you will have to **maintain cache coherence**.

Manager Hint 4.1: Distributed vs local caching vs spindle load distribution

In best case, distributed caching can never be any better than local caching (under comparable conditions). In worst case, distributed caching can however drastically slow down performance instead of improving it. The effect is kown in DSM = Distributed Shared Memory research. It is related to thrashing, and may be called distributed thrashing.

Local caching in shared RAM does not suffer from additional distribution effects. In best case, it can yield up to several orders of magnitude of performance (depending on the workingset behaviour of your application workload). The worst case isn't worse than necessary: well-implemented local caches cooperating with the kernel process scheduler can limit some effects of local RAM thrashing, in case they should appear.

In contrast to local shared RAM caching, frequently heard spindle load distribution arguments can only re-distribute the already existing performance of your spindles, but cannot magically "create" new sources of performance out of thin air. Anyway, their potential is only about 1 order of magnitude.

Therefore, invests into local RAM for shared caching by the kernel may easily pay off better than invests into a storage network.

Spindle load distribution can be also achieved via local RAID-10, but typically much cheaper and more performant due to lower distances between the spindles and the application RAM.

Compared to local RAID storage, spindle load distribution over a dedicated realtime storage network is typically *costing* some performance, by introduction of additional latencies and potential bottlenecks (see section Kirchhoff's Law: Suitability of Storage Networks).

When replicating at C, the Linux caches are above your cut point. Thus you will receive much

Another important purpose is **providing** shared memory for syscalls like mmap().

²Of course, there exist some exceptions. For example, capturing 100GBit network traffic in realtime and then writing such a massive data stream to a local disk will not profit from local caching, but is *slowed down* by the overhead of contemporary kernel memory architectures. See for example Christoph Lameter's presentation at LCA2020. In this case, data is never accessed twice, thus the **locality of reference** is at it's worst-case extreme, where caching cannot help *by concept*. At implementation level, a solution is to use Direct IO on big physical memory chunks. Direct IO is designed for bypassing the page cache of the kernel, and can co-exist with other applications utilizing the caches. Suchalike corner-case exceptions are *strengthening* Denning's WorkingSet theory (see section Explanations from DSM and WorkingSet Theory), since the observed behaviour is *predicted* by his theory.

³In theory, there is another cut point D by implementing a generically distributed cache. There exists some academic research on this, but practically usable enterprise-grade implementations are rare and not wide-spread.

less traffic at C, typically already reduced by a factor of 100, or even more. This is much more easy to cope with. *Local* caches and their SMP scaling properties can be implemented much more efficiently than distributed ones. You will also profit from **journalling filesystems** like ext4 or xfs. In contrast, *truly distributed* journalling is typically not available with distributed cluster filesystems.

A potential drawback of block layer replication is that you will be typically limited to active-passive replication. An active-active operation is generally not impossible at block layer (see combinations of DRBD with ocfs2), but less common, and less safe to operate. For example, Linbit does not recommend the active-active mode as supported by DRBD, while the newer MARS feature called "Prosumer Device" can do it also for non-critical or non-performant purposes, but this is also not recommended for block-level coupling of active-active filesystems like ocfs2 when highly loaded, or when any non-predictable split-brain (see unavoidability in section Explanation via CAP Theorem) cannot be easily resolved at higher layers.

This limitation / disrecommendation isn't necessarily caused by the choice of layer. It is simply caused by the **laws of physics**: communication is always limited by the speed of light. A distributed filesystem is essentially nothing else but a persistent $\mathbf{DSM} = \mathbf{Distributed}$ Shared Memory.

Details 4.1: Pitfalls for Managers and Architects

When designing or comparing architectures or implementations, do not skip reading section Explanations from DSM and WorkingSet Theory, even if it looks to you like an "academic" explanation. These explanations are about important reasons for project failures, and explaining why Distributed Systems are generally harder than Local Systems.

Some decades of research on DSM have shown that there exist applications / workloads where the DSM model is *inferior* to the direct communication paradigm. Even in short-distance / cluster scenarios. Long-distance DSM is extremely cumbersome.

Therefore: you simply shouldn't try to solve **short or long-distance communication needs** via communication over shared filesystems. Even simple producer-consumer scenarios (one-way communication) are less performant (e.g. when compared to plain TCP/IP) when it comes to distributed POSIX semantics. There is simply too much **synchronisation overhead at metadata level**.

Manager Hint 4.2:

If you want mixed operations at different locations in parallel: split your data set into disjoint filesystem instances (or database / VM instances, etc). Then you should achieve the ability for butterfly, see section Flexibility of Handover / Failover Granularities.

All you need is careful thought about the appropriate granularity of your data sets (such as well-chosen sets of user homedirectory subtrees, or database sets logically belonging together, etc). An example hierarchy of granularities is described in section Positive Example: ShaHoLin storage + application stack. Further hints can be found in sections Granularity at Architecture and Variants of Sharding.

Sharding (see section Definition of Sharding) implementations like ShaHoLin (see section Positive Example: ShaHoLin storage + application stack) are essentially exploiting the scalability of SMP = Symmetric MultiProcessing, nowadays typically going into saturation around ≈ 100 hardware CPU threads for typical workloads, which is executed by *hardware* inside of your server enclosure. In contrast, DSM-like solutions are trying to distribute your application workload over longer distances, involving relatively slow system software instead of **hardware acceleration**. Therefore, SMP is preferable over DSM wherever possible.

⁴In this context, "truly" means that the POSIX semantics would be always guaranteed cluster-wide, and even in case of partial failures. In practice, some distributed filesystems like NFS don't even obey the POSIX standard *locally* on 1 standalone client. We know of projects which have *failed* right because of this.

Replication at filesystem level is often by single-file granularity. If you have several millions or even billions of inodes, you may easily find yourself in a snakepit. See also Example Failures of Scalability.

Manager Hint 4.3: Conclusion

Active-passive operation over long distances (such as between continents) at block layer is an advantage. It keeps your staff from trying bad / almost impossible things, like DSM = Distributed Shared Memory over long distances.

4.1.2. Performance Tradeoffs from Load Distribution

A frequent argument from BigCluster advocates is that the so-called Random Repliction would provide better performance. This argument isn't wrong, but it does not hit the point.

As analysed in section Similarities and Differences to Copysets, load distribution isn't a unique concept bound to BigCluster or to Random Replication. Load distribution has been used since decades at a variety of **RAID striping** methods.

RAID striping levels like RAID-0 or RAID-10 or RAID-60 are known since decades, forming a mature technology. Also known since the 1980s is that the size of a single striped RAID set must not grow too big, otherwise reliability will suffer too much. Larger RAID systems are therefore **split** into multiple **RAID sets**.

This has some intresting parallels to the BigCluster reliability problems analyzed in section Detailed Explanation of BigCluster Reliability, and some workarounds, e.g. as discussed in section Similarities and Differences to Copysets.

Summary: both RAID striping and random replication methods are **limited** by the fundamental law of storage systems, see section Optimum Reliability from Architecture, in a similar way.

A detailed performane comparison at architecture level between random replication of variable-sized objects and striping of block-level sectors is beyond the scope of this architecture guide. However, the following should be be intuitively clear from section Layering Rules and their Importance and from Einstein's laws of the speed of light:

Fine-grained load distribution over **short distances** and/or at **lower layers** has a **bigger performance potential** than over longer distances and/or at higher layers.

In other words: local SAS busses are capable of realtime IO transfers over very short distances (enclosure-to-enclosure), while an expensive IP storage network with NOF $\gg 1$ isn't realtime (due to congestion control and/or packet loss, see section Kirchhoff's Law: Suitability of Storage Networks). SAS busses are *constructed* for dealing with requirements arising from RAID, and have been optimized for years / decades.

Manager Hint 4.4: Advice for performance-critical workloads

Besides *local* SSDs, also consider some appropriate RAID striping at your (Local)Sharding storage boxes for performance-critical workloads. It is not only cheaper than BigCluster load distribution methods, but typically also more performant (on top of comparable technology and comparable dimensioning). Tradeoffs of various parameters and measurement methods for system architects are described at http://blkreplay.org.

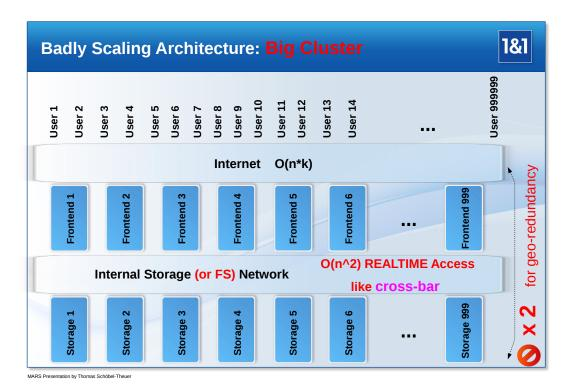
RAID-6 is much cheaper⁵ than RAID-10, and can also provide some striping with respect to (random) reads. However, random writes are slower. For read-intensive workloads, the striping behaviour of RAID-6 is often sufficient. A tool for comparsion of different RAID setup alternatives can be found at http://www.blkreplay.org.

⁵Several OSDs are also using SAS or similar local IO busses, in order to drive a high number of spindles. Essentially, random replication is involving *two* different types of networks at the same time. This also explains why such a combination must necessarily induce some performance loss.

4.2. Distributed vs Local: Scalability Arguments from Architecture

Datacenters aren't usually operated for fun or for hobby. Scalability of an *architecture* (cf section What is Architecture) is important, because it can seriously limit your business. Architectural ill-designs can grow extremely cumbersome and costly.

Some enterprise system architects are starting with a particular architecture in mind, called "Big Cluster". There is a common belief that otherwise **scalability** could not be achieved:



The crucial point is the **storage network**: n storage servers are interconnected with m = O(n) frontend servers. The argument of BigCluster advocates is that this would be advantagous for achieving desired properties like scalability, failure tolerance, etc. We will check this argument.

According to the idea behind BigCluster, any of the m frontends needs to access any of the n storages in realtime. Thus the storage network must be dimensioned for $O(n \cdot m) = O(n^2)$ network connections, potentially running in parallel. Even if the total network throughput is scaling only with O(n), nevertheless $O(n^2)$ network connections have to be maintained at connection oriented protocols and at various layers of the operating software. The network must be able to switch the packets from n sources to m destinations (and their opposite way back) in **realtime**.

Manager Hint 4.5:

The $O(n^2)$ cross-bar functionality in realtime makes the storage network complicated and expensive, while decreasing grand-total reliability and thus increasing risk (see also section Kirchhoff's Law: Suitability of Storage Networks).

Details 4.2:

Factors increasing the risk and cost of storage networks:

- In order to limit **error propagation** from other networks, the storage network is often built as a *physically separate* = *dedicated* network.
- Because dedicated storage networks are heavily reacting to high latencies and packet loss (see section Kirchhoff's Law: Suitability of Storage Networks), they

often need to be dimensioned for the **worst case** (load peaks, **packet storms**, etc), needing one of the best = typically most expensive components for reducing latency and increasing throughput. Dimensioning to the worst case instead of an average case plus some safety margins is an expensive **overdimensioning** / **over-engineering** which has their own **pitfalls**.

- When **multipathing** is required for improving fault tolerance of the storage network itself, (parts of) these efforts may easily *double*, and induce further pitfalls.
- When **geo-redundancy** is required (see section What is Geo-Redundancy), and when it is *possible* with a certain BigCluster implementation *at all*, the total effort may easily double another time because in cases of disasters like terrorist attacks the backup datacenter must be prepared for taking over for multiple days or weeks.

A wide-spread pitfall is *incorrect belief* about section What is Geo-Redundancy and its fundamental requirements.

There are certain products *marketed* as "geo-redundancy is *possible*" while actually not matching the *requirements* for true geo-redundancy.

In general, storage networks won't work over long distances (see section Kirchhoff's Law: Suitability of Storage Networks). Even it would be possible for a certain use case, **asymmetry problems** would be introduced into an architecture which is *conceptually symmetric* by its very nature. Thus, and generally in n:m relationships, failover granularities are tending to stick to coarse. Finer granularities as discussed in section Flexibility of Handover / Failover Granularities are much more difficult to achieve, if possible at all.

Fortunately, there is an alternative called "Sharding Architecture" or "Shared-nothing Architecture".

Definition of Sharding Notice that the term "Sharding" originates from database architecture https://en.wikipedia.org/wiki/Shard_(database_architecture) where it has a slightly different meaning than used here. Our usage of the term "sharding" reflects slightly different situations in some webhosting companies⁶, and can be certainly transferred to more application areas.

Our more specific use of the term "sharding" has the following properties, all at the same time:

- 1. User / customer data is **partitioned**. This is similar to database sharding. However, the original database term also allows *some* data to remain unpartitioned. In webhosting, suchalike may exists also, but typically only for *system data*, like OS images, including large parts of their configuration data. Suchalike system data is typically *replicated* to thousands of nodes from a central "golden image" in an *offline* fashion, e.g. via regular rsync cron jobs, etc. Typically, it comprises only of few gigabytes per instance and is mostly read-only with a slow change rate, while total customer data is typically in the range of some petabytes with a higher total change rate. For smaller n in the range of a few hundreds of shards, sysadmins are typically prefering more convenient tools like Chef or puppet & co.
- 2. The system has (almost⁷) **no single point of contention**, and thus the partitions are **completely independent** from each other, like in **shared-nothing** architectures https://en.wikipedia.org/wiki/Shared-nothing_architecture. However, the original term "shared-nothing" has also been used for describing *replicas*, e.g. DRBD mirrors.

⁶According to https://en.wikipedia.org/wiki/Shared-nothing_architecture, Google also uses the term "sharding" for a particular "shared-nothing architecture". Although our above definition of "sharding" does not fully comply with its original meaning, a similar usage by Google probably means that our usage of the term is not completely uncommon.

⁷In general, there are some more *natural* single points of contention, such as the physical space of a datacenter, which might be destroyed by an explosion, for example.

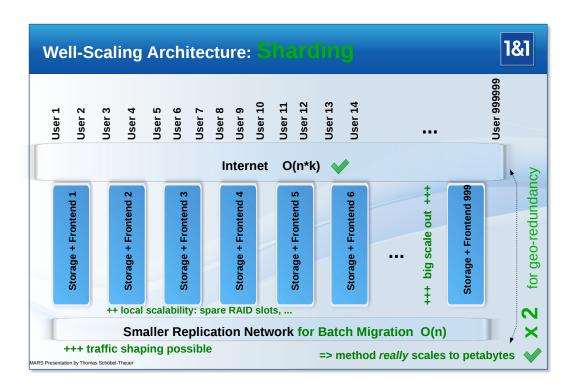
4. Architectures of Cloud Storage / Software Defined Storage

In our context of "sharding", the shared-nothing principle *only* refers to the "**no single point of contention**" principle at *partitioning* level, which means it *only* refers to to the *partitioning* of the user data, but *not* to their replicas.

3. Shared-nothing replicas (e.g. in the sense of some DRBD descriptions) may be also present (and in fact they are at 1&1 Shared Hosting Linux), but these **replicas** are considered **orthogonal to sharding**. Customer data replicas form an *independent* dimension called "replication layer". The replication layer also obeys the shared-nothing principle in original sense, but it is *not* meant by our term "sharding" in order to avoid confusion⁸ between these two independent dimensions.

Conceptual separation of replication from sharding has some advantages. For example, control over the replication degree k can be more fine-grained than at physical shard level. For example, both DRBD and MARS are supporting this, by allowing a different number of replicas for each logical resource.

The sharding architecture does not need a dedicated storage network in general, at least when built and dimensioned properly. Instead, it *should have* (but not always needs) a so-called **replication network** which can, when present, be dimensioned much smaller because it does neither need realtime operations nor scalability to $O(k \cdot n)$ or $O(n^2)$:



Sharding architectures are extremely well suited when *both* the input traffic *and* the data is **already partitioned**. For example, when several thousands or even millions of customers are operating on *disjoint* data sets, like in web hosting where each webspace is residing in its own home directory, or when each of millions of mySQL database instances has to be isolated from its neighbour. Masses of customers are also appearing at cloud storage applications like Cloud Filesystems (e.g. Dropbox or similar).

Even in cases when any customer may potentially access any of the data items residing in the whole storage pool (e.g. like in a search engine), sharding can be often applied. The trick is to create some relatively simple content-based dynamic switching or redirect mechanism in the input network traffic, similar to HTTP load balancers or redirectors.

⁸Notice that typically BigCluster architectures are also abstracting away their replicas when talking about their architecture.

Only when partitioning of input traffic plus data is not possible in a reasonable way, big cluster architectures as implemented for example in Ceph or Swift (and partly even possible with MARS when restricted to the block layer) may have a use case.

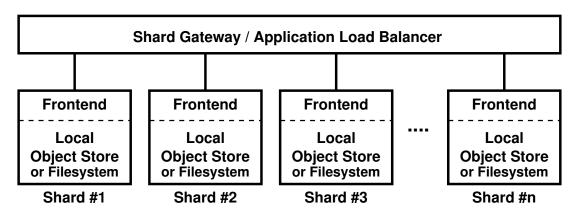
Manager Hint 4.6:

When sharding is possible, it is the preferred model due to reliability and cost and performance reasons.

Another good explanation can be found at http://www.benstopford.com/2009/11/24/understanding-the-shared-nothing-architecture/.

Here is a **simple example architecture** for internet-based object stores / filesystems (differences explained in section What is an Object Store), here intended for similar use cases like DropBox & co (which are typically used by masses of end users for copies and/or backup of their private filesystem data):

Internet



4.2.1. Variants of Sharding

LocalSharding The simplest possible sharding architecture is simply putting both the storage and the compute CPU power onto the same iron.

Example 4.1: Dimensioning of 1&1 Shared Hosting Linux (ShaHoLin)

We have dimensioned several variants of this.

- 1. We are using 1U pizza boxes with local hardware RAID controllers with fast hardware BBU cache and ~ 10 local disks for the majority of LXC container instances where the "small-sized" customers (up to ~100 GB webspace per customer) are residing. Since most customers have very small home directories with extremely many but small files, this is a very cost-efficient model.
- 2. Less than 1 permille of all customers have > 250 GB (up to 2TB) per home directory. For these few customers we are using another dimensioning variant of the same architecture: 4U servers with 48 high-capacity spindles on 3 RAID sets, delivering a total PV capacity of $^{\sim}300$ TB, which are then cut down to $^{\sim}10$ LXC containers of $^{\sim}30$ TB each.
- 3. (currently in planning stage) An intermediate dimensioning between both extremes could save some more cost, and hopefully improve reliability even more, due to better pre-distribution of customer behaviour. The so-called midclass could be dimensioned as 90 TB per 2U pizza box, roughly on 12 spindles. It would carry the customers between ~50 and ~250 GB webspace each.

4. Architectures of Cloud Storage / Software Defined Storage

In order to operate this model at a bigger scale, you should consider the "container football" method as described in section 4.2.3 and in football-user-manual.pdf.

RemoteSharding This variant needs a (possibly dedicated) storage network, which is however only O(n) in total. Each storage server exports a block device over iSCSI (or over another transport like MARS' prosumer device) to at most O(k) dedicated compute nodes where k is some **constant**.

Details 4.3: Hint 1

It is advisable to build this type of storage network with **local switches** and no routers inbetween, in order to avoid $O(n^2)$ -style network architectures and traffic. This reduces error propagation upon network failures. Keep the storage and the compute nodes locally close to each other, e.g. in the same datacenter room, or even in the same rack.

Details 4.4: Hint 2

Additionally, you can provide some (low-dimensioned) backbone for **exceptional(!)** cross-traffic between the local storage switches. Don't plan to use any realtime cross-traffic *regularly*, but only for clear cases of emergency! See also explanation of NOF in section Kirchhoff's Law: Suitability of Storage Networks.

In this model, a shard typically consists of one storage node plus k + 1 or k + 2 compute servers, introducing some additional failure redundancy within such a shard, while retaining the "no single point of contention" property between the shards (according to section Definition of Sharding).

FlexibleSharding This is a dynamic combination of LocalSharding and RemoteSharding, dynamically re-configurable, as explained below.

BigClusterSharding The sharding model can also be placed **on top of** a BigCluster model, or possibly "internally" in such a model, leading to a similar effect. Whether this makes sense needs some discussion. It can be used to reduce the logical BigCluster size from O(n) to some O(k), such that it is no longer a "big cluster" but a "small cluster", and thus reducing the serious problems described in section Reliability Arguments from Architecture to some degree.

Details 4.5: Some use cases for BigClusterSharding

This could make sense in the following use cases:

- When you already have invested into a big cluster, e.g. Ceph or Swift, which does not really scale and/or does not really deliver the expected reliability. Some possible reasons for this are explained in section Reliability Arguments from Architecture and subsection Explanations from DSM and WorkingSet Theory.
- When you really need a *single* LV which is necessarily **bigger** than can be reasonably built on top of local LVM. This means, you are likely claiming that you really need **strict consistency** as provided by a block device on more than 1 PB with current technology (2018). Examples are very **big enterprise databases** like classical SAP (c.f. section 4.6), or if you really need **POSIX-compliance** on a single big filesystem instance. Be conscious when you think this is the only solution to your problem. Double-check or triple-check whether there is *really* no other solution than creating such a huge block device and/or such a huge filesystem instance. Such huge SPOFs are tending to create similar problems^a as described in section 4.3 for similar

reasons.

^aRunning fsck or its Windows equivalents on huge filesystems is certainly no fun.

Details 4.6:

When building a **new** storage system, be sure to check the following use cases. You should seriously consider a LocalSharding / RemoteSharding / FlexibleSharding model in favor of BigClusterSharding when ...

- ... when more than 1 LV instance would be placed onto your "small cluster" shards. Then a {Local,Remote,Flexible}Sharding model could be likely used instead. Then the total overhead (total cost of ownership) introduced by a BigCluster model but actually stripped down to a "SmallCluster" implementation / configuration should be examined separately. Does it really pay off?
- ... when there are **legal requirements** that you can tell at any time where your data is. Typically, this is all else but easy on a BigCluster model, even when stripped down to SmallCluster size.

4.2.2. FlexibleSharding

Notice that MARS' new prosumer device feature (formerly called *remote device*, like a kind of replacement for iSCSI) can not only be used for a RemoteSharding model, but *could* also be used for implementing some sort of "big cluster" model at block layer. However, consider the warnings for certain use cases from section Explanations from DSM and WorkingSet Theory. If you deserve a very similar level of flexibility as promised by BigCluster, read on.

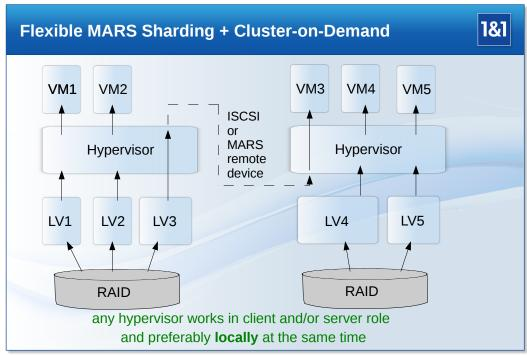
Models re-introducing some kind of $O(n^2)$ "big dedicated storage network", considering the potential connections, and O(n) considering the actual realtime connections during runtime, are **not** the preferred model for MARS operations in large scale. Following is a compromize, which tries to minimize the NOF explained in section Kirchhoff's Law: Suitability of Storage Networks.

The basic idea is that each server *can* (as far as necessary) operate *both* in server *and* in client role, both at the same time, and individually for each resource.

Manager Hint 4.7:

Following is a **super-model** which combines both the "big cluster" and sharding models at block layer in a very flexible way, without fully depending on O(n) realtime network connections. The result is a similar flexibility than promised by BigCluster.

The following example shows only two servers from a pool consisting of hundreds or thousands of servers:



MARS Presentation by Thomas Schöbel-Theue

The main difference to BigCluster is to use iSCSI or the MARS prosumer device *only where necessary*. Preferably, local storage is divided into multiple Logical Volumes (LVs) via LVM, which should be *directly* used *locally* by Virtual Machines (VMs), whenever possible. At abstract architectual level, detail technologies KVM/qemu vs filesystem-based local LXC containers make no real difference⁹.

In the above example, the left machine has relatively less CPU power or RAM than storage capacity. Therefore, not all LVs could be instantiated locally at the same time without causing operational problems, but some of them can be run locally. The example solution is to exceptionally(!) export LV3 to the right server, which has some otherwise unused CPU and RAM capacity.

Notice that local operations of VMs doesn't produce any storage network traffic at all. Therefore, this is the preferred runtime configuration.

Only in cases of resource imbalance, such as (transient) CPU or RAM peaks (e.g. caused by DDOS attacks), and only when the **ability for butterfly** (see section Flexibility of Handover / Failover Granularities) is not available or is not sufficienct, only then the following fallback strategy is used: Some VMs or containers may then be run somewhere else over the network. In a well-balanced and well-dimensioned system, this will be the vast minority, and should be only used for dealing with timely load peaks, unforeseeable customer behaviour, etc.

Manager Hint 4.8:

Running (geo-)redundant VMs directly on the same servers as their storage devices is a major cost reducer.

You simply don't need to buy and operate $2 \cdot (n+m)$ servers, but only about $2 \cdot (\max(n,m) + m \cdot \epsilon)$ servers, where ϵ corresponds to some relative small extra resources needed by MARS. In addition, **shared memory** can be exploited more efficiently.

In addition to this and to reduced networking cost, there are further cost savings at power consumption, air conditioning, Height Units (HUs), number of HDDs, operating cost, etc as

⁹A way for abstracting many details between KVM and LXC is for example provided by libvirt.

¹⁰This may happen when a disaster has already destroyed one of your datacenters, and thus you are forced to run in the surviving datacenter.

explained in section Cost Arguments.

4.2.3. Principle of Background Migration

The sharding model needs a different approach to load balancing of storage space than the big cluster model. There are serveral possibilities at different layers, each addressing different granularities, starting from finest to coarsest:

• Moving per-customer data, typically at filesystem or database level via rsync or mysqldump or similar.

Example 4.2: Fine-grained migration of customer home directories

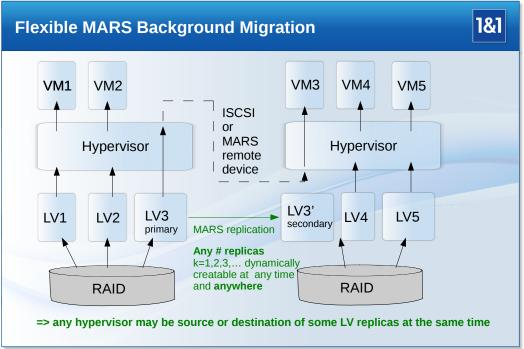
At 1&1 Shared Hosting Linux, we have about 9 millions of customer home directories. We also have a script movespace.pl using incremental tar or rsync for their moves. Now, if we would try to move around all of them this way, it could easily take years or even decades for millions of extremely small home directories, due to overhead like DNS updates etc. However, there exist a small handful of large customer home directories in the terabyte range. For these, and only for these, it is a clever idea to use movespace.pl because thereby the size of a LV can be regulated more fine grained than at LV level.

• Dynamically growing the sizes of LVs during operations.

Example 4.3: Medium-grained extension of LVs

Football's expand operation roughly does the following: lvresize followed by marsadm resize followed by xfs_growfs or some equivalent filesystem-specific operation.

• Moving whole LVs via MARS + Football, as shown in the following example:



MARS Presentation by Thomas Schöbel-Theuer

The idea of Football's migrate operation is to dynamically create additional LV replicas for the sake of background migration.

Example 4.4: using MARS as replication engine

- If not yet done, you should transparently introduce MARS^a into your LVM-based stack. If you don't want more than k = 1 replicas in general, you can use the so-called "standalone mode" of MARS.
- Optionally: once you have MARS in place, you may use iSCSI or the MARS prosumer device or another means for exporting /dev/mars/lv3 to another hypervisor. This might be the same hypervisor you want to migrate the data to, or it could be another machine. This is not generally needed, but it help for achieving a similar elasticity than promised by BigCluster.
- Now, for the sake of migration, you just create an additional replica at your target server via marsadm join-resource. Optionally, this may be the same server where the remote VM is already running at the moment. Wait until the additional mirror has been fully synced in background, while your application is continuously running and while the content of the LV is modified *in parallel* by your ordinary applications running inside the VM.
- Then you do a **primary handover** to your mirror (or to *any* of multiple mirrors). This is usually a matter of seconds. Newer versions of the prosumer device will allow this without shutdown of your VM. With standard b iSCSI, you will typically have to shortly shutdown the VM and to restart it a few seconds later.
- Once the application is running again at the old location or at another location, you may delete the old replica via marsadm leave-resource and lvremove.
- Finally, you may re-use the freed-up space for something else (e.g. lvresize of another LV followed by marsadm resize followed by xfs_growfs or similar). Or, you may later migrate another (smaller) LV to this server, in order to re-use of the free space, or similar.
- For the sake of **hardware lifecycle**, you may run a slightly different strategy: evacuate the original source server completely via Football, and eventually decommission it.
- In case you already have a redundant LV copy somewhere else, you may run a similar procedure, but starting with k=2 replicas, and temporarily increasing the number of replicas to either k'=3 when moving each replica step-by-step, or you may even directly go up to k'=4 in one step, thereby moving pairs at once. Example: the latter variant is the default in the ShaHoLin configuration variant of Football, internally called Tetris.
 - Technical details: see football.sh in the football/directory of MARS, which is a checkout of the Football sub-project, and football-user-manual.pdf.
- When already starting with $k \geq 3$ LV replicas in the starting position, you may have the luxury of using a lesser variant. For example, we have some mission-critical servers at 1&1 Ionos which are running k=4 replicas all the time on relatively small but important LVs for extremely increased safety. Only in such a case, you may have the freedom to temporarily decrease from k=4 to k'=3 and then going up to k''=4 again, before starting primary handover. This has the advantage of requiring less temporary storage space for *swapping* some LV replicas.

^aWhen necessary, create the first MARS replica with marsadm create-resource on your already-existing LV data, which will be retained unmodified, and restart your application again.

^bThere are some iSCSI features like ALUA which *should* be able to handover an active session to another storage box without interruption. However, the corresponding Linux documentation looks very sparse, and the maturity status for Linux initiators / targets is unclear at the moment.

4.3. Reliability Arguments from Architecture

A contemporary common belief is that big clusters and their **random replication** methods would provide better reliability than anything else. There are some practical observations at 1&1 and its daughter companies which cannot confirm this.

Similar experiences are part of a USENIX paper about copysets, see https://www.usenix.org/system/files/conference/atc13/atc13-cidon.pdf. Their proposed solution is different from the solution proposed here, but interestingly their *problem analysis* part contains not only similar observations, but also comes to similar conclusions about random replication. Citation from the abstract:

However, random replication is **almost guaranteed** to lose data in the common scenario of simultaneous node failures due to cluster-wide power outages. [emphasis added by me]

Stimulated by practical experiences from truly less disastrous scenarios than mass power outage, theoretical explanations were sought. Surprisingly, they clearly show by mathematical arguments that LocalSharding is superior to BigCluster under practically important preconditions.

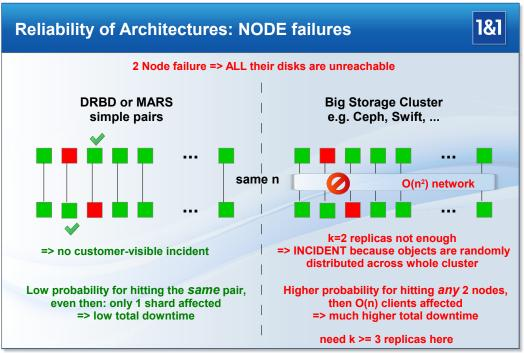
We start with an intuitive explanation. A detailed mathematical description of the model can be found in appendix A on page 167.

4.3.1. Storage Server Node Failures

4.3.1.1. Simple Intuitive Explanation in a Nutshell

Block-level replication systems like DRBD are constructed for LV or disk failover in local redundancy scenarios. Or, when using MARS, even for geo-redundant failover scenarios. They are traditionally dealing with **pairs** of servers, or with triples, etc. In order to get a storage incident with them, *both* sides of a DRBD or MARS small-cluster (also called **shard** in section Definition of Sharding) must have an incident at the same time.

In contrast, the **random replication** concept of big clusters is spreading huge masses of objects over a huge number of nodes O(n), with some redundancy degree k denoting the number of object replicas. As a consequence, $any\ k$ node failures out of O(n) will make some objects inaccessible, and thus produce an incident. For example, when k=2 and n is equal for both models, then any combination to two node failures occurring at the same time will lead to an incident:



MARS Presentation by Thomas Schöbel-Theue

Manager Hint 4.9:

Intuitively, it is easy to see that hitting both members of the *same* sharding pair at the same time is less likely than hitting *any* two nodes of a big cluster. Therefore, **sharding provides better reliability**, when built on top of comparable technology.

In addition: even when 1 shard out of n shards has an incident, the other n-1 shards will continue to run. In contrast, when a BigCluster has an incident, all application instances are affected, due to uniform object distribution.

Manager Hint 4.10:

Another advantage of sharded pairs is smaller incident size.

If you are curious about some more details and more concrete behaviour, read on.

4.3.1.2. Detailed Explanation of BigCluster Reliability

The following analysis shows up some parallels to the well-known reliability loss caused by RAID striping. The main difference is granularity: variable-sized objects are used in place of fixed-size blocks. Therefore, this section is in reality about a fundamental property of data distribution / striping.

It is only formulated in terms of BigCluster and random replication for didactic reasons, because in the context of this architecture guide we need to compare with LocalSharding.

For the sake of simplicity, the following more detailed model is based on the following assumptions:

- We are looking at **storage node** failures only. As observed from practice, this is the most important failure granularity for causing incidents.
- Disk failures are regarded as already solved (e.g. by local RAID-6 or by the well-known compensation mechanisms of big clusters). Only in case they don't work, they are mapped to node failures, and are already included in the probability of storage node failures.
- We only look at **data replication** with a redundancy degree of a relatively small k. CRC methods are not modeled across storage nodes, but may be present *internally* at some storage nodes, e.g. RAID-5 or RAID-6 or similar methods, or may be present internally in some hardware devices, like SSDs or HDDs. Notice that *distributed* CRC methods generally involve very high overhead, and won't work in realtime across long distances (geo-redundancy).
- We restrict ourselves to temporary / transient failures, without regarding permanent data loss. Otherwise, the following differences between local-storage sharding architectures and big clusters would become even worse. When loosing some physical storage nodes forever in a big cluster, it is typically all else but easy to determine which data of which application instances / customers have been affected, and which will need a restore from backup.
- Storage network failures (parts, or as a whole) are ignored. Otherwise a fair comparison between the architectures would become difficult. If they were taken into account, the advantages of LocalSharding would become even bigger.
- We assume that the storage network (when present) forms no bottleneck. Network implementations like TCP/IP versus Infiniband or similar are thus ignored.

This is roughly equivalent to NOF = 1 as explained in section Kirchhoff's Law: Suitability of Storage Networks. Although technically possible, this can grow extremely expensive.

- Software failures / bugs are also ignored¹¹. We are only comparing architectures here, not their various implementations (see What is Architecture).
- The x axis shows the number of basic storage units n = x from an application perspective, meaning "usable storage" or "net amount of storage". For simplicitiy of the model, one basic application storage unit equals to the total disk space provided by one physical storage node in the special case of k = 1 replicas.

Stated simply, this means that there is exactly 1 LV = 1 PV per each application unit present at the x axis. So we have a total of exactly x LVs. Of course, you might create a more elaborate model by introduction of some constant $l \ge 1$ for a grand total of $l \cdot x$ LVs on top of x = n PVs, but we don't want to complexify our model unnecessarily.

Attention! when increasing the number of replicas k, the total number of storage nodes needs to be **increased accordingly**. Typically, you will need to deploy $k \cdot n$ physical storage nodes in order to get n net storage units from a user's perspective.

Attention! k has a strong influence at the **price tag** of any of the competing architectures. You cannot assume an "infinite amount of money". Therefore, only relatively small k are bearable for business cases.

- As already stated, we assume that the number of application instances is linearly scaling with n. For simplicity, we assume that the number of applications running on the whole pool is exactly n. Of course, you might also introduce some coupling constant here, but don't complexify the model unnecessarily.
- We assume that the storage nodes are (almost completely) filled with data (sectors with RAID, and/or objects with BigCluster). Otherwise, the game would be pointless on empty clusters / shards.
- We assume that the number of sectors / objects per storage node is "very large". Some examples: a logical volume of 4 TB has 1,000,000,000 sectors or object, each 4 KB in size. A physical storage node providing 40 TB of storage will then provide 10 billions of sectors / objects.
- For the BigCluster architecture, we assume that all objects are always distributed to O(n) nodes. We will later discuss some variants where it is distributed to less nodes. This assumption is only for explaining the **principal behaviour of data distribution** / **striping**, and also for one of its variants called **random replication**. For simplicity of the model, we assume a distribution via a uniform hash function. In general, the principal behaviour would also work for many other distribution functions, such as RAID striping, or even certain non-uniform hash functions over O(n) nodes. As discussed later, totally different hash functions (e.g. distributing only to a constant number of nodes) would no longer model a BigCluster architecture in our sense. In the below example, we assume a uniform object distribution to exactly n nodes. Notice that any other n' = O(n) with n' < n will produce similar results for $n' \to \infty$, but may
- When random distribution / random replication methods are used at BigCluster object stores, we assume that for any pair (or k-tuple) of storage nodes, the total number of objects is so high that there always exists some objects which are present at all of the nodes of any pair / k-tuple for any reasonable (small) k. This means, we assume not only uniformity in random replication, but also that the total number of objects is practically "infinite" compared to relatively small practical values of k.



be better in detail for smaller n'.

For mathematically interested readers: be careful when trying to argue with the

¹¹When assuming that the probability of bugs is increased by increased architectural complexity, a LocalSharding model would likely win here also. However, such an assumption is difficult to justify, and might be wrong, depending on many (unknown) factors.

probability to hit some object intersection for some given k-tuple of storage nodes while n is a growing parameter. Even when such a single probability is declining with growing both k and n, and even when the single probability for the existence of an intersection somewhen gets lower than 1, this has an impact onto the $total^{12}$ incident probability of the whole BigCluster. In general, the number of such tuples is growing with $O(\binom{k \cdot n}{k}) = O((k \cdot n)!)$, which is even worse than an exponential growth. So, don't forget to sum up all probabilities even if a single one appears to be "neglectible".

• For the LocalSharding architecture, called DRBDorMARS in the following graphics, we assume that only local storage is used. For higher replication degrees k = 2, ..., the only occurring communication is *among* the pairs / triples / and so on (shards), but no communication to other shards is necessary (cf Definition of Sharding).

The following assumptions are not part of the model, but are simplifying the below *example* graphics. You may choose other parameter values than the following ones, without changing the principal behaviour of the model, but then the *example* would become less intuitive for humans.

- For simplicity of the *example*, we assume that any single storage server node used in either architecture, including all of its local disks, has a reliability of 99.99% (four nines). This means, the probability of a storage node failure is uniformly assumed as p = 0.0001.
- This means, during an observation period of T = 10,000 operation hours, we will have a total downtime of 1 hour per server in statistical average. For simplicity, we assume that the failure probability of a single server does neither depend on previous ¹³ failures nor on the operating conditions of any other server. It is known that this is not true in general, but otherwise our model would become extremely complex.
- More intuitively, our observation period of T = 10,000 operation hours corresponds to about 13 months, or slightly more than a year.
- Consequence: when operating a pool of 10,000 storage servers, then in statistical average there will be almost always one node which is failed at the moment. The overall behaviour is like a "permanent incident" which has to be solved by the competing storage architectures.
- Hint: the term "statistical average" is somewhat vague here, in order to not confuse readers ¹⁴. A more elaborate statistical model can be found in appendix A on page 167.

Let us start the comparison with a simple corner case: plain old servers with no further redundancy, other than their local RAIDs. This naturally corresponds to k=1 replicas when using the DRBDorMARS architecture.

Now we apply the corner case of k = 1 replicas to both competing architectures, in order to shed some spotlight at the fundamental properties of the architectures.

Under the precondition of k = 1 replicas, a failure at *any one* of the n servers has two possible ways to influence the downtime from an application's perspective:

- 1. LocalSharding (DRBDorMARS): downtime of 1 storage node only influences 1 application unit depending on 1 basic storage unit. This is the case with the DRBDorMARS model, because there is no communication between shards, and we assumed that 1 storage server unit also carries exactly 1 application unit.
- 2. BigCluster: here the downtime of 1 storage node will **tear down more** than 1 application unit, because any of the application units have spread their storage to more than 1 storage node via uniform hashing (see assumptions above).

¹²Mathematical probabilities are always about a huge number of *repetitions* of a certain experiment. Even when a single "failure experiment" does *not always* lead to an incident from a customer's perspective, it can contribute to the overall incident probability, when there is a *chance*, even when the chance is very low.

¹³Mathematically, we are using some Poisson process model here. Of course, it would be possible to use more sophisticated models, but this might turn out as a *major* research undertakement.

¹⁴The problem is that sometimes more servers than average can be down, and sometimes less. Average values should not be used in the mathematical model, but exact ones. However, humans can often better imagine when provided with "average behaviour", so we use it here just for ease of understanding.

For ease of understanding, let us zoom into the special case n=2 and k=1 for a moment. These are the smallest numbers where you already can see the effect. In the following table, we denote 4 possible status combinations out of 2 servers A and B, where the cells are showing the number of application units influenced:

LocalSharding (DRBDormars)	A up	A down
B up	0	1
B down	1	2

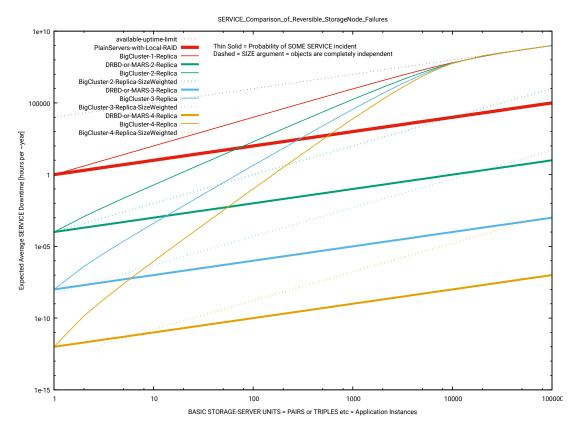
BigCluster	A up	A down
B up	0	2
B down	2	2

What is the heart of the difference? While a single node failure at LocalSharding (DRBDor-MARS) will tear down only the local application, the teardown produced at BigCluster will spread to all of the n=2 application units, because of the uniform hashing and because we have only k=1 replica.

Would it help to increase both n and k to larger values?

Let us first stay at k = 1, looking at the behaviour when $n \to \infty$. The generalization to bigger redundancy degrees k will follow later.

In the following graphics, the thick red line shows the behaviour for k=1 PlainServers (which is the same as k=1 DRBDorMARS) with increasing number of storage units n, ranging from 1 to 10,000 storage units = number of servers for k=1. Higher values of $k \in [1,4]$ are also displayed in different colors, but we will discuss them later. All lines corresponding to the same k are drawn in the same color. Notice that both the x and y axis are logscale:



First, we look at the red lines, corresponding to k = 1. The behaviour of the thick red line should be rather clear in double logscale: with increasing number of servers at the x axis, the total downtime y is also increasing. This forms a straight line in double logscale, where the slope is 1 (proportional to n), and the distances between the start of the other colored lines are multiples of 1/p for the given incident probability p.

Next, we are looking at the thin solid red line for BigCluster k = 1. Why is it converging against the dotted grey line around n = 10000?

At $n \ge 10000$ servers, there is a "permanent incident". In statistical average, there is approximately always some server down. Due to k = 1 replica, the whole cluster will then be

down from a user's perspective. The thin dotted grey line denotes the total number of operation hours to be executed for each n, so this is the limes line we are converging against for big enough n.

This does not look nice from a user's perspective. Can we heal the problem by deploying more replicas k?

Let us look at the green solid lines, correponding to k=2 replicas. Why is the thin green BigCluster line also converging against the same dotted limes? And why is this happening around the same point, around $n \approx 10000$?

When you want to operate n=10000 application instances with a replication degree of k=2 replicas, then you will need to deploy $k \cdot n=20000$ storage servers. When you have 20000 storage servers, in statistical average about 2 of them will be down at the same time. When k=2 servers are down at the same time, again the whole cluster will be down from a user's perspective. Thus the green line is also converging against the grey dotted limes line, roughly also around $n \approx 10000$.

Why is the green thicker DRBDorMARS line much better?

In double logscale plot, it forms a parallel line to the corresponding red line. The distance is conforming to 1/p. This means that the incident probability for hitting both members of the same shard is improved by a factor of 10,000.

Finally, we look at all the other solid lines in any color. All the thin solid BigCluster lines are converging against the same limes line, regardless of replication degree k, and around the same $n \approx 10000$. Why is this the case?

Because our BigCluster model as defined above will distribute all objects to all servers uniformly, there will almost always exist some objects for which no replica is available at almost any given point in time. This means, you will almost always have a **permanent incident** involving the same number of nodes as your replication degree k, and in turn some of your objects will not be accessible at all. This means, at around x = 10,000 application units you will loose almost any advantage from increasing the number of replicas. Adding more replicas will no longer help at $x \geq 10,000$ application units.

Notice that the solid lines are showing the probability of some incident, disregarding the **size** of the incident.

What's about the dashed lines showing much better behaviour for BigCluster?

Under some further preconditions, it would be possible to argue with the *size* of incidents. However, now a big fat warning.

Manager Hint 4.11: Size-weighted incident probabilities

When you are **responsible** for operations of **thousands of servers**, you should be very conscious about preconditions for size-weighted downtime probabilities (dashed lines). Otherwise you could risk both the health of your business, and your career.

Details 4.7: Some preconditions for size-weighted incident probabilities

In short:

- When your application, e.g. a smartphone app, consists of accessing only 1 object at all during a reasonably long timeframe (say once per day), you can safely assume that there is no interdependency between all of your objects. In addition, you have to assume (and you should check) that your cluster operating software as a whole does not introduce any further hidden / internal^a interdependencies. Only in this case, and only then, you can take the dashed lines arguing with the number of inaccessible objects instead of with the number of distorted application units.
- Whenever your application uses bigger structured logical objects, such as

filesystems or block devices (cf section Negative Example: object store implementations mis-used as backend for block devices / directory or pointer structures / POSIX filesystems), and/or whole VMs / containers requiring strict consistency, then you will get interdependent objects at your big cluster storage layer.

Practical example: experienced sysadmins will confirm that even a data loss rate of only 1/1,000,000 of blocks in a classical Linux filesystem like xfs or ext4 will likely imply the need of an offline filesystem check (fsck), which is a major incident for the affected filesystem instance.

Theoretical explanation: servers are running for a very long time, and filesystems are typically also mounted for a long time. Notice that the probability of hitting any vital filesystem data roughly equals the probability of hitting any other data. Sooner or later, any defective sector in the metadata structures or in freespace management etc will stop your whole filesystem, and in turn will stop your application instance(s) running on top of it.

Similar arguments hold for transient failures: most classical filesystems are not constructed for compensation of hanging IO, typically leading to **system hangs**.

Blindly taking the dashed lines will expose you to a high **risk** of error. Practical experience shows that there are often **hidden dependencies** in many applications, often also at application level. You cannot necessarily see them when inspecting their data structures! You will only notice some of them by analyzing their **runtime behaviour**, e.g. with tools like **strace**. Notice that in general the runtime behaviour of an arbitrary program is **undecidable**. Be cautious when drawing assumptions out of thin air!

Conversely, the assumption that any unaccessible object will halt your application, might be too strong for some use cases. Therefore, some practical behaviour may be inbetween the solid thin lines and the dashed lines of some given color. Be extremely careful when constructing such an intermediate case. Remember that the plot is in logscale, where constant factors will not make a huge difference. The above example of a loss rate of 1/1,000,000 of sectors in a classical filesystem should not be extended to lower values like 1/1,000,000,000,000 without knowing exactly how the filesystem works, and how it will react in detail. The grey zone between the extreme cases thin solid vs dashed is a dangerous zone!

Manager Hint 4.12:

As a manager, if you want to stay at the **safe side**, simply obey the fundamental law as explained in the next section:

4.3.2. Optimum Reliability from Architecture

Another potential argument from influencers could be: don't distribute the BigCluster objects to exactly n nodes, but to less nodes. Would the result be better than DRBDorMARS-like LocalSharding?

Actually, several BigCluster implementations are doing similar measures, in order to workaround problems analyzed in the previous subsections of Reliability Arguments from Archi-

^aSeveral distributed filesystems are separating their metadata from application data. Advocates are selling this as an advantage. However, in terms of **reliability** this is clearly a **disadvantage**. It increases the *breakdown surface*. Some distributed filesystems are even *centralizing* their metadata, sometimes via an ordinary database system, creating a SPOF = Single Point Of Failure. In case of inconsistencies between data and metadata, e.g. resulting from an incident or from a software bug, you will need the equivalent of a **distributed fsck**. Suchalike can easily turn into **data loss** and other nightmares, such as node failures during the consistency check, for example when your hardware is flaky and produces intermitting errors.

tecture. There are various terms for suchalike measures, like placement groups (Ceph), copysets (Facebook), buckets (generic object stores), etc.

When distributing to O(k') nodes with some constant k', we have no longer a BigCluster architecture, but a mixed BigClusterSharding form in our terminology.

As can be generalized from the above tables, the reliability of **any** BigCluster on k' > k nodes is **always worse** than the reliability of LocalSharding on exactly k nodes, where k is also the redundancy degree. In general:

The LocalSharding model is the *optimum model* for reliability of operation, compared to any other model truly distributing its data *and* operations over truly more nodes, like Remote-Sharding or BigClusterSharding or BigCluster does.

There exists no better model because shards consisting of exactly k nodes where k is the redundancy degree, are already the *smallest possible shards* under the assumptions of section 4.3.1.2. Any other model truly involving k' > k nodes for distribution of objects at any shard is *always worse* in the dimension of reliability. Thus the above sentence follows by induction.

Manager Hint 4.13:

The above sentence is formulating a **fundamental law of storage systems**. An intuitive formulation for humans:

Spread your per-application data to as less nodes as possible.

This includes unnecessary spreading between dedicated client and server machines, in place of local storage. Thus LocalSharding is the best architectural model.

This is intuitive: the more nodes are involved for storing the *same* data belonging to the *same* application instance (i.e. belonging to the same LV), the higher the **risk** that *any* of them can fail.

Consequence: the *concept* of random replication¹⁵ tries to do the *opposite* of this, by its very nature. Thus:

Manager Hint 4.14:

The concept of random replication does not work as expected.

This does not imply that random replication does not generally work at all. Section Explanations from DSM and WorkingSet Theory mentions a few use cases where it appears to work in practice. However, after investing a lot of effort / energy / money into a very complicated architecture and several implementations, the outcome is worse = non-optimal in the dimension of reliability.

There exist some workarounds as discussed in section Similarities and Differences to Copysets. These can only patch the most urgent architectural problems, such that operation remains bearable in practice. They cannot fix the **Dijkstra regression overhead** explained in section Negative Example: object store implementations mis-used as backend for block devices / directory or pointer structures / POSIX filesystems. The above plot explains why even workarounds are **far from optimal** for a given fixed 16 redundancy degree k.

 $^{^{15}\}mathrm{A}$ very picky argument might be: random distribution could be viewed as orthogonal to random replication, by separating the concept "distribution" from the concept "replication". Then the above sentence should be re-formulated, using "random distribution" instead. However notice than random replication + distribution on exactly $n \cdot k$ nodes would degenerate, since it no longer is really "random", but only has the freedom degree of a "permutation".

 $^{^{16}}$ As explained in section Cost Arguments from Architecture, several BigCluster best practices are typically requiring k=3 replicas. Some advocates have taken this as granted. For a **fair comparison** with Sharding, they will need to compare with k=3 LV replicas.

Manager Hint 4.15: Real storage management cost from workarounds

There was an original promise from BigCluster advocates years ago: near-zero technical management effort for storage. Just add an arbitrary number of new storage nodes to the storage network, at more or less arbitrary physical locations, and done. The rest should have been configured and load-balanced automatically.

This promise has been fulfilled only partly. In addition to increased CAPEX cost from at least k=3 replica, workarounds like **placement groups** (and internal modelling of physical placement hierarchies like segments / rooms / racks and physical network topologies) are **inducing OPEX cost**: some human effort for dimensioning of hardware and placement / planning will remain, at least in bigger installations.

So an original BigCluster USP = Unique Selling Point does not really work as originally expected, due to fundamental laws of storage systems.

Manager Hint 4.16: Summary from a management viewpoint

Under comparable conditions for big installations, random replication is requiring **more invest** than Sharding (e.g. more client/server hardware and an $O(n^2)$ realtime storage network), in order to get a **worse result** in the **risk dimension**.

4.3.3. Error Propagation to Client Mountpoints

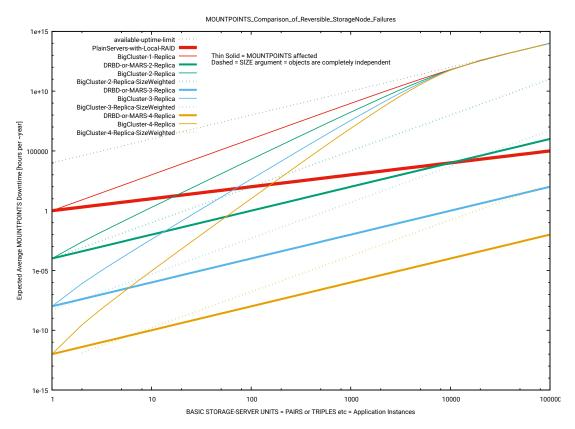
This section deals with a pathological setup. Best practice is to avoid such pathologies.

The following is only applicable when **filesystems** or whole **object pools** (buckets) are exported over a storage network, in order to be **mounted** in parallel at O(n) mountpoints each.

In other words: somebody is trying to make *all* server data available at *all* clients. In spirit, this is also some BigCluster-like **way of thinking**. It just relates to the filesystem layer, c.f. section Performance Arguments from Architecture.

In such a scenario, any problem / incident *inside* of your *storage pool* and/or their the storageside filesystem instances (e.g. exported via NFS & co) will be spread to O(n) clients, leading to an increase of the incident size by a factor of O(n) when measured in **number of affected mountpoints**. Notice that this may be different from the number of clients.

Notice the **slopes** in the following plot. Some are corresponding to n^2 , and thus are even worse than in the previous plot:



As a result, we now have a total of $O(n^2)$ mountpoints = our new basic application units¹⁷.

The problem is worse than explained in section Explanations from DSM and WorkingSet Theory, or in Example Failures of Scalability where a disaster already occurred at n = 6. Suchalike $O(n^2)$ architectures are simply hazardous. Thus a clear warning: don't try to build systems in such a way.

Do not believe that the problem can be fixed by O(k) spreading mounts in place of O(n), when k is assumed as a "small" constant > 1. It may be possible to reduce the size of the problem space. But it cannot remove the fundamental law of storage systems. Even k = 2 is typically an unnecessary factor for the **incident expectance value**. Do not plan unnecessary spreading, whether some more or less "constant" k or some "unbounded" k. Just do not play with the fire when HA is important for enterprise-critical use cases.

Notice: DRBD or MARS are traditionally used for running the application on the same box as the storage. Thus they are not vulnerable to these kinds of **failure propagation over network**. Even with traditional iSCSI exports over DRBD or MARS, you won't have suchalike problems, because the traditional iSCSI model disallows multiple mounts of the same filesystem in parallel. Your only chance to increase the error propagation over multiple clients are O(k) or O(n) NFS or glusterfs & co exports to O(k) or O(n) clients each, leading to a total number of $O(k \cdot n)$ or $O(n^2)$ mountpoints, or similar setups.

Manager Hint 4.17: Clear advice

Do not plan $O(k \cdot n)$ or $O(n^2)$ mountpoints in total. It is a bad idea.

4.3.4. Similarities and Differences to Copysets

This section is mostly of academic interest. You can skip it when looking for practical advice.

¹⁷If you like, please create another mathematical model in terms of number of clients, instead of the number of mountpoints. Though the plot curves will be different, and certainly will explain an interesting behaviour, the management conclusions will not change too much.

The USENIX paper about copysets (see https://www.usenix.org/system/files/conference/atc13/atc13-cidon.pdf) relates to our analysis of BigCluster vs Sharding in the following way:

Similarities Both are concluding: the concept of Random Replication of the storage data to large number of machines will reduce reliability. When chosing too big sets of storage machines, then the storage system as a whole will become practically unusable. This is common sense between the USENIX paper and the analysis from section Detailed Explanation of BigCluster Reliability.

Differences The USENIX paper and many other Cloud Storage approaches are *presuming* that there exists a storage network, allowing real-time distribution of replicas over this kind of network.

In contrast, the Sharding Approach to Cloud Storage tries to *avoid* real-time storage networks as much as possible. Notice that RemoteSharding and further variants (including future improvements) do not preclude it, but are trying to avoid real-time storage network traffic, due to reasons explained in section Kirchhoff's Law: Suitability of Storage Networks. Instead, the load-balancing problem is addressed via background data migration.

This changes the *timely granularity* of data access: while BigCluster is transferring *each* IO request over the storage network in *realtime*, nothing is transferred over an external network at LocalSharding, provided that no migration is necessary. Typically, migrations are a **rare exception**. Normally, the data is already **close to the consumer**. Only in rare situations when migration is needed, local IO transfers are *shifted over* to external migration processes. The outcome of a successful migration is that local IO is then sufficient again.

In essence, Football is an **optimizer for data proximity**: always try to keep the data as close¹⁸ to the consumers as possible.

In detail, there are some more differences to the USENIX paper. Some examples:

• Terminology: the scatter width S is defined (see page 39 of the paper) as: each node's data is split uniformly across a group of S other nodes. In difference, we neither assume uniformity, nor do we require the data to be distributed to other nodes. By using the term "other", the USENIX paper (as well as many other BigCluster approaches) are probably presuming something like a distinction between "client" and "server" machines: while data processing is done on a "client machine", data storage is on a "server machine".

In contrast, MARS uses the client-server paradigm at a different granularity: each machine can act in client role and/or in server role at the same time, and individually for each LV. Thus it is possible to use local storage.

- We don't disallow conventional network-centric client-server machines in variants like RemoteSharding or FlexibleSharding and so on, but we gave some arguments why we are trying to avoid this.
- It seems that some definitions in the USENIX paper may implicitly relate to "each chunk". In contrast, the Sharding Approach typically relates to LVs = Logical Volumes. Probably, LVs could be viewed as a special case of "chunk", e.g. by minimizing the number of chunks in a system. However notice: there exists definitions of "chunk" where it is the basic transfer unit. An LV has the fundamental property that small-granularity updates in place (at any offset inside the LV) can be executed.
- Notice: we do not preclude further fine-grained distribution of LV data at lower levels, such at LVM level and/or below, but this is something which should be *avoided* if not absolutely necessary (see Optimum Reliability from Architecture). Preferred method in typical practical use cases: some storage servers may have some spare RAID slots to be populated later, by resizing the PVs = Physical Volumes before resizing LVs. Another alternative is dynamic runtime extension of SAS busses, by addition of external enclosures.

¹⁸When the many local SAS busses are also viewed as a network, and when these are logically united with the replication network to a bigger logical network which is heterogenous at physical level: Football does nothing else but trying to offload all IO requests to the local SAS networks, instead of overloading the wide-area IP network. In essence, this is a specialized traffic scheduling strategy for a two-level network.

- Notice that a typical local RAID system is also a Distributed System, according to some reasonable definition. Typical RAID implementations just involve SAS cables instead of Ethernet cables or Infiniband cables. Notice that this also applies to many "Commodity Hardware" approaches, like Ceph storage nodes driving dozens of local HDDs connected over SAS or SATA. The main difference is just that instead of a hardware RAID controller, a hardware HBA = Host Bus Adapter is used instead. Instead of Ethernet switches, SAS multiplexers in backplanes are used. Anyway, this forms a locally distributed sub-system.
- The USENIX paper needs to treat the following parameters as more or less fixed (or only slowly changable) **constants**, given by the system designer: the replication degree R, and the scatter width S. In contrast, the replication degree k of our Sharding Approach is not necessarily firmly given by the system, but can be **dynamically changed** at runtime at per-LV granularity. For example, during background migration via MARS the command marsadm join-resource is used for dynamic creating additional per-LV replicas. However notice: this freedom is limited by the total number of deployed hardware nodes. If you want k = 3 replicas at the *whole* pool, then you will need to (dynamically) deploy at least about k * x nodes in general.
- The USENIX paper defines its copysets on a per-chunk basis. Similarly to before, we might transfer this definition to a Sharding Approach by relating it to a per-LV basis. As a side effect, a copyset can then trivially become identical to S when the definition is S is also changed to a per-LV basis, analogously. In the Sharding Approach, a distinction is not absolutely necessary, while the USENIX paper has to invest some effort into clarifying the relationship between S and copysets as defined on a BigCluster model.
- Neglecting the mentioned differences, we see our typical use case (LocalSharding) roughly equivalent to S=R in the terminology of the USENIX paper, or to S=k (our number of replicas) in our terminology.
- This means: LocalSharding tries to *minimize* the *size* of S for any given per-LV k, which will lead to the best possible reliability (under the conditions described in section Detailed Explanation of BigCluster Reliability) as has been shown in section Optimum Reliability from Architecture.

Another parallel comes to mind: classical RAID striping has introduced the concept of **RAID** sets since decades. Similarly to random replication, RAID striping is motivated by load distribution. Similarly to our previous discussion, this induces some cost. This is not only about RAID-0 vs RAID-10 by introduction of some more replicas¹⁹. It is a general problem caused by too high stripe spreading. When a single striped RAID set would grow too big, reliability would suffer too much. Thus multiple smaller RAID sets are traditionally used in place of a single big one²⁰. This is somewhat similar to copysets, when taking the spread factor S as analog to the RAID set size, by using objects in place of sector stripes, and a few other differences like using some well-known stripe distribution function in place of random replication. Compare with section Optimum Reliability from Architecture: RAID sets are just another example workaround for consequences from the fundamental law of storage systems.

4.3.5. Explanations from DSM and WorkingSet Theory

When looking for practical advice, just read the below example use cases, and skip the rest, which is mostly of academic interest.

This section tries to explain the BigCluster incidents observed at some 1&1 Ionos doughter from a different perspective. In the OS literature and community, DSM = Distributed Shared Memory and Denning's workingset theory from the 1960s are typically attributed to a different research area.

 $^{^{19}}$ Random replication is be more like RAID-01: first all the physical disks are striped, then replicas are created on top of it. Reversing this order would be more similar to RAID-10, and could lead to an improvement of random replication. However, this would contradict to a basic idea of BigCluster, that you can add any number of storage nodes at any time. Instead of adding an odd number of OSDs, each potentially of different size, now an even number needs to be added for k=2 replicas, or equal-sized triples for k=3,etc.

 $^{^{20}} Practical \ example \ from \ experience: \ for \ RAID-60, \ a \ typical \ RAID-6 \ sub-set \ should \ not \ exceed \ 12 \ to \ 15 \ spindles.$

Example 4.5: Example use cases for BigCluster

Personal discussions with some prominent promoters of Ceph found some informal agreements about some use cases where BigCluster appears to be well suited:

- Large collections of audio / video files. These are never modified in place, but written once, and then *streamed*. Thus it is possible to use relatively large object sizes, or even 1 video file = 1 object. Then streaming involves only a low number of objects at the same time, down to a per-application parallelism degree of typically only 1.
- Measurement data like in CERN physics experiments, where often some *streaming model* is predominant.
- Backups and long-term archives, when also accomplished via *streaming*.

Example 4.6: Example problems for BigCluster

In contrast to this, here are some other use cases where BigCluster did not meet expectations of some people at 1&1 Ionos:

- Virtual block devices involving **strict consistency** on top of a very high number of small "unreliable" / eventually consistent objects.
- CephFS with **highly parallel random updates** to a huge number of files / inodes, also involving strict consistency in some places (e.g. concurrent metadata updates belonging to the same directory).

Here is a *first attempt* to explain these behavioural observations from a more generalized viewpoint. The author is open for discussion, and will modify this part upon better understanding. For the following, you will need profound²¹ knowledge in Operating System Principles (aka Theory of Operating Systems).

Ceph & co are apparently shining at use cases where the *object paradigm* is naturally well-suited for the *application behaviour*.

Application behaviour has been studied in the 1970s. Theorists know that in general it is unpredictable due to Turing Completeness, but practical obervations are revealing some frequent behavioural patterns. Otherwise, caching would not be beneficial in practice.

While Denning had studied and modelled application behaviour for typical drum storage devices of his era, later DSM people stumbled over similar problems: the *frequency of access* to needed data can grow much higher than the channel / transport capacities can²² provide. Denning and Saltzer coined a term for this: **thrashing**.

Thrashing means that more time is spent by *fetching* data than by *working* with it, because the transports are *overloaded*. As Denning observed, thrashing essentially means that the system becomes *unusable by customers*. Thrashing is a highly non-linear **self-amplifying effect**, similar to traffic jams at highways: one it has started, it will worsen itself.

Hint for research 4.1:

Although some historic descriptions of thrashing are mentioning contemporary hardware devices like drum storage, the *concept* is very universal. Thrashing can be transferred and **generalized** to modern instances of **storage pyramids**, and/or also to remote access over **network bottlenecks**.

Saltzer found a workaround for his contemporary batch operating systems: limit the parallelism degree of concurrently running batch jobs. In his Multics project, this was also transferred to interactive systems, by limiting the swap-in parallelism degree of his contemporary segment

²¹In addition to standard Operating System text books like Silberschatz or Tanenbaum, you may need to consult some of the original work of further authors mentioned above.

²²In general, this is unavoidable. In a **storage pyramid**, the CPU is always able to access RAM pages with a much higher frequency than any (R)DMA transport can supply.

swapping methods. Although this may sound counter-intuitive for modern readers: by introduction of a certain type of **artificial limitation** at or around the non-linear regression point, the **user experience was** *improved*.

Now comes a conclusion: when thrashing occurs in a modern BigCluster model for whatever reason, the self-amplification will be likely worse than in a LocalSharding model, due to the following reasons:

- Overload propagation: when some parts of the $O(n^2)$ storage network are overloaded, other parts may also become affected in turn, due to sharing of network resources, such as cross-traffic lines. Once queueing has started somewhere, it is likely to worsen, and likely to induce further queueing at other parts of the shared network. The more other parts are affected transitively, the more parts will get overloaded. So the overload, once it has started somewhere, has a higher probability for *spreading out* even to parts which were not overloaded before (self-amplification at BigCluster level).
- Random replication of objects adds *artificial randomness* to the *locality of reference*, as described by Denning.
- Original DSM was trying to provide a strict or near-strict consistency model for application programmers. Later research then tried some weaker consistency models, without getting a final breakthrough for general use cases. BigCluster is similarly organized to DSM, but on slow remote storage instead of logically shared remote RAM over fast RDMA. Thus we can expect similar problems as observed by the DSM community, like single points of contention, etc. These might become even worse once they have appeared.

In a nutshell: **system stability** under overload conditions, once they have started somewhere, is highly non-linear, and tends to spread²³, and to self-amplify.

In contrast, sharding models are not spreading any overload to other shards by definition. So the total availability from the viewpoint of the *total* set of customers is less vulnerable to impacts.

Manager Hint 4.18: Risk characterization in a nutshell

While BigCluster increases the risk of spread-out of overload and other stability problems similarly to a **domino effect**, Sharding is restricting those risks by **fencing**.

In the above use cases where BigCluster is shining, overload is unlikely, since the *parallelism* of object access is limited. This is somewhat similar to Saltzer's historic workaround for trashing. Streaming at application behaviour level will translate into streaming at the network layer. Classical TCP networks dealing with a relatively low number of high-throuhput streaming connections are just constructed for dealing with packet loss, such as caused by overload, e.g. by their **congestion control**²⁴ algorithms.

In contrast, an extremely high number of parallel short connections would be similar to a "SYN flood attack", or similar to a classical UDP packet storm. It would allow for a much higher parallelism degree, but will be more vulnerable to packet loss / packet storm effects / etc, and more vulnerable to self-amplification. These application behaviour types are avoided in the above use case examples for BigCluster.

 $^{^{23}}$ In the past, advocates of BigCluster have placed the argument that BigCluster can equallay distribute the total application load onto O(n) storage servers, so a single overloaded client will get better performance than in a sharding model. This argument contains the implicit assumption that load distribution is behaving linearly, or close to that. However, Denning and Saltzer found that system reaction due to overload by workingset behaviour is extremely non-linear, and may completely tear down systems even when only slightly overloaded. Although there may exist some areas where the assumption of linearity is correct and may lead to improvements by better load distribution, "unpredictable" behaviour due to self-amplification of overload at BigCluster level may result in the opposite. Denning has provided a mathematical model for this, which could probably be transferred to modern application behaviour.

 $^{^{24}\}mathrm{Recommended}$ reading: the papers from Sally Floyd.

In addition, storing video files as immutable BLOBs will limit the **randomness** of *locality* of references, while splitting into millions of very small objects may easily lead to an explosion of randomness by some orders of magnitude.

4.4. Scalability Arguments from Architecture

In this section, the term "scalability" is used in its contemporary traditional form, *not yet* conforming the new definition as proposed in appendix B on page 169. Otherwise, the **contemporary confusion about scalability** could be even intensified. We start with some background about this confusion.

Details 4.8: Some Sources of Confusion

People are less prone to confusion if they (a) know Amdahl's law (see https://en.wikipedia.org/wiki/Amdahl%27s_law), and (b) know and obey the *preconditions* when this law is *applicable*, and when it *must not* be applied.

People are typically more prone to confusion if they (a) are only citing Gustafson's law (see https://en.wikipedia.org/wiki/Gustafson%27s_law) without also considering Amdahl's law and further laws / theories including their **preconditions** and **applicability**, and/or (b) are **misinterpreting** the slope parameter at Gustafson, and/or (c) do not account for the **context** / **use cases** for which Gustafson's law was formulated.

Manager Hint 4.19: Importance of Scalability

Scalability is important for **mass data** / mass production. It determines the **technical limits** of **scaling effects**. Bad scalability can seriously **limit the business**, and its resolvement can produce **high cost**.

Unfortunately, in some circles, seriously wrong habits have established. I know of examples causing unnecessary problems and cost in the range of **millions of** \mathfrak{C} .

Some people are talking about scalability by (1) looking at a relatively small example cluster implementation of their respective (pre-)chosen architecture having n machines or n network components or running n application instances, and then (2) extrapolating its behaviour to bigger n. They think if it runs with small n, it will also run for bigger n.

This way of thinking and acting is completely broken, and can endanger both companies and careers.

This is not only because of confusion of "architecture" with "implementation", cf section What is Architecture. It is also fundamentally broken because it assumes some "linearity" in a field which is non-linear by definition.

If scalability would be linear, the term would not be useful at all, because there would be *no limit*. However, limits exist in practice, and the term "scalability" is a *means* for describing the behaviour at or around the limit.

Another *incorrect* way of ill-defining / ill-using the term "scalability" is looking at some relatively big *example* cluster, which is working in practice for some **particular use case**, and then concluding that it will also work in **another use case**. Arguing with an *example* of a working system is wrong by construction. In general, examples can only be used for *disproving* something, but never as a positive proof of concept²⁵.

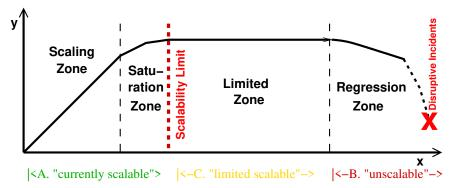
Examples for suchalike examples: section Explanations from DSM and WorkingSet Theory mentions some use cases where BigCluster architecture implementations via Ceph are shining. These example use cases are showing some commonalities, like relatively low performance

²⁵Unfortunately, the term PoC = Proof Of Concept is used wrongly in large parts of the industry. It should be termed PoI = Proof of Implementation, or VoI = Validation of Implementation or CoI = Check of Implementation instead. A concept can have multiple implementations, but only one of them has been actually checked in most cases.

demands at the storage, and relatively low IO parallelism degree 26 , and streaming-like access patterns. However, it also mentions some *other* use cases, where it did *not* work as expected.

Humans are **selective** in their perception. Evolution has created this, for our protection against overload in the information flood. Unfortunately, looking only at some positive use case examples, while either not knowing or ignoring other counter-examples, can be dangerous.

Every storage system on this globe has **always** some scalability limit, somewhere. Even the internet has some limit. Scalability is **always** a **non-linear** behaviour. In order to find the practical limit, you must **reach** it.



Typically, the overall scalability behaviour can be divided into several zones. Only in the scaling zone, some near-linear behaviour can be expected. Next comes the saturation zone, where the effects of inherent system limits are already retarding progress. After exceeding the scalability limit, typically no further progress is happening. Upon overload, many(!) systems are even reacting with a regression.

Any serious study should consciously deal with all of these zones, possibly only except the regression²⁷ zone when measuring real-life systems which need to conform to some SLAs.

There exists **no excuse for omission**²⁸ of the limit. When the limit is **unknown**, then you simply **must not claim a certain scalability**!

Example use cases are principally insufficient for proving general scalability behaviour, as well as for comparing the scalability of architectures and/or of certain implementations. Examples can only be used for *disproving* scalability.



Caution: when a particular implementation does not work as expected, this does not

Before that, no attendee had publicly asked a similar question, and the very short public discussion was only about a high number of use cases where the new tool would be highly beneficial.

Theoretically, he *could* have *meant* the scalability of his *tool*, independently from running on any hardware. However, he did *not* talk about this, and his presented measurement data was about *end-to-end performance* of his *demo application*, measured on a certain hardware. Thus his **claim was** definitely **wrong**.

Unfortunately, a similar "methodology" seems to have been copied by more and more presenters. The problem is not only wrong claims. The problem is that managers and other decision makers can lose a lot of money when believing **false claims** or even **fake results**.

²⁶Example: many people are not aware that Apache is acting like a fork bomb. When thousands of Apache processes are running in parallel, a parallelism of several thousands of IO requests may occasionally occur during peaks, although caches will serve them most of the time. Certain storage systems are reacting with instability, sometimes even when "hammered" only once with a very short but massive overload peak.

²⁷Entering the regression zone might possibly lead to destruction of certain systems, or to other damages. Then it is acceptable to not enter it. It would *honorable* to mention any **risks** associated with suchlike overload behaviour.

²⁸Several years ago, I attended a presentation at an OpenSource conference. It was about scalability of a Java programming environment for some SMP machines. The presenter showed some nice graphics, however showing only the scaling zone of the measured performance of his demo application. He publicly claimed "arbitrary scalability". After the talk, I tried to meet him downstairs in the arena of the theater, in order to ask him under 4 eyes whether he had seen some limit somewhere. His very short answer was "there is no limit", completely unwilling to talk to me at all, and very quickly leaving the theater upstairs from the arena (by skipping intermediate stairs like in sports, and taking 2 or 3 stairs with his legs at each of his very long steps).

generally prove that the corresponding concept / architecture does not work at all. There may be **bugs** and other **sources of error** in the particular implementation, which just need to be *fixed*.

Manager Hint 4.20: Required skill level for architects

The suitability of architectures for certain use cases needs to be checked separately. This is an expert task, requiring high levels of skills and experience.

Cross-checking by several experts may lead into systematical ill-designs by **information bubbles**. Well-foundation of arguments, well-founded measurements on basis of solid methodology, etc, are much more important than number of votes!

4.4.1. Example Failures of Scalability

Manager Hint 4.21: Recommended reading

The following example is a **must read** not only for **responsibles**, but also for system architects, and also for sysadmins.

The numbers and some details are from my memory, thus it need not be 100% accurate in all places.

It is about an operation environment for a new product, which was a proprietary web page editor running under a very complicated variant of a LAMP²⁹ stack.

The setup started with a BigCluster *architecture*, but actually sized as a "SmallCluster" implementation.

Setup 1 (NFS) The first setup consisted of n=6 storage servers, each replicated to another datacenter via DRBD. Each server was exporting its filesystems via NFS to about the same number of client servers, where Apache/PHP was supposed to serve the HTTP requests from the customers, which were entering the client cluster via a HTTP load balancer. The load balancer was supposed to spread the HTTP load to the client servers in a **round-robin** fashion.

Details 4.9:

At this point, eager readers may notice some similarity with the error propagation problem treated in section Error Propagation to Client Mountpoints. Notice that this is about *scalability* instead, but you should compare with that, to find some similarities.

After the complicated system was built up and was working well enough, the new product was launched via a marketing campaign with free trial accounts, limited to some time.

So the number of customers was ramping up from 0 to about 20,000 within a few weeks. When about 20,000 customers were running on the client machines, system hangs were noticed, from a customer's perspective. When too many customers were pressing the "save" button in parallel on reasonably large web page projects, a big number of small files, including a huge bunch of small image files, was generated over a short period of time. A few customers were pressing the "save" button several times a minute, each time re-creating all of these files again and again from the proprietary web page generator. Result: the whole system appeared to hang.

However, all of the servers, including the storage servers, were almost *idle* with respect to CPU consumption. RAM sizes were also no problem.

After investigating the problem for a while, it was noticed that the **network** was the bottleneck, but not in terms of throughput. The internal sockets were forming some **queues** which were **delaying** the NFS requests in some **ping-pong** like fashion, almost resulting in a

 $^{^{29}}LAMP = Linux$ Apache Mysql PHP

"deadlock" from a customer's perspective (a better term would be **distributed livelock** or **distributed thrashing**, c.f. section Explanations from DSM and WorkingSet Theory.

Setup 2 (ocfs2) Due to some external investigations and recommendations, the system was converted from NFS to ocfs2. Now DRBD was operated in active-active mode. Only one system software component was replaced with another one, without altering the BigCluster architecture, and without changing the number of servers, which remained a stripped-down SmallCluster implementation.

Result: the problem with the "hangs" disappeared.

However, after the number of customers had exceeded the **next scalability limit** of about 30,000 customers, the "hang" problem appeared once again, in a similar way. The system showed systematical incidents again.

Setup 3 (glusterfs as a substitute for NFS / ocfs2) After investigating the network queueing behaviour and the lock contention problems of ocfs2, the next solution was glusterfs.

However, when the number of customers exceeded the *next* scalability limit, which was about 50,000 customers, some of them hammering the cluster with their "save" button, the "hangs" appeared again.

Setup 4 (glusterfs replication as a substitute for DRBD) After analyzing the problem once again, it was discovered by accident that drbdadm disconnect appeared to "solve" the problem.

Therefore DRBD was replaced with glusterfs replication. There exists a glusterfs feature allowing replication of files at filesystem level.

This attempt was *immediately* resulting in an **almost fatal disaster**, and thus was stopped immediately: the cluster completely broke down. Almost nothing was working anymore.

The problem was even worse: switching off the glusterfs replication and rollback to DRBD did not work. The system remained unusable.

As a temporary workaround, drbdadm disconnect was improving the situation enough for some humbling operation.

Details 4.10:

Retrospective explanation: some of the reasons can be found in section Behaviour of DRBD. glusterfs replication does not scale at all because it stores its replication information at per-inode granularity in EAs (extended attributes). This must necessarily be worse than DRBD, because there were some hundreds of millions of them in total as reported by df -i (see the cut point discussion in section Performance Arguments from Architecture, and section Granularity at Architecture). Overnight in some cron jobs, these EAs had to be deleted in reasonably sized batches in order to become more or less "operable" again.

Setup5 (Sharding on top of DRBD) After the almost fatal incident had been resolved to a less critical one, the responsibility for setup was taken over by another person. After the $O(n^2)$ behaviour from section Distributed vs Local: Scalability Arguments from Architecture had been understood, and after it was clear that sharding is only O(k) from a customer's perspective, it was the final solution. Now the problem was resolved at *architectural level*, no longer by just replacing some components with some others (c.f. section What is Architecture).

The system was converted to a variant of a RemoteSharding model (see section Variants of Sharding), and some migrate scripts were introduced for load balancing of customer homedirectories and databases between shards.

As a side effect, the load balancer became a new role: instead of spreading *all* of the HTTP requests to *all* of the client servers in a round-robin fashion, it now acted as a redirection mechanism at *shard granularity*, e.g. when one of the client servers was handed over to another one for maintenance.

Details 4.11:

Retrospective explanation: DRBD was definitely *not* the real reason for the critical incident. The replication traffic per shard is so low in average that until today, no replacement by MARS was absolutely necessary^a, although the distance is over 50 km. If you wonder why such low write traffic demands can cause such a big incident: look at the **cache reduction** graphics in section Performance Arguments from Architecture. Today, the "save" buttons of the customers are just triggering some *extra* writebacks from the Page Cache of the kernel into the block layer, after some *delay*. These writebacks are not performance critical in reality, because the Page Cache is running them *asynchronously in background*.

In contrast, distributed filesystems like NFS or ocfs2 or glusterfs are not working asynchronously in many places, but will often schedule their requests synchronously into ordinary network queues, which form a sequential bottleneck, competing with other high-frequent filesystem operations. In addition, the "save" button triggers masses of metadata / inode updates in a short time, often residing in the same directory. Such a directory may thus form a "global" bottleneck. When suchalike competing metadata updates are distributed via a round-robin load balancer, the problem can easily become critical by the cache coherence problem. While local filesystems can smoothen such application behaviour via the Dentry Cache plus Inode Cache, which also show some asynchronous writeback behaviour, network filesystems are often unable to deal with this performantly.

Although DRBD has a similar sequential bottleneck at the low-frequency block layer by its write-through strategy into its replica, this does not really matter: all other writebacks from the Page Cache are *also* started asynchronously, and triggered low-frequently, and are occurring after some *delay* (which in turn will smoothen the **spikes** caused by **mass dirtification** of many small files and inodes in a short time as caused by the "save" button), and thus are not really performance critical for this particular use case.

^aMany sysadmins are running a conservative strategy: never touch a running system...

This is a striking example why careful **selection of granularity level** (filesystem vs block layer, see section **Performance Arguments from Architecture**) is essential.

This is also a striking example why asynchronous operations can form a huge advantage in certain use cases.

The sharding setup is working until today, scaling up to the current number of customers, which is more than an order of magnitude, in the range of about a million of customers. Of course, the number of shards had to be increased, but this is just what sharding is about.

4.4.2. Properties of Storage Scalability

4.4.2.1. Influence Factors at Scalability

In general, scalability of storage systems may depend on the following factors (list may be incomplete):

- The application class, in particular its principal workingset behaviour (in both dimensions: timely and locality). More explanations about workingsets can be found in section Explanations from DSM and WorkingSet Theory and at http://blkreplay.org.
- 2. The size x of the application data and/or the number of application instances (possibly also denoted by x), and the amount of storage needed for it (could be also termed x). Besides the data itself, the corresponding **metadata** (inodes, indexes, etc) can form

an important factor, or can even *dominate* the whole story. Typically, critical datacenter application data is tremendously differently sized from workstation data.

Caution! Some people think erronously that scalability would be *linearly* depending on x. However, as is known at least since the 1960s (read some ancient papers from Saltzer and/or from Denning), scalability is **never linear**, but sometimes even *disruptive*, in particular when RAM size is the bottleneck. IO queues and/or networking queues are often also reacting to overload in a disruptive fashion. This means: after exceeding the **scalability limit** of a particular system for its particular class of applications, the system will very likely **break down** from a customer's perspective, sometimes almost completely, and sometimes even *fatally*.

On the other hand, some other systems are reacting with **graceful degradation**. Whether a particular systems reacts to a particular type of (over)load, either with graceful degradation, or with fatal disruption, or with some intermediate behaviour, is some sort of "quality property" of the system and/or of the application.

EVERY SYSTEM, even sharded systems, and even the internet as a whole, has always some scalability limit somewhere. There exists no "inifinitely scaling" system on earth!

- 3. The *distribution* of the application behaviour in both **timely** and **locality** dimensions. Depending on the application class, this is often an *exponential* distribution according to Zipf's law. By erronously *assuming* an equal distribution (or a Gaussian distribution) instead of actually measuring the distribution in both dimensions, you can easily induce zillions of costly problems for big x, or even fatal failure of the whole system / project.
- 4. The **transformation** of the application workingset behaviour at architectural level, sometimes caused by certain components resp their specific implementation or parameterization. Examples are intermediate virtualization layers, e.g. vmware *.vmdk or KVM *.qcow2 container formats which can completely change the game, not only in extreme cases. Another example is **random distribution** to (or **random replication** inside of) object stores, which can turn some uncomplicated sequential workloads into highly problematic *random IO* workloads. See also section Similarities and Differences to Copysets. Don't overlook such potential pitfalls!
- 5. The storage **architecture** to be chosen, such as **CentralStorage** vs **BigCluster** vs *Sharding. Choice of the wrong architecture can be fatal for big n and/or for certain timely / spatial application behaviour. Changing an architecture during operations on some petabytes of data and/or some billions of inodes can be almost impossible, and/or can consume a lot of time and money.
- 6. The **number** of storage **nodes** n. In some architectures, addition of more nodes can make the system *worse* instead of better, c.f. section Reliability Arguments from Architecture.
- 7. In case of architectures relying on a storage network: choice of **layer** for cut point, e.g. filesystem layer vs block layer, see section Performance Arguments from Architecture, and/or introduction of an additional intermediate object storage layer (which can result in major degradation from an architectural view). Due to fundamental differences in distributed vs local **cache coherence**, suchalike can have a tremendous effect on scalability.
- 8. The chosen **implementation** of the architecture. Be sure to understand the difference between an *architecture* and an *implementation* of that architecture (section What is Architecture).
- 9. The size and types / properties of various **caches** at various layers. You need to know the general properties of **inclusive** vs **exclusive** cache architecture. You absolutely need to know what **thrashing** is, and under which conditions it can occur.

It is advantagous for system architects to know 30 pre-loading strategies, as well as replacement strategies. It is advantageous to know what LRU or MFU means, what their induced overhead is, and how they really work on actual data, not just on some artificial lab data. You also should know what an anomaly is, and how it can be produced not only by FIFO strategies, but also by certain types of ill-designed multi-layer caching. Beware: there are places where FIFO-like behaviour is almost impossible to avoid, such as networks. All of these is outside the scope of this MARS manual. You should measure, when possible, the overhead of cache implementations. I know of examples where caching is counter-productive. For example, certain types and implementations of SSD caches are over-hyped. Removing a certain cache will then improve the situation. Notice: caches are conceptually based on some type of associative memory, which is either very fast but costly when directly implemented in hardware, or it can suffer from tremendous performance penalties when implemented inappropriately in software.

- 10. **Hardware dimensioning** of the implementation: choice of storage hardware, for each storage node. This includes SSDs vs HDDs, their attachment (e.g. SAS multiplexing bottlenecks), RAID level, and controller limitations, etc.
- 11. Only for architectures relying on a dedicated realtime storage network: network **throughput** and network **latencies**, and network **bottlenecks**, including the **queueing** behaviour / **congestion control** / **packet loss** behaviour upon overload. The latter is often neglected, leading to unexpected behaviour at load peaks, and/or leading to costly over-engineering (examples see section Example Failures of Scalability, and theoretical explanation in section Kirchhoff's Law: Suitability of Storage Networks).
- 12. **Hidden** bottlenecks of various types. A complete enumeration is almost impossible, because there are too many "opportunities". To reduce the latter, my general advice is to try to build bigger systems as *simple* as possible. This is why you should involve some real experts in storage systems, at least on critical enterprise data.

Any of these factors can be dangerous when not carefully thought about and treated, depending on your use case.

4.4.3. Case Study: Example Scalability Scenario

To get an impression what "enterprise critical data" can mean in a concrete example, here are some characteristic numbers from 1&1 Ionos ShaHoLin (Shared Hosting Linux) around spring 2018

When the whole system would have to be re-constructed from scratch at a green field, the following number from the current implemenation would be *requirered input parameters* for *any* potential solution architecture, such as CentralStorage vs BigCluster vs Sharding:

- Webhosting very close to 24/7/365.
- Overall customer-visible HA target of 99.98%, including WAN outages. Technically, a much better system-only HA target would be possible, but there are also some *external* incident sources like frequent updates of userspace software and a varity of application software libraries, frequent security updates, etc. Although managed by ITIL processes, these sources are outside of the scope of this *system architecture* guide.
- About 9 millions of customer home directories.
- About 10 billions of inodes, with daily incremental backup.
- More than 4 petabytes of *net* data (total df filling level) in spring 2018, with a growth rate of 21% per year.

³⁰Reading a few Wikipedia articles does not count as "knowledge". You need to be able to apply your knowledge to enterprise level systems (as opposed to workstation-sized systems), sustainable and reproducible. Therefore you need to have actually worked in the matter and gained some extraordinary experiences, on top of deep understanding of the matter.

- All of this permanently replicated into a second datacenter.
- In catastrophic failure scenarios, all resources must be switchable within a short time.

In order to not bail out too many competing solutions via preconditions, the following is treated as a nice-to-have feature (only for the sake of the following sandbox game, while in reality the sysadmins would vote for a *hard requirement* instead):

• Ability for butterfly, cf section Flexibility of Handover / Failover Granularities.

For simplicity of our architectural sandbox game, we assume that all of this is in one campus. In reality, about 30% is residing at another continent. Introducing this as an additional input parameter would not fundamentally change the game. Many other factors, like dependencies from existing infrastructure, are also neglected.

4.4.3.1. Theoretical Solution: CentralStorage

Let us assume somebody would try to operate this on classical CentralStorage, and let us assume that migration of this amount of data including billions of inodes would be no technical problem. What would be the outcome?

With current technology, finding a single CentralStorage appliance would be all else but easy. Dimensioning would be needed for the *lifetime* of such a solution, which is at least 5 years. In five years, the data would grow by a factor of about $1.21^5 = 2.6$, which is then about 10.5 petabytes. This is only the *net* capacity; at hardware layer much more is needed for spare space and for local redundancy. The single CentralStorage instance will need to scale up to at least this number, in each datacenter (under the simplified game assumptions).

The current number of client LXC containers is about 2600, independently from location. You will have to support growth in number of them. For maintenance, these need to be switchable to a different geo-datacenter at any time (e.g. risk mitigation of power supply maintenance in a datacenter), at least at hypervisor granularity. As explained in sections Flexibility of Handover / Failover Granularities and What is Location Transparency, handover should be at per-VM granularity, otherwise you would cause a regression in operability. The number of bare metal servers running the total workload can vary with hardware architecture / hardware lifecycle, and with growth, such as already demonstrated during the course of internal "Efficiency projects". You will need to dimension a dedicated storage network for all of this, such that the NOF as explained in section Kirchhoff's Law: Suitability of Storage Networks will not grow too high.

If you find a solution which can do this with current CentralStorage technology for the next 5 years, then you will have to ensure that restore from backup³¹ can be done in less than 1 day in case of a fatal disaster, see also treatment of CentralStorage reliability in section Reliability Differences CentralStorage vs Sharding. Notice that the current self-built backup solution for a total of 15 billions of inodes is based on a sharding model; converting this to some more or less centralized solution would turn out as another challenge.

Attention! Buying 10 or 50 or 100 CentralStorage instances does not count as a CentralStorage architecture. By definition, suchalike would be RemoteSharding instead. Notice that the current 1&1 solution is already a mixture of LocalSharding and RemoteSharding, so you would win *nothing* at architectural level.

In case you actually would want to build a RemoteSharding model on top of commercial storage, you need to consider Cost Arguments from Technology.

In your business case, you would need to justify the price difference between the current component-based hardware solution (horizontally extensible by *scale-out*) and CentralStorage / RemoteSharding, which is about a factor of 10 per terabyte according to the table in section Cost Arguments from Technology. Even if you manage to find a vendor who is willing to subsidize to a factor of only 3, this is not all you need. You need to add the cost for the dedicated storage network. On top of this, you need to account for the *migration cost* after

³¹Local snapshots, whether LVM or via some COW filesystem, do not count as backups (see section What is Replication). You need a logical copy, not a physical one, in case your production filesystem instance gets fatally damaged, such that fsck won't help anymore.

the lifetime of 5 years has passed, where the full data set needs to be migrated to a successor storage system.

Notice that classical argumentations with *manpower* will not work. The current operating team is about 10 persons, with no dedicated storage admin. This relatively small team is not only operating a total of more than 6,000 shared boxes in all datacenters, but also some tenthousands of managed dedicated servers, running essentially the same software stack, with practically fully automated mass deployment. Most of their tasks are related to central software installation, which is then automatically distributed, and to operation / monitoring / troubleshooting of masses of client servers. Storage administration tasks in isolation are costing only a *fraction* of this. Typical claims that CentralStorage would require less manpower will not work here. Almost everything which is needed for *mass automation* is already automated.

Neglecting the tenthousands of managed dedicated servers would be a catastrophic ill-design. Their hardware is already given, by existing customer contracts, some of them decades old. Although it may be possible to modify *some* of these contracts, you simply cannot fundamentally change all the hardware of these customers including their dedicated local disks, which was / is their main selling point. You cannot simply convert them to a shared CentralStorage, even if it would be technically possible, and if it would deliver similar IOPS rates than tenthousands of local spindles (and if you could reach the bundled performance of local SSDs from newer contracts), and even if you would introduce some interesting storage classes for all of this. A dedicated server on top of a shared storage is no longer a dedicated one. You would have to migrate these customers to another product, with all of its consequences. Alone for these machines, most³² of the current automation of LocalStorage is needed anyway, although they are not geo-redundant at current stage.

Conclusion: CentralStorage is simply unrealistic.

4.4.3.2. Theoretical Solution: BigCluster

The main problem of BigCluster is reliability, as explained intuitively in section Reliability Arguments from Architecture, and graphically in section Detailed Explanation of BigCluster Reliability, and mathematically in appendix A on page 167, and as observed in several installations not working as expected. It would be a bad idea to ignore the explanations from section Explanations from DSM and WorkingSet Theory.

Let us assume that all of these massive technical problems were solved, somehow. Then the business case would have to deal with the following:

The total number of servers would need to be roughly doubled³³. Not only their CAPEX, but also the corresponding OPEX (electrical power, rackspace, manpower) would increase. Alone their current electrical power cost, including cooling, is more than the current sysadmin manpower cost. Datacenter operations would also increase. On top, a properly dimensioned dedicated storage network and its administration cost would also be needed.

With respect to the tenthousands of managed dedicated servers and their customer contracts, a similar argument as above holds. You simply cannot convert them to BigCluster.

Conclusion: BigCluster is also *unrealistic*. There is nothing to win, but a lot to loose.

4.4.3.3. Current Solution: LocalSharding, sometimes RemoteSharding

Short story: the architecture as well its current implementation works since decades, and is both cheap and robust since geo-redundancy had been added around 2010.

With the advent of Football (see football-user-manual.pdf), the LocalSharding architecture is raising up on par with the most important management abilities of CentralStorage and BigCluster / Software Defined Storage.

Pre-configured RemoteSharding on top of dedicated Linux-based storage boxes is currently being reduced in favour of the cheaper and more reliable LocalSharding combined with Football. The dedicated storage boxes are almost EOL due to their age, and should vanish some day.

 $^{^{32}}$ Only a few out of >1000 self-built or customized Debian packages are dealing with MARS and/or with the clustermanager cm3.

³³One of the problems of the current Ceph implementation is its massive consumption of CPU power and RAM. Even if this would be improved in future, the architectural drawbacks will remain.

There is another story about tenthousands of managed dedicated servers: without the traditional ShaHoLin sharding architecture and all of its automation, including the newest addition called Football, the product "managed dedicated servers" would not be possible in this scale. By definition, the dedicated server product *is* a sharding implementation. Thanks to football, further business opportunities like migration onto virtualized shared hardware (with optional **resource partitioning**) are possible.

Summay: the sharded "shared" product enables another "dedicated" product, which is sharded by definition, and it actually is known to scale up by at least another order of magnitude (in terms of number of servers).

4.4.4. Scalability of Filesystem Layer vs Block Layer

Following factors are known to be responsible for better architectural (cf section What is Architecture) scalability of the block layer vs the filesystem layer, with a few exceptions (list may be incomplete):

1. **Granularity** of access: **metadata** is often smaller than the content data it refers to, but access to data is typically not possible without accessing corresponding metadata first. When masses of metadata are present (e.g. some billions of inodes like in section Case Study: Example Scalability Scenario), and/or when metadata is accessed **more frequently** than the corresponding data (e.g. in stateless designs like Apache), it is likely to become the bottleneck.

Neglecting metadata and their access patterns is a major source of ill-designs. I know of projects which have failed (in their original setup) because of this. Repair may involve some non-trivial architectural changes.

By default, the block layer itself has almost³⁴ no metadata at all. Therefore it has an *inherent advantage* over the filesystem layer in such use cases.

2. Caching: shared memory caches in kernelspace (e.g. Linux page cache + dentry cache) vs distributed caches over loosely coupling via networks. See the picture in section Performance Arguments from Architecture: caches are one of the most important performance boosters, which are more or less required for today's performance expectations / requirements (at least for non-trivial load patterns). While local caches are nowadays typically scaling reasonably well to more than 100 CPUs on modern SMP / NUMA systems, distributed caches have a long-standing academic history of expectation failures, or even project failures.

There exist *examples* where shared distributed caches did not work at all. Frequently, this has to do with strict consistency requirements, and with runtime access patterns. I know of *several* projects which have failed. Another project than mentioned in section Example Failures of Scalability has failed because of violations of POSIX filesystem semantics.

Conversely, the absence of POSIX-like requirements for filesystems and/or relaxed consistency like "eventually consistent" does *not prove* that distributed caches will work better than local ones. Please recall the picture from section Performance Arguments from Architecture and compare with the **thrashing problems** described in section Explanations from DSM and WorkingSet Theory. Thrashing will typically *not* be improved when running over loosely coupled RAM-to-RAM-to-Disk transfers, in place of traditional local caching.

In addition, having multiple **nested caches** over several instances and their layers are typically not only in conflict with Dijkstra's rules. They can easily increase the **total complexity** of Distributed Systems and their **implementation** / **testing overhead**. Loosely coupled systems are typically prone to **more complex failure scenarios** (cf

 $^{^{34}}$ There may be tiny metadata, such as describing the size of the whole block device.

section Reliability Arguments from Architecture).

Short summary: distributed *exclusive* caches are typically worsening the total reliability, while distributed *inclusive* caches are often complexifying the recovery of node failures.

Attention: do not believe that node failures cannot create more or less "artificial" data inconsistencies. The famous **CAP** theorem is also valid for distributed caches!

3. Only in non-trivial distributed systems: the **cache coherence problem**, both on metadata and on data, and/or on *interactions* between them. Depending on load patterns, this can lead to tremendous performance degradation, see example in section Example Failures of Scalability.

To repeat once again: loosely coupled systems and their caches are typically prone to more complex failure scenarios (cf section Reliability Arguments from Architecture), making failure recovery more complex.

4. Dimensioning of the **network**: throughput, latencies, queueing behaviour. See NOF in section Kirchhoff's Law: Suitability of Storage Networks.

There exist a few known exceptions (list may be incomplete, please report further examples if you know some):

• Databases: these are typically operating on specific container formats, where no frequent external metadata access is necessary, and where no sharing of the container as such is necessary. Typically, there is no big performance difference between storing them in block devices vs local filesystems (although it could be viewed as a minor Dijkstra regression).

Exception from the exception: MyISAM is an old design from the 1980s, originally based on DBASE data structures under MSDOS. Don't try to access them over NFS or similar. Or, better, try to avoid them at all if possible.

• VM images: these are logical BLOBS, so there is typically no big difference whether they are in an intermediate *true* filesystem layer, or not.

Filesystems on top of object stores (see section Granularity at Architecture) are no true intermediate filesystems. They are typically violating Dijkstra's important layering rules (see section Layering Rules and their Importance) at several places. A similar argument holds for block devices on top of object stores. Another layering violation may result from VM container formats like *.vmdk or *.qcow2, which cannot always be avoided. Be warned that such container formats themselves can act as game changers with respect to performance, parallelism degree, reliability, etc. This does not mean that you have to avoid them generally. Layering violations just create an additional risk, which need not always materialize, and need not always be fatal. However, be sure to check their influence, and don't forget to measure their workingset and their caching behaviour (which can go both into positive and into negative direction), in order to really know what you are doing.

There exist a few cases where a distributed filesystem, sometimes even actually with $O(n^2)$ behaviour according to section Error Propagation to Client Mountpoints, must be used, because there exists a hard requirement for it. Some examples (list is certainly incomplete):

• HPC = **High Performance Computing** on modern supercomputers, consisting of a high number of n compute nodes, are often requiring access to a shared persistent data pool, where each of the n nodes must be sometimes able to access the same persistent data, sometimes both for reading and writing. Therefore, several supercomputers are using cluster filesystems like Lustre.



Care must be taken that high-frequency / fine granularity communication over the

distributed filesystem and its dedicated storage network does not take place, but instead occurs over the ordinary low-latency communication fabrics each modern supercomputer is relying on. True $O(n^2)$ storage access behaviour should be avoided as far as possible (given by the problem to be solved). When absolutely necessary, location transparency (as possible with cluster filesystems like Lustre) as well as its DSM = Distributed Shared Memory model must be given up, and an **explicit communication model** must be used instead, which allows explicit control over replicas and their communication paths (e.g. propagation in a binary tree fashion), although it results in much more work for the programmers. Only low frequency / coarse granularity transfers of bulk data with high locality should run over distributed filesystems, preferably in streaming mode (c.f. section Explanations from DSM and WorkingSet Theory). The total frequency of metadata access should be low, because metadata consistency may form a bottleneck when updated too frequently. The programmers of the distributed application software need to take care for this

Notice that certain supercomputer workloads may be crying for a RemoteSharding or FlexibleSharding storage architecture in place of a BigCluster architecture. However, this is very application specific.

• Student pools at universities, or location-independent workplaces at companies. This is just the usecase where NFS was originally constructed for. Typically, **workstation workloads** are neither performance critical, nor prone to actual $O(n^2)$ behaviour (although the network infrastructure would allow for it), because each user has her own home directory which is typically not shared with others, and she cannot split herself and sit in front of multiple workstations at the same time. Thus the local per-workstation NFS caching strategies have a good chance to hide much of the network latencies, and thus the actual total network workload is typically only O(n).

This can lead to a dangerous misinterpretation: because it apparently works even for a few thousands of workstations, people conclude wrongly that the network filesystem "must be scalable". Some people are then applying their experience to completely different usecases, where much higher metadata traffic by several orders of magnitudes is occurring (such as in webhosting), or even where true $O(n^2)$ runtime behaviour is occurring (see section Example Failures of Scalability).

In general: when something works for usecase A, this **does** *not* **prove** that it will also work for another usecase B. See explanations from start of section Scalability Arguments from Architecture.

4.5. Point-in-time Replication via ZFS Snapshots

Some ZFS advocates believe that ZFS snapshots, which were originally designed for backup-like use cases, are also appropriate solutions for achieving geo-redundancy (cf section What is Geo-Redundancy). The basic idea is to run incremental ZFS snapshots in an endless loop, e.g. via some simple scripts, and expediting to another host where the snapshots are then applied to another ZFS instance. When there is less data to be expedited, loop cycle times should go down to a few seconds. When much data is written at the primary site, loop cycle times will rise up. According to some advocates, this should be no problem.

Manager Hint 4.22:

Important: ZFS is **not** an entirely free OpenSource component. According to https://en.wikipedia.org/wiki/ZFS it is a *mixture* of OpenSource with **proprietary** sub-components. Oracle is its current project owner, and is *known* in the OpenSource scene for first *marketing* something as "free", but some years later *may* suddenly decide

some **fees** for some sub-functionality, forcing you to pay if this strategy was succesful in creating some sort of **Vendor Lock-In** to some of the sub-components over the years.

Manager Hint 4.23:

Unfortunately, the mentioned English Wikipedia article does not clearly specify this. When possible, read the corresponding German article in https://de.wikipedia.org/wiki/ZFS_(Dateisystem). In 2021, there is a footnote text "Fabian A. Scherschel: Linus Torvalds erteilt ZFS im Linux-Kernel erneute Absage. In: Heise online. 10. Januar 2020. Abgerufen am 22. Mai 2020." pointing at https://heise.de/-4633302 which tells you that Linus Torvalds has *refreshed* in 2020 his previous *decision* that the out-of-tree ZFS Linux kernel module will not be included into the upstream Linux kernel

Manager Hint 4.24: Long-Term ZFS Strategy

When possible, and for *new* projects: do *not* rely on the external **ZFS** non-upstream **Linux kernel module** for **enterprise-critical** use cases. History has shown that such non-upstream projects *may* somewhen slip into some non-maintained state. For a manager, this would more or less lead to some EOL = End Of Life state, or increase your own maintenance effort.

The following table tries to explain why geo-redundancy is not as simple to achieve under Linux as some people seem to believe, at least without addition of *highly sophisticated*³⁵ additional means³⁶. The table compares the built-in functionality at component level. While DRBD and MARS are rated as they are supported by their creators, ZFS gets some (more or less "unfair") *advantage* by adding some local sysadmin-alike scripts which are then **responsible** for geo-redundancy, together with the external ZFS Linux kernel module.

Manager Hint 4.25:

From a management viewpoint, ZFS-based replication may easily lead to dependencies from necessary co-work of the following responsibles:

- 1. Linux kernel upstream.
- 2. External ZFS kernel module.
- 3. (Local) sysadmins and/or developers which are responsible for the geo-redundancy functionality (both development + operations), which is **not** provided by the previous participants.

In contrast, here is the future *envisioned* responsibility for MARS geo-redundancy:

- 1. Linux kernel upstream, where Linus Torvalds is the boss and the MARS developers are members of his community, producing and maintaining **generic** subcomponents usable *everywhere* on the world.
- 2. Local sysadmins, responsible for **operations** of specific Linux-based **instances**.

³⁵Notice: so-called "Orchestration Layers" **cannot** achieve the same level of geo-redundancy as DRBD and MARS can do. Even when so-called Orchestrations would be built geo-redundant in itself in some way, they would form some kind of SPOF = Single Point Of Failure. Notice that they would need *their own* geo-redundancy, otherwise they would violate Dijkstra's layering rules (see 3.5)

³⁶ZFS advocates often argue with many features which aren't present at other filesystem types. The above table shows some dimensions not dealing with properties of local filesystems, but with *problems / tasks* arising in long-distance distributed systems involving masses of enterprise-critical storage.

4. Architectures of Cloud Storage / Software Defined Storage

(non-)OpenSource Component	DRBD	MARS	ZFS (+scripts)
Synchronity (in average)	yes	delay	delay * 1.5
Generic solution	yes	yes	FS-specific
Granularity	LVs	LVs	subvolumes
Built-in snapshots	no	no	yes
Long distances	no	yes	yes
Replication parallelism (per gran.)	1	≥ 2	1
Built-in primary/secondary roles	yes	yes	no (+hard)
Built-in handover (planned)	mostly	yes	no (+hard)
Built-in failover (unplanned)	yes	yes	no (+hard)
Built-in delta-overflow handling	unnecessary	yes	no, missing
Unnoticed data loss due to delta overflow	no	no	possible
Higher space for long-lasting fullsync	no	no	yes, $\approx *2$
Built-in split-brain awareness	yes	yes	no (+hard)
Execute split-brain resolution	yes	yes	no (+costly)
S-B resolution transfer granularity	sector	sector	unknown ³⁷
Protect against illegal data modification	yes	yes	no

"Illegal data modification" means that ZFS by itself does not protect against amok-running applications and/or tools modifiying the secondary (backup) side in parallel to the replication process (at least not by default). Workarounds might be possible, but are not easy to create and to test for enterprise-critical applications.

In simple words: the **ability for butterfly** is non-trivial to achieve. It can easily turn into a nightmare, if you would try to establish it on top of larger **zfs** installations. Although termed "replication", it is more similar to "backup".

Some contemporary **zfs** replication setups at sisters of 1&1 Ionos are lacking the butterfly ability, likely due to these difficulties.

Details 4.12:

Why are ZFS-based roles / handover / failover / butterfly / split-brain awareness + resolution operations harder than you might expect?

Look at line "Granularity": when *multiple* subvolumes are hosted by the *same* zpool instance, but are *required* to do some DRBD-alike or MARS-alike operations *independently from each other*, and **in parallel to running** / **unfinished replication** tasks, this may easily become a **challenge**. Hopefully the subvolumes are **not nested**.

A few workarounds may be possible by a general 1:1 correspondence between zpools and (sub)volumes. However, this could increase the sysadmin workload.

Even more hairy: when there exist multiple zpools at one side, and/or different zpools at different geo-redundant sides, and/or different assignments of subvolumes to zpools, then you might need a prayer, in particular when the **CAP theorem** comes also into play and/or when the other side is **not reachable during a geo-incident**, and/or when **multiple impacts** are occuring in parallel at the same time (so-called **rolling disasters**^a). Possibly, all of this can be resolved, but don't under-estimate the **total implementation and test effort**.

^aMARS is regularly tested for many cascading impacts, to react as best as possible (best-effort prin-

³⁷In worst case, a *full* snapshot may be needed for a complete ZFS *full* sync. In worst case, this might roughly double the total required storage space, which may be needed *temporarily* during a long-lasting *full* sync. In contrast, DRBD and MARS can **incrementally** run a (fast) fullsync in parallel to running IO, without need for temporary snapshot space.

ciple).

Notice that **zfs snapshots** (without adding fs-layer replication on top of it) can be **easily combined** with block-layer DRBD or MARS replication. Reason: **zfs** snapshots are necessarily residing at filesystem layer, while DRBD / MARS replicas are located at the lower block layer (see the picture in section Performance Arguments from Architecture). Due to original Unix architecture, **cartesian products of layers** are possible in many cases.

Unfortunately, some ZFS advocates have been told that *layer merging* between block layer and FS layer **would** be an "advantage". However, this contradicts with **Parnas' modularization rules** when combined with Dijkstra's layering rules.

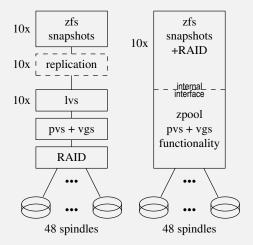
Details 4.13: Combination of ZFS with DRBD or MARS

Idea: create your zpools on top of DRBD or MARS resources = virtual devices, and use zpool import / export individually at handover / failover of each LV instance. A relatively easy way for implemention is the systemd interface of MARS (see the according section in mars-user-manual.pdf). You just need to write once a small unit template file, containing a few zpool commands. This small template will then be automatically instantiated for each resource by the marsadm macro processor, as often as needed.

As a side effect of zpool import and its sisters, a whole *bunch* of subvolumes can be activated with 1 shot. This means: your handover / failover **granularity** may be configured **more coarse** than your more fine-grained hierarchy of ZFS snapshots.

Another side effect: butterfly and other geo-redundancy operations are becoming easy, just by a 1:1 correspondence between DRBD / MARS resources and zpools. Then your ZFS snapshots are **orthogonal** to the geo-redundancy.

There is a *fundamental* architectural difference between zpools and classical RAID / LVM stacked architectures. Some zfs advocates are propagating zpools as a replacement for both RAID and LVM. However, there is a massive difference in architecture, as illustrated in the following example (10 logical resources over 48 physical spindles), achieving practically the *same* zfs snapshot functionality from a user's perspective, but in a different way:



When RAID functionality is executed by zfs, it will be located at the *top* of the hierarchy. On one hand, this easily allows for different RAID levels for each of the 10 different logical resources. On the other hand, this *exposes* the **physical spindle configuration** to the topmost filesystem layer (48 spindles in this example). There is no easy way for replication of these *physical properties* in a larger / heterogenous distributed system, e.g.

when some hardware components are replaced over a longer period of time (hardware lifecycle, or LV Football as explained in football-user-guide.pdf). Essentially, only replication of *logical* structures like snapshots remains as the only reasonable option, with its drawbacks as explained above.

There is another argument: ZFS tries to *hide* its internal structures and interfaces from the sysadmins, forming a more or less **monolithic**^a **architecture** as seen from outside.

This violates the classical layering rules from Dijkstra (see section Layering Rules and their Importance). In contrast, classical LVM-based configurations (see section Positive Example: ShaHoLin storage + application stack or the example setup in mars-user-manual.pdf) are component oriented, according to the Unix Philosophy.

4.6. Local vs Centralized Storage

There is some historical belief that only centralized storage systems, as typically sold by commercial storage vendors, could achieve a high degree of reliability, while local storage were inferior by far. In the following, we will see that this is only true for an *unfair* comparison involving different classes of storage systems.

4.6.1. Internal Redundancy Degree

Details 4.14:

Centralized commerical storage systems are typically built up from highly redundant internal components:

- 1. Redundant power supplies with UPS.
- 2. Redundancy at the storage HDDs / SSDs.
- 3. Redandancy at internal transport busses.
- 4. Redundant RAM / SSD caches.
- 5. Redundant network interfaces.
- 6. Redundant compute heads.
- 7. Redundancy at control heads / management interfaces.

What about local hardware RAID controllers? Some people think that these relatively cheap units were massively inferior at practically each of these points. Please take a *really deep* look at what classical RAID chip manufacturers like LSI / Avago / Broadcom and their competitors are offering as configuration variants of their top notch models. The following enumeration is in the same order as above (item by item):

- 1. Redundant hardware RAID cards with BBU caches, each with local goldcaps surviving power outages, their BBU caches cross-coupled via high-speed interconnects.
- 2. HDD / SSD redundancy: almost any RAID level you can think of.
- 3. Redundant SAS cross-cabling: any head can access any device.

^aSome sysadmins acting as **zfs** advocates are reclaiming this as an advantage. Apparently, they need to learn and understand only a *single* tool for managing "everything". However, this may turn into a short-sighted argument when it comes to *true* flexibility as offered by a component-based system, where multiple types of hardware / software RAID, multiple types of LVM functionality, and much more can be almost orthogonally combined in a very flexible way.

- 4. BBU caches are redundant and cross-coupled, similarly to RDMA. When SSD caches are added to both cards, you also get redundancy there.
- 5. When using cross-coupled redundant cards, you automatically get redundant host bus interfaces (HBAs).
- The same story: you also get two independent RAID controller instances which can do RAID computations independently from each other. Some implementations do this even in hardware (ASICs).
- 7. Dito: both cards may be plugged into two different servers, thereby creating redundancy at control level. As a side effect, you may also get a similar functionality than DRBD.

Manager Hint 4.26: Redunduncy degree of RAID vs commercial appliances

When dimensioned appropriately, real architectual and functional differences at block layer are smaller than certain people are claiming. For many block layer use cases, redundancy is **roughly comparable**.

If you compare typical prices for both competing systems, you will notice a *huge* difference in favour of RAID. See also section Cost Arguments from Technology.

4.6.2. Capacity Differences

There is another hard-to-die myth: commercial storage would provide higher capacity. Please read the data sheets. It is *possible* (but not generally recommended) to put several hundreds of spindles into several external HDD enclosures, and then connect them to a redundant cross-coupled pair of RAID controllers via several types of SAS busses.

Manager Hint 4.27: Maximum possible RAID capacity

By filling a rack this way, RAID can easily reach similar, if not higher capacities than commercial storage boxes, for a *fraction* of the price.

However, this is not the recommended way for *general* use cases, but could be an option for low demands like archiving. The big advantage of RAID-based local storage is **massive scale-out by sharding**, as explained in section Distributed vs Local: Scalability Arguments from Architecture.

4.6.3. Caching Differences

A frequent argument is that centralized storage systems had bigger caches than local RAID systems. While this argument is often true, it neglects an important point:

Local RAID systems often *don't need* bigger caches, because they are typically located at the *bottom* of a cache hierarchy, playing only a *particular* role in that hierarchy. There exist *further* caches which are **erronously not considered** by such an argument!

Example, see also section Performance Arguments from Architecture for more details: At 1&1 Shared Hosting Linux (ShaHoLin), a typical LXC container containing several thousands to tenthousands of customer home directories, creates a long-term *average(!)* IOPS load at block layer of about 70 IOPS. No, this isn't a typo. It is not 70,000 IOPS. It is only 70 IOPS.

Reason: the standard Linux kernel has two main caches, the Page Cache for file content, and the Dentry Cache (plus Inode slave cache) for metadata. Both caches are residing in **RAM**, which is the *fastest* type of cache you can get. Some more details are in section Performance Arguments from Architecture.

Nowadays, typical servers have several hundreds of gigabytes of RAM, sometimes even up to terabytes, resulting in an incredible caching behaviour which can be measured³⁸.

³⁸Caution: this requires extremely solid expert knowledge and experience. It can be easily done wrongly. When managers are believing fake results, whether produced by accident from people stuck to second-order

4. Architectures of Cloud Storage / Software Defined Storage

Many people appear to neglect these caches, sometimes not knowing of their existence, and erronously assuming that 1 application read() or write() operation will also lead to 1 IOPS at block layer. As a consequence, they are demanding 50,000 IOPS or 100,000 or even 1,000,000 IOPS.

Manager Hint 4.28: IOPS over-engineering

IOPS over-engineering by some orders of magnitudes can cause *considerable* unnecessary expenses. Be sure to carefully **check real demands**!

Details 4.15:

Some (but not all) commercial storage systems can deliver similar IOPS rates, because they have **internal RAM caches** in the same order of magnitude. Notice that persistent RAM is the **most expensive** type of scalable storage you can buy.

People who are demanding such systems are typically falling into some of the following classes (list is probably incomplete):

- some people know this, but price does not matter the more caches, the better. Wasted money for doubled caches does not count for them, or is even viewed as an advantage to them (personally). Original citation of an anonymous person: "only the best and the most expensive storage is good enough for us".
- using NFS, which has extremely poor filesystem caching behaviour because the Linux nfs client implementation does not take full advantage of the dentry cache. Sometimes people know this, sometimes not. Please read an important paper on the Linux implementation of nfs. Please search the internet for "Why nfs sucks" from Olaf Kirch (who is one of the original Linux nfs implementors), and read it. Your opinion about nfs might change.
- have transactional databases, where high IOPS may be really needed, but exceptionally(!) for this class of application. For very big enterprise databases like big SAP installations, there may be a very valid justification for big RAM caches at storage layers. However: smaller transactional loads, as in webhosting, are often (not always) hammering a low number of hot spots, where big caches are not really needed. Relatively small BBU caches of RAID cards will do it also. Often people don't notice this because they don't measure the workingset behaviour of their application, as could be done for example with blkreplay (see https://blkreplay.org).
- do not notice that *well-tuned* filesystem caches over iSCSI are typically demanding much less IOPS, sometimes by several orders of magnitude, and are wasting money with caches at commercial boxes they don't need (classical **over-engineering**).
- political interest, often supported by storage vendors.

Anyway, local storage can be augmented with various types of local caches with various dimensioning.

Manager Hint 4.29:

There is no point in accessing the fastest possible type of RAM cache remotely over a network. RAM is best **invested money** when installed **locally**, *directly* for your applications / services / compute nodes.

Even expensive hardware-based RDMA (e.g. over Infiniband) cannot deliver the same performance as **directly caching** your data in the **same RAM** where your application is

ignorance, or whether produced for some political reasons: This can be dangerous for companies.

running. The Dentry Cache in the Linux kernel provides highly optimized **shared metadata** in SMP and NUMA systems (nowadays scaling to more than 100 processor cores), while the Page Cache provides **shared memory** via hardware MMU. This is crucial for the performance of classical local filesystems.

The physical laws of Einstein and others are telling us that neither this type of caching, nor its shared memory behaviour, can be transported over whatever type of network without causing **performance degradation**.

4.6.4. Latencies and Throughput

First of all: today there exist only a small number of HDD manufacturers on the world. The number of SSD manufacturers will likely decline in the long run. Essentially, commercial storage vendors are more or less selling you the same HDDs or SSDs as you could buy and deploy yourself. If at all, there are only some minor technical differences.

In the meantime, many people agree to a Google paper that the *ratio* of market prices (price per terabyte) between HDDs and SSDs are unlikely to change in a fundamental³⁹ way during the next 10 years. Thus, most large-capacity enterprise storage systems are built on top of HDDs.

Typically, HDDs and their mechanics are forming the overall bottleneck.

- by construction, a *local* HDD attached via HBAs or a hardware RAID controller will show the least *additional* overhead in terms of *additional* latencies and throughput degradation caused by the attachment.
- When the *same* HDD is *indirectly* attached via Ethernet or Infiniband or another rack-to-rack transport, both latencies and throughput will become worse. Depending on further factors and influences, such as a too high NOF (see section Kirchhoff's Law: Suitability of Storage Networks), the overall bottleneck may shift to the network, and it may become worse over-proportionally.

The laws of information transfer are telling us:

Manager Hint 4.30:

With **increasing distance**, both latencies (laws of Einstein) and throughput (laws of energy needed for compensation of SNR = signal to noise ratio) are becoming worse. Distance matters. Kirchhoff's law (see section Kirchhoff's Law: Suitability of Storage Networks) also matters.



Because of this fundamental law, Football+MARS is minimizing IO distances.

The number of intermediate components, like routers / switches and their queuing, matters too.

Consequently, local storage has *always* an architectural⁴⁰ advantage in front of any attachment via network. Centralized storages are bound to some network, and thus suffer from disadvantages in terms of latencies and throughput.

⁴⁰In order to be fair, an architectural comparison must be made under the assumption of comparable low-level technologies.

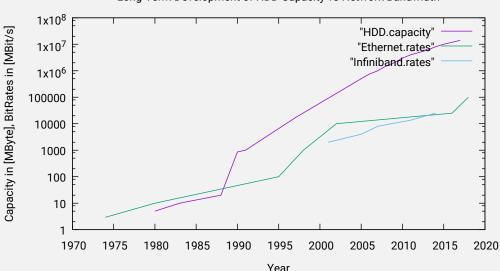
³⁹In folklore, there exists a fundamental empirical law, fuzzily called "Storage Pyramid" or "Memory Hierarchy Law" or similar, which is well-known at least in German OS academic circles. The empirical law (extrapolated from observations, similarly to Moore's law) tells us that faster storage technology is always more expensive than slower storage technology, and that capacities of faster storage are typically always lesser than capacity of slower storage. This observation has been roughly valid for more than 50 years now. You can find it in several German lecture scripts. Unfortunately, the Wikipedia article hierarchy (retrieved in June 2018) does not cite this very important fundamental law about cost. In contrast, the German article https://de.wikipedia.org/wiki/Speicherhierarchie about roughly the same subject is mentioning "Kosten" which means "cost", and "teuer" which means "expensive".

Details 4.16:

What is the expected long-term future? Will additional latencies and throughput of centralized storages become better over time?

It is difficult to predict the future. Let us first look at the past evolution. The following graphics has taken its numbers from Wikipedia articles https://en.wikipedia.org/wiki/History_of_hard_disk_drives, showing that HDD capacities have grown **over-proportionally** by about 2 orders of magnitude over about 30 years, when compared to the relative growth of network bandwidth.

In the following graphics, effects caused by decreasing form factors have been neglected, which would even amplify the trend. For fairness, bundling of parallel disks or parallel communication channels^a have been ignored. All comparisons are in logarithmic y axis scale:



Long-Term Development of HDD Capacity vs Network Bandwidth

What does this mean when extrapolated into the future?

It means that concentrating more and more capacity into a single rack due to increasing data density will likely lead to more problems in future. Accessing more and more data over the network will become increasingly more difficult when concentrating high-capacity HDDs or $SSDs^b$ into the same space volume as before.

In other words: centralized storages are no good idea yet, and will likely become an even worse idea in the future.

Example 4.7: Risky central storage architecture

There was a major incident at a German web hosting company at the beginning of the 2000's. Their entire webhosting main business was running on a single proprietary highly redundant CentralStorage solution, which failed. Restore from backup took way too long from the viewpoint of a huge number of customers, leading to major press attention. Before this incident, they were the #1 webhoster in Germany. A few years later, 1&1 was the #1 instead. You can speculate whether this has to do with the incident. But anyway, the later geo-redundancy strategy of 1&1 basing on a sharding

^aIt is easy to see that the slopes of HDD.capacity vs Infiniband.rates are different. Parallelizing by bundling of Infiniband wires will only lift the line a little upwards, but will not alter its slope in logarithmic scale. For extrapolated time $t \to \infty$, the extrapolated empirical long-term behaviour is rather striking.

^bIt is difficult to compare the space density of contemporary SSDs in a fair way. There are too many different form factors. For example, M2 cards are typically consuming even less cm^3/TB than classical 2.5 inch form factors. This trend is likely to continue in future.

model (originally using DRBD, later MARS) was motivated by conclusions drawn from this incident.

Example 4.8: Non-competing scalability of central storage

In the 1980s, a CentralStorage "dinosaura" architecture called SLED = Single Large Expensive Disk was propagated with huge marketing noise and effort, but its historic fate was predictable for neutral experts not bound to particular interests: SLED finally lost against their contemporary RAID competition. Nowadays, many people don't even remember the term SLED.

^aWith the advent of NVME, SSDs are almost directly driven by DMA. Accessing any high-speed DMA devices by default via network is a foolish idea, similarly foolish than playing games via an expensive high-end gamer graphics cards which is then *indirectly* attached via RDMA, or even via Ethernet. Probably no serious gamer would ever *try* to do that. But some storage vendors do, for strategic reasons. Probably for their own survival, their customers are to be misguided to overlook the blinking red indicators that centralized SSD storage is likely nothing but an expensive dead end in the history of dinosaur architectures.

Manager Hint 4.31: Strategic advice

Today's future is likely dominated by scaling-out architectures like sharding, as explained in section Distributed vs Local: Scalability Arguments from Architecture.

4.6.5. Reliability Differences CentralStorage vs Sharding

In this section, we look at *fatal* failures only, ignoring temporary failures. A fatal failure of a storage is an incident which needs to be corrected by **restore from backup**.

By definition, even a *highly redundant* CentralStorage is *nevertheless* a SPOF = Single Point of Failure. This also applies to fatal failures.

Some people are incorrectly arguing with redundancy. The problem is that *any* system, even a highly redundant one, can fail fatally. There exists no perfect system on earth. One of the biggest known sources of fatal failure is **human error**.

In contrast, sharded storage (for example the LocalSharding model, see also section Variants of Sharding) has MPOF = Multiple Points Of Failure. It is unlikely that many shards are failing fatally at the same time, because shards are *independent*⁴¹ from each other by definition (see section Definition of Sharding for disambiguation of terms "sharding" and "shared-nothing").

What is the difference from the viewpoint of customers of the services?

When a CentralStorage is failing fatally, a *huge* number of customers will be affected for a *long* time (see the example German webhoster mentioned in section Latencies and Throughput). Reason: restore from backup will take extremely long because huge masses of data have to be restored = **copied** over a network. MTBF = Mean Time Between Failures is (hopefully) longer thanks to redundancy, but MTTR = Mean Time To Repair is also very long.

With (Local)Sharding, the risk of *some* fatal incident *somewhere* in the sharding pool is higher, but the *size* of such an incident is smaller in three dimensions at the same time:

- 1. There are much less customers affected (typically only 1 shard out of n shards).
- 2. $\mathbf{MTTR} = \mathbf{Mean}$ Time To Repair is typically much better because there is much less data to be restored.
- 3. Residual risk plus resulting fatal damage by un-repairable problems is thus lower.

What does this mean from the viewpoint of an investor of a big "global player" company? As is promised by the vendors, let us assume that failure of CentralStorage might be occurring less frequently. But *when* it happens on **enterprise-critical mass data**, the stock exchange

⁴¹When all shards are residing in the same datacenter, there exists a SPOF by power loss or other impacts onto the whole datacenter. However, this applies to both the CentralStorage and to the LocalSharding model. In contrast to CentralStorage, LocalSharding can be more easily distributed over multiple datacenters.

value of the affected company will be exposed to a **hazard**. This is not bearable from the viewpoint of an investor.

In contrast, the (Local)Sharding model is *distributing* the **indispensible incidents** (because **perfect systems do not exist**, and **perfect humans do not exist**) to a lower number of customers with higher frequency, such that the **total impact onto the business** becomes bearable.

Manager Hint 4.32: Risk analysis of CentralStorage

Risk analysis for enterprise-critical use cases is summarized in the following table:

	CentralStorage	(Local)Sharding	
Probability of some fatal incident	lower	higher	
# Customers affected	very high	very low	
MTBF per storage	higher	lower	
MTTR per storage	higher	lower	
Unrepairable residual risk	higher	lower	
Total impact	higher	lower	
Investor's risk	unbearable	stock exchange compatible	

Conclusions: CentralStorage is something for

- Small to medium-sized companies which don't have the **manpower** and the **skills** for professionally building and operating a (Local)Sharding (or similar) system for their enterprise-critical mass data their business is relying upon.
- *Monolithic* enterprise applications like classical SAP which are anyway bound to a specific vendor, where you cannot select a different solution (so-called **Vendor Lock-In**).
- When your application is neither shardable by construction (c.f. section 4.2), or when doing so would be a too high effort, nor going to BigCluster⁴² (e.g. Ceph / Swift / etc, see section Reliability Arguments from Architecture) is an option.

Manager Hint 4.33:

If you have an *already sharded* system, e.g. independent VMs or webhosting, don't convert it to a non-shardable one, and don't introduce SPOFs needlessly. You will introduce **technical debts** which are likely to hurt back somewhen in future!

Manager Hint 4.34:

As a real big "global player", or as a company being part of such a structure, you should be careful when listening to "marketing drones" of proprietary CentralStorage vendors. Always check your *concrete* use case. Never believe in wrongly generalized claims, which are only valid in some specific context, but do not really apply to your use case. It could be about your *life*.

4.6.6. Proprietary vs OpenSource

In theory, the following dimensions are orthogonal to each other:

⁴²Theoretically, BigCluster can be used to create 1 single huge remote LV (or 1 single huge remote FS instance) out of a pool of storage machines. Double-check, better triple-check that such a big logical SPOF is really needed, and cannot be circumvented by any means. Only in such a case, the current version of MARS cannot help (yet), because its current focus is on a big number of machines each having relatively small LVs. At 1&1 ShaHoLin, the biggest LVs are 40TiB at the moment, running for years now, and bigger ones are certainly possible. Only when current local RAID technology with external enclosures cannot easily create a single LV in the petabyte scale, BigCluster is probably the better solution (c.f. section Reliability Arguments from Architecture).

Architecture: LocalStorage vs CentralStorage vs DistributedStorage

Licensing: Proprietary vs OpenSource

In practice, however, many vendors of proprietary storage systems are selecting the Central-Storage model. This way, they can avoid inter-operability with their competitors. This opens the door for the so-called **Vendor Lock-In**.

In contrast, the OpenSource community is based on *cooperation*. Opting for OpenSource means that you can **combine and exchange** numerous **components** with each other.

Key OpenSource players are *basing* their business on the **usefulness** of their software components for you, their customer. Please search the internet for further explanations from Eric S. Raymond.

Therefore **interoperability** is a *must* in the opensource business. For example, you can relatively easily migrate between DRBD and MARS, forth and backwards, see mars-user-manual.pdf. The *generic* block devices provided by both DRBD and MARS (and by the kernel LVM2 implementation, and many others ...) can interact with zillions of filesystems, VMs, applications, and so forth.

Summary: **genericity** is a highly desired property in OpenSource communities, while proprietary products often try to control their usage by limiting either technical interoperability at certain layers, and/or legally by contracts. Trying to do so with OpenSource would make no sense, because *you*, the customer, are the *real* king who can *really* select and combine components. You can form a **really customized system** to your *real needs*, not as just promised but not always actually delivered by so-called "marketing drones" from commercial vendors who are actually prefering the needs of their employer in front of yours.

There is another fundamental difference between proprietary software and OpenSource: the former is bound to some company, which may *vanish* from the market. Commercial storage systems may be **discontinued**.

This can be a serious threat to your business relying on the value of your data. In particular, buying storage systems from small vendors may increase this risk⁴³.

OpenSource is different: it cannot die, even if the individual, or the (small) company which produced it, does no longer exist. The sourcecode is in the **public**. It just could get *outdated* over time. However, as long as there is enough public interest, you will always find somebody who is willing to adapt and to *maintain* it. Even if you would be the only one having such an interest, you can *hire* a maintainer for it, specifically for your needs. You aren't **helpless**.

Manager Hint 4.35: Long-term strategy

When some appropriate OpenSource solution, or when some OpenSource components are availabe, its long-term TCO will be typically better than from proprietary vendors.

4.7. Cost Arguments

A common pre-jugdement is that "big cluster" is the cheapest scaling storage technology when built on so-called "commodity hardware".

While this is very often true for the "commodity hardware" part, it is often *not* true for the "big cluster" part. Let us first look at the "commodity" part.

4.7.1. Cost Arguments from Technology

4.7.1.1. Raw Storage Price Comparison

Here are some rough market prices for basic storage as determined around end of 2016 / start of 2017:

⁴³There is a risk of a *domino effect*: once there is a critical incident on highly redundant CentralStorage boxes from a particular (smaller) vendor, this may lead to major public media attention. This may form the *root cause* for such a vendor to vanish from the market. Thus you may be left alone with a buggy system, even if you aren't the victim of the concrete incident.

In contrast, bugs in an OpenSource component can be fixed by a larger community of interested people, or by yourself if you hire somebody for this.

Technology	Enterprise-Grade	Price in € / TB
Consumer SATA disks via on-board SATA controllers	no (small-scale)	< 30 possible
SAS disks via SAS HBAs (e.g. in external 14" shelfs)	halfways	< 80
SAS disks via hardware RAID $+$ LVM ($+$ DRBD/MARS)	yes	80 to 150
Commercial storage appliances via iSCSI	yes	around 1000
Cloud storage, S3 over 5 years lifetime	yes	3000 to 8000

You can see that any self-built and self-administered storage (whose price varies with slower high-capacity disks versus faster low-capacity disks) is much cheaper than any commercial offering by about a factor of 10 or even more.

Manager Hint 4.36:

If you need to operate several petabytes of data, self-built storage is *always* cheaper than commercial one, even if some more manpower is needed for commissioning and operating, than for communications with the storage provider. You don't have to pay the shareholders of the storage provider. Instead, the savings will benefit your *own* shareholders.

Here we just assume that the storage is needed permanently for at least 5 years, as is the case in web hosting, databases, backup / archival systems, and many other application areas.

Commercial offerings of cloud storage are way too much hyped. Apparently some people don't seem to know that the generic term "Cloud Storage" refers to a *storage class* (see section Architectural Properties of Cloud Storage), not to a particular *instance* like original Amazon S3, and that it is possible to build and operate almost any instance of any storage class yourself.

From a commercial perspective, **outsourcing** of *huge masses* of enterprise-critical storage (to whatever class of storage) usually pays off **only when** your storage demands are either *relatively moderate*, or are *extremely* varying over time, and/or when you need some *extra* capacity only *temporarily* for a *very* short time.

4.7.1.2. Waste-Corrected Storage Price Comparison

There is some influence from the granularity of storage (pool sizes) at cost. BigCluster or CentralStorage advocates are often emphasizing that larger storage pools can save cost by flexible assignment, which in turn can reduce waste (at least potentially).

FlexibleSharding (see section FlexibleSharding) in combination with Football can lead to a similar or even better⁴⁴ flexibility in storage assignment, and thus to a similar reduction of waste under comparable conditions.

However, pure local storage models like LocalSharding (see section Variants of Sharding) are less flexible from a *human* point of view. Do they lead to more waste from a technical viewpoint? Moving around LVs via Football *can* be used for flexibility at runtime, but this is less instant, and it cannot easily compensate for bigger misdimensioning between CPU capacity and storage capacity.

Experiences and statistics at 1&1 Ionos ShaHoLin with an LV to PV ratio of $\approx 7:1$ (January 2020) are suggesting that the average storage waste caused by non-fully automated Football⁴⁵ is around 8.1 PB allocated LV space from 10.7 PB of totally installed PV space⁴⁶, which is around 24% waste in the space dimension (better to be called **spare space**, since it is usable).

Notice that this comes close to the annual ShaHoLin data growth rate, which is around 21%. Essentially, the current spare space is similar to that. It is a good idea to keep some spare space for unforeseeable impacts. Also notice that this "waste" comes close to an intended PV filling level of around 80%, which was a deliberate political decision of some advocates, and has no true technical reasons. Technically, higher filling levels up to the theoretical fragmentation limit of 95% (see scientific literature on fragmentation) would be technically possible, but for

⁴⁴Typical RemoteSharding over CentralStorage lacks easy movement of LVs between shards, while Football is providing this functionality on LocalStorage.

 $^{^{45}}$ Without a pool-optimizer, but more or less optimized "by hand".

 $^{^{46}}$ Without geo-redundancy. Grand totals must be taken $\times 2$.

practical reasons more than 90% PV⁴⁷ filling level cannot be recommended, for *any* storage system. So the current ShaHoLin waste is not far from optimal.

Some advocates might argue that the real waste would be higher than 24%, because there would be CPU waste⁴⁸. Until future FlexibleSharding is implemented, the current LocalSharding leads to a fixed relationship between storage and CPU power. Better dimensioning of CPU capacity would allow for bigger localstorage RAID sets. However, this is a non-storage price argument, using an incomparable measure. As a courtesy to those advocates, we will now assume(!) that the "waste" produced by LocalStorage were around $30\%^{49}$.

This number has to be correlated with the waste produced by other models. In small CentralStorage installations, higher wastes are common, due to the low number of building blocks. The existing building blocks need to be set up with enough spare space for future data growth. When CentralStorage technology (commercial storage boxes) are used for RemoteSharding on top of CentralStorage, the waste may potentially decline. However, there remains a fundamental problem: LVs cannot easily be moved between CentralStorage shards. Therefore, some waste is necessary for allowing resizing of existing LVs during runtime. As a courtesy to those advocates, we now assume(!) that the waste in such a RemoteSharding over LocalStorage architecture would be only 10%. So the difference in waste would be 30% - 10% = 20%.

Now what is the total price difference? As shown above, the *raw* price difference between commercial storage and self-built local storage is between 300% and 1000%. When multiplying this with an assumed(!) *additional* waste of 20%, the **cost for additionally wasted space** would be higher for commercial storage. For CAPEX invest on the *total* storage space, there would remain an advantage for LocalSharding, even if the localstorage waste would be assumed as unrealistic 100% (total factor 2).

Manager Hint 4.37: Real cost of waste

Do not take isolated arguments like waste as a central criterion for price comparisons. Always try to determine **TCO** = **Total Cost of Ownership** as close as possible. Another pitfall: do not count localstorage / LocalSharding cost by inclusion of CPU power, while neglecting CPU and/or network cost for RemoteSharding etc. Do not trap into **unfair** comparisons.

4.7.2. Cost Arguments from Architecture

In addition to basic storage prices, many further factors come into play when roughly comparing big cluster architectures versus sharding. The following table bears the *unrealistic assumption* that BigCluster can be reliably operated with 2 replicas (the suffix $\times 2$ means with additional geo-redundancy):

⁴⁷ All the above discussion relates to block level solely. Similar arguments hold for filesystem layer, but the latter is independent from architectures und thus can be completely factored out from this discussion.

⁴⁹Even higher "estimations" of waste differences between local and central storage would not be realistic. In any of the architectures, **spare CPU power** must be deployed. Otherwise, DDOS attacks and other types of load peaks cannot be handled gracefully. In pure compute farms using remote storage, spare CPUs are typically not counted for statistics, while at ShaHoLin both the storage and the CPU power are always fully counted. Do not compare statistics based on different foundations. In order to really get a fundamental difference outweighting the CAPEX advantages of self-built vs commercial storage, the LocalSharding model would need to be **misdimensioned**. Arguing with misdimensioning would be **unfair**.

⁴⁸In March 2020, the relative CPU consumption of all primary-side new multicontainer machines was 37.1% in timely + pool average, with a climbing tendency. Queueing theory suggests that an average 70% CPU utilization should not be exceeded much during DDOS attacks and load peaks, in order to prevent rising service times (which are rather strong SLAs monitored minutely, while DDOS attacks and high-load periods typically last for hours, sometimes for days). Therefore, a day-and-night average of around 70 / 2 = 35% is roughly a desired target value. Both queuing theory and practical observation tell us that after exceeding 70% CPU utilization, the system is reacting in a heavily non-linear fashion. The rather strong SLAs forces us to a moderate average CPU utilization. Do not linearly extrapolate anything under such conditions! For lower SLAs, somewhat higher density and thus higher CPU utilization would be possible, but the potential is lower than one might expect, due to non-linearity. Notice that LXC containers have almost neglectible CPU overhead, while KVM / vmware would eat a noticable amount. Do not compare statistics measured inside of VMs with ones gathered from LXC (or other) hypervisors. Do not use VM utilization at all(!) for conclusions about hardware. VM-level measurements can be completely meaningless fake results, telling almost nothing about the hardware!

4. Architectures of Cloud Storage / Software Defined Storage

	BC	SHA	$BC \times 2$	$SHA \times 2$
# of Disks	>200%	<120%	>400%	<240%
# of Servers	$\approx \times 2$	$\approx \times 1.1 \text{ possible}$	$\approx \times 4$	$\approx \times 2.2$
Power Consumption	$\approx \times 2$	≈ ×1.1	$\approx \times 4$	$\approx \times 2.2$
HU Consumption	$\approx \times 2$	≈ ×1.1	$\approx \times 4$	$\approx \times 2.2$

As shown in section Reliability Arguments from Architecture, and as recommended by several advocates, two replicas are typically not sufficient for BigCluster. Even addicts of BigCluster are typically recommending 3 replicas in so-called "best practices", leading to the following more realistic table:

	BC	SHA	BC×2	$SHA \times 2$
# of Disks	>300%	<120%	>600%	<240%
# of Servers	$\approx \times 3$	$\approx \times 1.1 \text{ possible}$	$\approx \times 6$	$\approx \times 2.2$
Power Consumption	$\approx \times 3$	≈ ×1.1	$\approx \times 6$	$\approx \times 2.2$
HU Consumption	$\approx \times 3$	≈ ×1.1	$\approx \times 6$	$\approx \times 2.2$

The crucial point is not only the number of extra servers needed for dedicated storage boxes, but also the total number of HDDs. While big cluster implementations like Ceph or Swift can theoretically use some erasure encoding⁵⁰ for avoiding full object replicas, their practice as seen in internal 1&1 Ceph clusters is similar to RAID-10, but just on objects instead of block-based sectors.

Therefore a big cluster typically needs >300% disks to reach the same net capacity as a simple sharded cluster. The latter can typically take advantage of hardware RAID-60 with a significantly smaller disk overhead, while providing sufficient failure tolerance at disk level.

There is a surprising consequence from this: geo-redundancy is not as expensive as many people are believing. It just needs to be built with the proper architecture. A sharded geo-redundant pool based on hardware RAID-60 (last column "SHA \times 2") costs typically less than a non-georedundant big cluster with typically needed / recommended number of replicas (column "BC"). A geo-redundant sharded pool provides even better failure compensation (see sections Reliability Arguments from Architecture and Flexibility of Handover / Failover Granularities), and comparable flexibility when combined with Football (see section Principle of Background Migration).

Notice that geo-redundancy implies by definition (see section What is Geo-Redundancy) that an unforeseeable full datacenter loss (e.g. caused by disasters like a terrorist attack or an earthquake) must be compensated for several days or weeks. Therefore it is *not* sufficient to take a big cluster and just spread it to two different locations.

In any case, a MARS-based geo-redundant sharding pool with a reasonable size is cheaper than using commercial storage appliances, which are much more expensive by their nature.

⁵⁰There is a reason why erasure encoding is not practical for many BigCluster use cases. The number of total IO requests sent to the internal disks is much higher than the number of IO requests sent to the storage by your application, in order to update additional redundancy information. Like RAID-6, this is typically by factors. While RAID-6 is offloading this additional workload to a small specialized and realtime-capable network called SAS bus, BigCluster is typically spreading this workload over an unreliable IP network with packet loss, spanning much larger distances, and involving more switches / routers.

Part II.

MARS for Consultants and Architects

Plus Background for Interested Managers / Responsibles / Project Members / Sysadmins / etc

5. Use Cases for MARS

DRBD has a long history of successfully providing HA features to many users of Linux. With the advent of MARS, many people are wondering what the difference is. They ask for recommendations. In which use cases should DRBD be recommended, and in which other cases is MARS the better choice?

Manager Hint 5.1: Use cases MARS vs DRBD

The following table is a short guide to the most important cases where the decision is rather clear:

Use Case	Recommendation	
server pairs, each directly connected via crossover cables	DRBD	
active-active / dual-primary, e.g. gfs2, ocfs2	DRBD	
distance > 50km	MARS	
> 100 server pairs over a short-distance shared line	MARS	
all else / intermediate cases	read the following details	

There exist a few use cases where DRBD is clearly better than the current version of MARS. 1&1 has a long history of experiences with DRBD where it works very fine, in particular coupling Linux devices rack-to-rack via crossover cables. DRBD is just *constructed* for that use case (RAID-1 over network). In such a scenario, DRBD is better than MARS because it uses up less disk space resources. In addition, newer DRBD versions can run over high-speed but short-distance interconnects like Infiniband (via the SDP protocol). Another use case for DRBD is active-active / dual-primary mode, e.g. ocfs2¹ over short² distances.

On the other hand, there exist other use cases where DRBD did not work as expected, leading to incidents and other operational problems. We analyzed them for our specific use cases. The later author of MARS came to the conclusion that they could only be resolved by fundamental changes in the internal architecture of DRBD. The development of MARS started at the personal initiative of the author, first in form of a personal project during holidays, but later picked up by 1&1 as an official project.

MARS and DRBD simply have different application areas.

In the following, we will discuss the pros and cons of each system in particular situations and contexts, and we shed some light at their conceptual and operational differences.

¹Notice that ocfs2 is appearantly not constructed for long distances. 1&1 has some experiences on a specific short distance cluster where the ocfs2 / DRBD combination scaled a little bit better than NFS, but worse than glusterfs (using 2 clients in both cases – notice that glusterfs showed extremely bad performance when trying to enable active-active glusterfs replication between 2 server instances, therefore we ended up using active-passive DRBD replication below a single glusterfs server). Conclusion: NFS < ocfs2 < glusterfs < sharding. We found that glusterfs on top of active-passive DRBD scalability was about 2 times better than NFS on top of active-passive DRBD, while ocfs2 on top of DRBD in active-active mode was somewhere inbetween. All cluster comparisons with an increasing workload over time (measured as number of customers which could be safely operated). Each system was replaced by the next one when the respective scalability was at its respective end, each time leading to operational problems. The ultimate solution was to replace all of these clustering concepts by the general concept of sharding.

²Active-active won't work over long distances at all because of high network latencies (cf chapter 4 and section Kirchhoff's Law: Suitability of Storage Networks). Probably, for replication of whole clusters over long distances DRBD and MARS could be stacked: using DRBD on top for MARS for active-active clustering of gfs2 or ocfs2, and a MARS instance below for failover of one of the DRBD replicas over long distances.

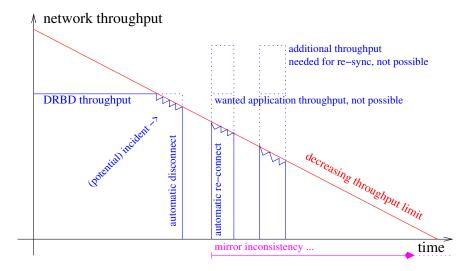
5.1. Network Bottlenecks

5.1.1. Behaviour of DRBD

In order to describe the most important problem we found when DRBD was used to couple whole datacenters (each encompassing thousands of servers) over metro distances, we strip down that complicated real-life scenario to a simplified laboratory scenario in order to demonstrate the effect with minimal means.

Notice that the following DRBD effect does not appear at crossover cables. The following scenario covers a non-standard case of DRBD. DRBD works fine when no network bottleneck appears.

The following picture illustrates an effect which has been observed in 1&1 datacenters when running masses of DBRD instances through a single network bottleneck. In addition, the effect is also reproducible by an elder version of the MARS test suite³:



The simplified scenario is the following:

- 1. DRBD is loaded with a low to medium, but constant rate of write operations for the sake of simplicity of the scenario.
- 2. The network has some throughput bottleneck, depicted as a red line. For the sake of simplicity, we just linearly decrease it over time, starting from full throughput, down to zero. The decrease is very slowly over time (some minutes, or even hours).

What will happen in this scenario?

As long as the actual DRBD write throughput is lower than the network bandwidth (left part of the horizontal blue line), DRBD works as expected.

Once the maximum network throughput (red line) starts to fall short of the required application throughput (first blue dotted line), we get into trouble. By its very nature, DRBD works **synchronously**. Therefore, it *must* transfer all your application writes through the bottleneck, but now it is impossible due to the bottleneck.

As a consequence, the application running on top of DRBD will see increasingly higher IO latencies and/or stalls / hangs. We found practical cases (at least with former versions of DRBD) where IO latencies exceeded practical monitoring limits such as 5 s by far, up to the range of *minutes*. Experienced sysadmins will know what happens next: your application will run into an **incident**, and your customers will be dissatisfied.

³The effect has been demonstrated some years ago with DRBD version 8.3.13. By construction, is is independent from any of the DRBD series 8.3.x, 8.4.x, or 9.0.x.

⁴This is independent from the DRBD protocols A through C, because it depends on an information-theoretic argument independently from any protocol. We have a fundamental conflict between network capabilities and application demands here, which cannot be circumvented due to the **synchronous** nature of DRBD.

Details 5.1:

In order to deal with such situations, DRBD has lots of tuning parameters. In particular, the timeout parameter and/or the ping-timeout parameter will determine when DRBD will give up in such a situation and simply drop the network connection as an emergency measure. Dropping the network connection is roughly equivalent to an automatic disconnect, followed by an automatic re-connect attempt after connect-int seconds. During the dropped connection, the incident will appear as being resolved, but at some hidden cost^a.

^aBy appropriately tuning various DRBD parameters, such as timeout and/or ping-timeout, you can keep the impact of the incident below some viable limit. However, the automatic disconnect will then happen earlier and more often in practice. Flaky or overloaded networks may easily lead to an enormous number of automatic disconnects.

What happens next in our scenario? During the disconnect, DRBD will record all positions of writes in its bitmap and/or in its activity log. As soon as the automatic re-connect succeeds after connect-int seconds, DRBD has to do a partial re-sync of those blocks which were marked dirty in the meantime. This leads to an *additional* bandwidth demand⁵ as indicated by the upper dotted blue box.

Of course, there is *absolutely no chance* to get the increased amount of data through our bottleneck, since not even the ordinary application load (lower dotted lines) could be transferred.

Therefore, you run at a **very high risk** that the re-sync cannot finish before the next **timeout** / **ping-timeout** cycle will drop the network connection again.

What will be the final result when that risk becomes true? Simply, your secondary site will be *permanently* in state inconsistent. This means, you have lost your redundancy. In our scenario, there is no chance at all to become consistent again, because the network bottleneck declines more and more, slowly. It is simply *hopeless*, by construction.



In case you lose your primary site now, you are lost at all.

Some people may argue that the probability for a similar scenario were low. We don't agree on such an argumentation. Not only because it really happens in pratice, and it may even last some days until problems are fixed. In case of **rolling disasters**, the network is very likely to become flaky and/or overloaded shortly before the final damage. Even in other cases, you can easily end up with inconsistent secondaries. It occurs not only in the lab, but also in practice if you operate some hundreds or even thousands of DRBD instances.

Manager Hint 5.2: Resilience of DRBD

The point is that you can produce an ill behaviour *systematically* just by overloading the network a bit for some sufficient duration.

When coupling whole datacenters via some thousands of DRBD connections (see the example scenario in section Kirchhoff's Law: Suitability of Storage Networks), any (short) network loss will almost certainly increase the re-sync network load each time the outage appears to be over. As a consequence, overload may be *provoked* by the re-sync repair attempts. This

⁵DRBD parameters sync-rate resp resync-rate may be used to tune the height of the additional demand. In addition, the newer parameters c-plan-ahead, c-fill-target, c-delay-target, c-min-rate, c-max-rate and friends may be used to dynamically adapt to *some* situations where the application throughput *could* fit through the bottleneck. These newer parameters were developed in a cooperation between 1&1 and Linbit, the maker of DRBD.

Please note that lowering / dynamically adapting the resync rates may help in lowering the probability of occurrences of the above problems in practical scenarios where the bottleneck would recover to viable limits after some time. However, lowering the rates will also increase the duration of re-sync operations accordingly. The total amount of re-sync data simply does not decrease when lowering resync-rate; it even tends to increase over time when new requests arrive. Therefore, the expectancy value of problems caused by strong network bottlenecks (i.e. when not even the ordinary application rate is fitting through) is not improved by lowering or adapting resync-rate, but rather the expectancy value mostly depends on the relation between the amount of holdback data versus the amount of application write data, both measured for the duration of some given strong bottleneck.

may easily lead to self-amplifying **throughput storms** in some resonance frequency (similar to self-destruction of a bridge when an army is marching over it in lockstep).

The only way for reliable prevention of loss of secondaries is to start any re-connect *only* in such situations where you can *predict in advance* that the re-sync is *guaranteed* to finish before any network bottleneck / loss will cause an automatic disconnect again. We don't know of any method which can reliably predict the future behaviour of a complex network.

Manager Hint 5.3: Risks from non-crossover DRBD

Conclusion: in the presence of network bottlenecks, you run a considerable risk that your DRBD mirrors get destroyed just in that moment when you desperately need them.

Notice that *classical* crossover cables usually do not show a behaviour like depicted by the red line. Traditional crossover cables are *passive components* which normally either work, or not. The binary connect / disconnect behaviour of DRBD has no problems to cope with that.

However, some newer Ethernet cable technologies like SFP+ and faster are no longer passive. They have some internal chips inside of their plugs. Thus they may **fail independently** from your storage nodes. Then you run at least the risks from the CAP theorem, see section Explanation via CAP Theorem. In addition to CAP effects, intermitting errors such as flaky electrical contacts may rise the above risk of permanent data loss.

Details 5.2:

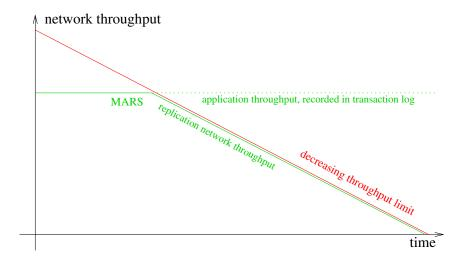
Linbit recommends a **workaround** for the inconsistencies during re-sync: LVM snapshots. We tried it, but found a *performance penalty* which made it prohibitive for our concrete application. A problem seems to be the cost of destroying snapshots. LVM uses by default a BOW strategy (Backup On Write, which is the counterpart of COW = Copy On Write). BOW increases IO latencies during ordinary operation. Retaining snapshots is cheap, but reverting them may be very costly, depending on workload. We didn't fully investigate that effect, and our experience is a few years old. You might come to a different conclusion for a different workload, for newer versions of system software, or for a different strategy if you carefully investigate the field.

DRBD problems usually arise *only* when the network throughput shows some "awkward" analog behaviour, such as overload, or as occasionally produced by various switches / routers / transmitters, or other potential sources of packet loss.

5.1.2. Behaviour of MARS

The behaviour of MARS in the above scenario:

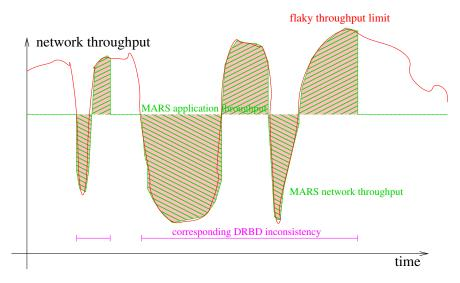
⁶Exceptions might be mechanical jiggling of plugs, or electro-magnetical interferences. We never noticed any of them.



When the network is restrained, an asynchronous system like MARS will continue to serve the user IO requests (dotted green line) without any impact / incident while the actual network throughput (solid green line) follows the red line. In the meantime, all changes to the block device are recorded at the transaction logfiles.

Here is one point in favour of DRBD: MARS stores its transaction logs on the filesystem /mars/. When the network bottleneck is lasting very long (some days or even some weeks), the filesystem will eventually run out of space some day. mars-user-manual.pdf discusses countermeasures against that in detail. In contrast to MARS, DRBD allocates its bitmap statically at resource creation time. It uses up less space, and you don't have to monitor it for (potential) overflows. The space for transaction logs is the price you have to pay if you want or need anytime consistency, or asynchronous replication in general.

In order to really grasp the heart of the difference between synchronous and asynchronous replication, we look at the following modified scenario:



This time, the network throughput (red line) is varying⁷ in some unpredictable way. As before, the application throughput served by MARS is assumed to be constant (dotted green line, often superseded by the solid green line). The actual replication network throughput is depicted by the solid green line.

As you can see, a network dropdown undershooting the application demand has no impact onto the application throughput, but only onto the replication network throughput. Whenever the network throughput is held back due to the flaky network, it simply catches up as soon as

⁷In real life, many long-distance lines or even some heavily used metro lines usually show fluctuations of their network bandwidth by an order of magnitude, or even higher. We have measured them. The overall behaviour can be characterized as "chaotic".

possible by overshooting the application throughput. The amount of lag-behind is visualized as shaded area: downward shading (below the application throughput) means an increase of the lag-behind, while the upwards shaded areas (beyond the application throughput) indicate a decrease of the lag-behind (catch-up). Once the lag-behind has been fully caught up, the network throughput suddenly jumps back to the application throughput (here visible in two cases).

Note that the existence of lag-behind areas is roughly corresponding to DRBD disconnect states, and in turn to DRBD inconsistent states of the secondary as long as the lag-behind has not been fully cought up. The very rough⁸ duration of the corresponding DRBD inconsistency phase is visualized as magenta line at the time scale.

Manager Hint 5.4: Optimum throughput via MARS

MARS utilizes the existing network bandwidth as best as possible in order to pipe through as much data as possible, provided that there exists some data requiring expedition. Conceptually, there exists no better way due to information theoretic limits (besides data compression).

Note that in average during a longer period of time, the network must have emough capacity for transporting all of your data. MARS cannot magically break through information-theoretic limits. It cannot magically transport terabytes of data in a few seconds over very slow modem⁹ lines. Only relatively short network problems / packet loss can be compensated, depending on the capacity of the /mars filesystem.

In case of lag-behind, the version of the data replicated to the secondary site corresponds to some time in the past. Since the data is always transferred in the same order as originally submitted at the primary site, the secondary never gets inconsistent. Your mirror always remains usable. Your only potential problem could be the outdated state, corresponding to some state in the past. However, the "as-best-as-possible" approach to the network transfer ensures that your version is always as up-to-date as possible even under ill-behaving network bottlenecks. There is simply no better way to do it. In presence of temporary network bottlenecks such as network congestion, there exists no better method than prescribed by the information theoretic limit (red line, neglecting data compression).

In order to get all of your data through the line, somewhen the network must be healthy again. Otherwise, data will be recorded until the capacity of the /mars/ filesystem is exhausted, leading to an emergency mode (see mars-user-manual.pdf).

Manager Hint 5.5: Risk reduction via MARS

MARS' property of never sacrificing local data consistency (at the possible cost of actuality, as long as you have enough capacity in /mars/) is called **Anytime Consistency**.



Even when the capacity of /mars/ is exhausted and thus emergency mode is entered, the

⁸Of course, this visualization is not exact. On one hand, the DRBD inconsistency phase may start later as depicted here, because it only starts after the first automatic disconnect, upon the first automatic re-connect. In addition, the amount of resync data may be smaller than the amount of corresponding MARS transaction logfile data, because the DRBD bitmap will coalesce multiple writes to the same block into one single transfer. On the other hand, DRBD will transfer no data at all during its disconnected state, while MARS continues its best. This leads to a prolongation of the DRBD inconsistent phase. Depending on properties of the workload and of the network, the real duration of the inconsistency phase may be both shorter or longer.

⁹A certain colleague at 1&1 is using MARS for a private application: CDP = Continuous Data Protection of a critical Windows VM over his home DSL line.

5. Use Cases for MARS

replicas will *not* become inconsistent by themselves. However, when the emergency mode is later *cleaned up* for a replica via marsadm invalidate, it will become *temporarily* inconsistent during the fast full sync.

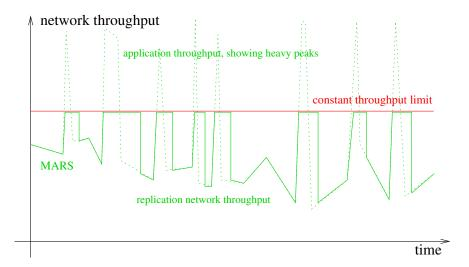
When you have a total of $k \geq 3$ replicas, you don't need to invalidate them *all in parallel*. By cascading the full syncs sequentially, you can retain some consistent, but outdated replica for the meantime, until all sync have finished.

Conclusion: you can even use **traffic shaping** on MARS' TCP connections in order to globally balance your network throughput (of course at the cost of actuality, but without sacrificing local data consistency). If you would try to do the same with DRBD, you could easily provoke a disaster. MARS simply tolerates any network problems, provided that there is enough disk space for transaction logfiles. Even in case of completely filling up your disk with transaction logfiles after some days or weeks, you will not lose local consistency anywhere.

Details 5.3: Simple traffic shaping be default

Newer versions of MARS are automatically setting the so-called TOS fields in standard TCP/IP packets for you, which is backwards compatible with the newer DSCP feature. You just need to properly configure your network equipment for this type of traffic shaping, unless it isn't already enabled by default from various network vendors. In the latter case, you don't need to do anything, in order to get some improvements by automatic traffic shaping for free. Details are in mars-user-manual.pdf.

Finally, here is yet another scenario where MARS can cope with the situation:



This time, the network throughput limit (solid red line) is assumed to be constant. However, the application workload (dotted green line) shows some heavy peaks. We know from our 1&1 datacenters that such an application behaviour is very common (e.g. in case of certain kinds of DDOS attacks etc).

When the peaks are exceeding the network capacities for some short time, the replication network throughput (solid green line) will be limited for a short time, stay a little bit longer at the limit, and finally drop down again to the normal workload.

Manager Hint 5.6: Resilience against load peaks

In other words, you get a flexible buffering behaviour, coping with application load peaks.

Similar scenarios (where both the application workload has peaks and the network is flaky to some degree) are rather common.

If you would use DRBD in place of MARS, you were likely to run into regular application performance problems and/or frequent automatic disconnect cycles, depending on the height and on the duration of the peaks, and on network resources. As observed at 1&1, even permanent data loss is possible, with some residual probability.

5.2. Long Distances / High Latencies

Details 5.4:

In general and in some theories, latencies are conceptually independent from throughput, at least to some degree. There exist all 4 possible combinations:

- 1. There exist communication lines with high latencies but also high throughput. Examples are raw fibre cables at the ground of the Atlantic.
- 2. High latencies on low-throughput lines is very easy to achieve. If you never saw it, you never ran interactive vi over ssh in parallel to downloads on your old-fashioned modem line.
- 3. Low latencies need not be incompatible with high throughput. See Myrinet, InfiniBand or high-speed point-to-point interconnects, such as modern RAM busses.
- 4. Low latency combined with low throughput is also possible: in an ATM system (or another pre-reservation system for bandwidth), just increase the multiplex factor on low-capacity but short lines, which is only possible at the cost of assigned bandwidth.

In the *internet* practice, it is very likely that **high network latencies will also lead to worse throughput**, because of the *conqestion control algorithms* running all over the world.

We have experimented with extremely large TCP send/receive buffers plus various window sizes and congestion control algorithms over long-distance lines between the USA and Europe. Yes, it is possible to improve the behaviour to some degree. But magic does not happen. Natural laws like Einstein's laws and Kirchhoff's laws (see section Kirchhoff's Law: Suitability of Storage Networks) will always hold. You simply cannot travel faster than the speed of light, and you cannot bypass the information theoretic limits of your transport media.

Our experience leads to the following rule of thumb, not formally proven by anything, but just observed in practice:

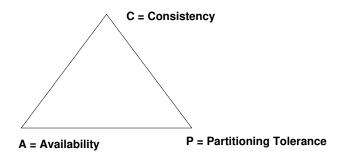
Manager Hint 5.7: Safety rule for synchronous replication

In general, synchronous data replication (not limited to applications of DRBD) works reliably only over distances < 50 km, or sometimes even less.

There may be some exceptions¹⁰, e.g. when dealing with low-end workstation loads. But when you are **responsible** for a whole datacenter and/or for **enterprise-critical data**, don't waste your time by trying (almost) impossible things. We recommend to use MARS in such use cases.

5.3. Explanation via CAP Theorem

¹⁰We have heard of cases where even less than 50 km were not working with DRBD. It depends on application workload, on properties of the line, and on congestion caused by other traffic. Some other people told us that according to their experience, much lesser distances should be considered operable, only in the range of a few single kilometers. However, they agree that DRBD is rock stable when used on crossover cables.



The famous CAP theorem, also called Brewer's theorem, is important for a deeper understanding of the differences between DRBD and MARS. A good explanation can be found at https://en.wikipedia.org/wiki/CAP_theorem (retrieved July 2018).

The CAP theorem states that only 2 out of 3 properties can be achieved at the same time, when a Distributed System is under pressure: C = Consistency means Strict Consistency at the level of the distributed system (which is not the same as strict consistency inside of one of the local systems), <math>A = Availability = intuitively clear from a user's perspective, and <math>P = Partitioning Tolerance = the network may have its own outages at any time (which is a negative criterion).

As explained in the Wikipedia article, the P = Partitioning Tolerance is a property which is imporant at least in wide-distance data replication scenarios, and possibly in some other scenarios. There the property P cannot be chosen at runtime, but is given by setup of the Distributed System.

5.3.1. CAP Differences between DRBD and MARS

If you are considering only short distances like passive crossover cables between racks, then (and only then) you may assume(!) that no effort for achieving property P is required, because it it is already given for free. Then, and only then, you can get both A and C at the same time, without sacrificing P, because P is already for free by assumption. In such a passive crossover cable scenario, getting all three properties C and A and P is possible, similarly to an explanation in the Wikipedia article.

Newer types of network cables for 10 GBit and more (e.g. SFP+) may have some active chips internally in their plugs. Suchalike technologies are no longer passive. Consequently, the assumption "passive component which cannot fail" is no longer true by construction.

Relying on the assumption "P is for free = the network cannot fail" leads us to classical use cases for DRBD: when both DRBD replicas are always staying physically connected via a passive crossover cable (which is assumed to never break down), you could potentially get both strict global consistency and availability.

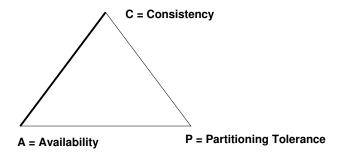
Whether this is real in practice for DRBD, is a different story. It depends on the *implementation* of DRBD. Some sysadmins at 1&1 Ionos have made the experience that there is no 100% CAP guarantee, regardless of DRBD protocol configuration, while they were testing only some cases where only *one* of the DRBD nodes was failing¹¹. Both C and A are provided by DRBD during connected state, while P is *assumed* to be provided by a passive component.

By addition of iSCSI failover (e.g. ALUA and similar technologies), it *should* be possible to achieve A, even in case of single storage node failures, while retaining C from the viewpoint 12 of the application.

This is explained by the thick line in the following variant of the graphics, which is only valid for passive crossover cables where P need not be guaranteed by the replication because it is already assumed for free:

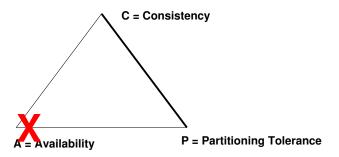
¹¹In addition, you will need some further components like Pacemaker, iSCSI failover, etc. These might also be involved in the practically observed behaviour.

¹²Notice: the CAP theorem does not deal with node failures, only with network failures. Node failures would always violate C by some "strong" definition. By some "weaker" definition, the downtime plus recovery time (e.g. DRBD re-sync) can be taken out of the game. Notice: while a node can always "know" whether it has failed (at least after reboot), network failures cannot be distinguished from failures of remote nodes in general. Therefore node failures and network failures are fundamentally different by their nature.

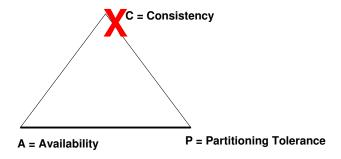


Now look at the case of a truly Distributed System, where P cannot be assumed as for free. For example, try to use DRBD in a long-distance replication scenario. There we cannot assume P as already given. We **must** *tolerate* replication network outages. DRBD is reacting to this differently in two different modes.

First we look at the (short) time interval *before* DRBD recognizes the replication network incident, and before it leaves the **connected** state. During this phase, the application IO will **hang** for some time, indicating the (temporary) sacrifice (from a user's perspective) by a red X:



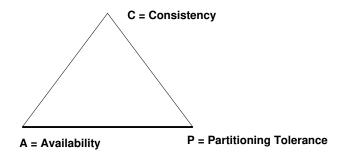
Because Availability is one of the highest goods of enterprise-critical IT operations, you will typically configure DRBD such that it automatically switches to some variant of a disconnected state after some timeout, thereby giving up consistency between both replicas. The red X indicates not only loss of global strict consistency in the sense of the CAP theorem, but also that your replica will become Inconsistent during the following re-sync:



You may wonder what the difference to MARS is. As explained in section Architectural Properties of Cloud Storage, MARS is not only intended for wide distances, but also for Cloud Storage where no strict consistency is required at global level by definition, but instead Eventually Consistent is the preferred model for the Distributed System. Therefore, *strict* consistency (in the sense of the CAP theorem) is *not required by definition*.

Consequently, the red X is not present in the following graphics, showing the state where MARS is remaining *locally consistent* all the time¹³, even when a network outage occurs:

¹³Notice that the *initial* full sync is not considered here, neither for DRBD, nor for MARS. Setup of the Distributed System is its own scenario, not considered here. Repair of a damaged system is also a different scenario, also not considered here. Notice the MARS' emergency mode also belongs to the class of "damages", as well as DRBD' disk failure modes, where is has some additional functionality compared to the current version of MARS.



Notice: MARS does not guarantee strict consistency between LV replicas at the level of the Distributed System, but only Eventually Consistent. However, at the same time it also guarantees strict consistency locally, and even at each of the passive replicas, each by each. Don't confuse these different levels. There are two different consistency guarantees at different levels, both at the same time. This might be confusing if you are not looking at the system at different levels: (1) overall Distributed System versus (2) each of the local system instances.

Why does MARS this? Because a better way is not possible at all. The CAP theorem tells us that there exists no better way when both A has to be guaranteed (as almost everywhere in enterprise-critical IT operations except database systems), and P has to be ensured in georedundant datacenter disaster scenarios or some other scenarios. Similarly to natural laws like Einstein's laws of the speed of light, there does not exist a better way!

Manager Hint 5.8: Solution classification of DRBD

Conclusion from the CAP theorem: when P is a hard requirement, don't use DRBD (or any other synchronous replication implementation) for long-distance and/or true Cloud Storage scenarios. It is only well-suited for short-distance crossover cable scenarios.

The red X is in particular problematic during re-sync, after the network has become healthy again (cf section Behaviour of DRBD). MARS has no red X at C because of its **Anytime Consistency**, which refers to *local* consistency, and which is violated by DRBD during certain important phases of its regular operation.

Manager Hint 5.9: Impossible requirements

If you think that you require alle three properties C+A+P, but you don't have passive crossover cables over short distances, you are requiring something which is **impossible** in general. You need give up one of them, at least with a certain probability.

There exists no solution, with whatever component, or from whatever commercial storage vendor. Although some "marketing drones" are claiming the impossible, e.g. by citing *examples*, which are then incorrectly generalized. You might have luck, and there might be *exceptional examples* where all three C+A+P were ok, **by chance**. But there remains a **risk**. The CAP theorem is as hard as Einstein's natural laws are.

You need a conscious decision about **priorities**, which property to drop first. Rethink your complete concept, from end to end. Something is wrong, somewhere. Ignoring a fundamental law like CAP on enterprise-critical use cases can endanger a company and/or your career.

5.3.2. CAP Commonalities between DRBD and MARS

In this subsection, we look at the case that P is not for free, but has to be ensured by the Distributed Storage system.

You may have noticed that MARS' ordinary CAP behaviour is similar to DRBD's CAP picture in disconnected state, or during similar states when the replication network is interrupted.

Replication network interruption is also known as "Network Partitioning". This is where property P = Partitioning Tolerance comes into play.

When a network partition has *actually occurred*, both DRDB and MARS allow you to do the same: you may **forcefully switch** the **primary** role, which means activation of a former **secondary** node. In such a situation, you can issue commands like **drbdadm primary** --force or **marsadm primary** --force. It is no accident that both commands are looking similar to each other.

The outcome will be the same: you will most likely get a SplitBrain situation.

The possibility of getting a split brain is no specific property of neither DRBD nor MARS. It will also happen with any other replication system, whether synchronous or asynchronous.

It is one of the consequences from the CAP theorem when (1a) P has to be assured, and (1b) a network partition has *actually occurred*, and (2) when A = Availability is enforced at both sides of the network partition. The result is that C = global Consistency may be violated, by creation of two or more versions of the data.

Details 5.5:

Fortunately, there is a method for *dynamic* control of SplitBrain at *runtime*. The decision about forceful creation of SplitBrain can be made *dynamically dependent* on further external factors, like current customer demands, or forecasts, etc.

Careful: at least for some application classes, it is a bad idea to systematically create split brain via automatic cluster managers, e.g. Pacemaker or similar. As explained in section 6.1 on page 136, some cluster managers were originally constructed for truly shared disk scenarios, where no split brain can occur by construction. Using them in masses on versioned data in truly distributed systems can result in existential surprises, once a bigger network partition and/or a flaky replication networks triggers them in masses, and possibly at unexpected moments.

Manager Hint 5.10:

Split brain should not be provoked when not absolutely necessary.

Split brain resolution is all else but easy *in general*. When the data is in a generic block device, you typically will have no general means for *merging* both versions. This means, split brain resolution is typically only possible by **throwing away** some of the versions.

This kind of split brain resolution problem is not specific for DRBD or MARS. It is a fundamental property of Distributed Systems, and the difficulty of resolution is an inherent property of generic block devices.

DRBD and MARS have some commands like drbdadm invalidate or marsadm invalidate for this. Again, the similarity is no accident.

Notice that classical filesystems aren't typically better than raw block devices. There are even more possibilities for tricky types of **conflicts** (e.g. on path names in addition to file content). Anyway, long-distance replication should not be done at filesystem layer, see section Performance Penalties by Choice of Replication Layer.

Similary, BigCluster object stores are often suffering from similar (or even worse) problems, because higher application layers may have some hidden internal dependencies between object versions, while the object store itself is agnostic of version dependencies in general¹⁴.

Cautious: when stacking block devices or filesystems, or any other complex *structured* aggregates on top of some BigCluster object store, you are creating another fundamental risk,

¹⁴There exists lots of types of potential dependencies between objects. Timely ones are easy to capture, but this is not sufficient in general for everything.

in addition to Dijkstra regressions explained in section Negative Example: object store implementations mis-used as backend for block devices / directory or pointer structures / POSIX filesystems. Several types¹⁵ of object stores will not magically resolve any split brain for you. Check whether your favorite object store implementation has some kind of equivalent of a primary --force command. If it doesn't have one, or only a restricted one, you should be alerted. In case of a long-lasting(!) storage network partition, you might need suchalike desperately for ensuring A, even at the cost of C¹⁶.

Check: whether you need this is heavily depending on the *application class* (see also the Cloud Storage definition in section Architectural Properties of Cloud Storage). If you *would* need it, but you are **not prepared for suchalike scenarios at your enterprise-critical** data, it could cost you a lot of money and/or reputation and/or even your existence.

Notice: the *concept* of SplitBrain is occurring almost everywhere in truly Distributed Systems when C can be violated in favour of A+P. It is a very general consequence¹⁷ of the CAP theorem.

The only reliable way for avoiding split brain in truly distributed systems would be: don't insist on A = Availability. Notice that there exist only a few application classes, like certain types of banking, where C is typically a higher good than A.

Notice that both DRBD and MARS are supporting suchalike application classes also: just don't add the option --force to the primary switch command.

However: even in banking, some *extremely extraordinary* scenarios might occur, where sacrifice of C in favour of A could be necessary (e.g. when *manual cleanup* of C is cheaper than long-lasting violations of A).

Manager Hint 5.11: Summary CAP decisions

Both DRBD and MARS have some emergency measure for killing C in favour of A. It requires your **conscious decision** whether / where / when to use it, *or not*.

5.4. Higher Consistency Guarantees vs Actuality

We already saw in section Network Bottlenecks that certain types of network bottlenecks can easily (and reproducibly) destroy the consistency of your DRBD secondary, while MARS will preserve local consistency at the cost of actuality (anytime consistency).

Details 5.6:

Some people, often located at database operations, are obtrusively arguing that actuality is such a high good that it must not be sacrificed under any circumstances. Anyone arguing this way has at least the following choices (list may be incomplete):

1. None of the above use cases for MARS apply. For instance, short distance replication over crossover cables is sufficient, and the network is reliable enough such that bottlenecks can never occur (e.g. because the total load is extremely low,

¹⁵Notice: BigCluster architectures are typically discriminating between between client servers and storage servers. This will typically introduce some more possibilities into the game, such as forced client failover, independently from forced storage failover.

¹⁶Notice that the C functionality is often not implemented by the object store itself (which typically provides only eventually consistent at object granularity), but implemented by the distributed block device or distributed filesystem, if it is implemented at all. There is a fundamental problem with at least 3 different granularities to be resolved: in order to guarantee strict consistency at (1) aggregate granularity, which is independent from the (2) network partition granularity, in general multiple versions of objects may be required at (3) object granularity. Does your object store have a means for this, similarly to multiversion databases, e.g. multiversion timestamp ordering?

¹⁷There exist only few opportunities for generic conflict resolution, even in classical databases where some knowledge about the structure of the data is available. Typically, there exist some more hidden dependencies than people are expecting. Lossless SplitBrain resolution will thus need to be implemented at application layer, if it is possible at all.

or conversely the network is extremely overengineered / expensive), or the occurrence of bottlenecks can provably be taken into account. In such cases, DRBD is clearly the better solution than MARS, because it provides better actuality than the current version of MARS, and it uses up less disk resources.

- 2. In the presence of network bottlenecks, people didn't notice and/or didn't understand and/or did under-estimate the risk of accidental invalidation of their DRBD secondaries. They should carefully check that risk. They should convince themselves that the risk is *really* bearable. Once they are hit by a *systematic chain* of events which *reproducibly* provoke the bad effect, it is too late^a.
- 3. In the presence of network bottlenecks, people found a solution such that DRBD does not automatically re-connect after the connection has been dropped due to network problems (c.f. ko-count parameter). So the risk of inconsistency appears to have vanished. In some cases, people did not notice that the risk has not completely vanished, and/or they did not notice that now the actuality produced by DRBD is even drastically worse than that of MARS (in the same situation). It is true that DRBD provides better actuality in connected state, but for a full picture the actuality in disconnected state must not be neglected. So they didn't notice that their argumentation on the importance of actuality may be fundamentally wrong. A possible way to overcome that may be re-reading section Behaviour of MARS and comparing its outcome with the corresponding outcome of DRBD in the same situation.
- 4. People do not know the CAP theorem (see section Explanation via CAP Theorem), and are trying to require something which simply is **impossible**.
- 5. People are stuck in contradictive requirements because the current version of MARS does not yet support synchronous or pseudo-synchronous operation modes. This should be resolved some day.

A common misunderstanding is about the actuality guarantees provided by filesystems. The buffer cache / page cache uses by default a **writeback strategy** for performance reasons. Even modern journalling filesystems will (by default) provide only consistency guarantees, but no strong actuality guarantee. In case of power loss, some transactions may be even *rolled back* in order to restore consistency. According to POSIX¹⁸ and other standards, the only *reliable* way to achieve actuality is usage of system calls like sync(), fsync(), fdatasync(), flags like O_DIRECT, or similar. For performance reasons, the *vast majority of applications* don't use them at all, or use them only sparingly!

It makes no sense to require strong actuality guarantees from any block layer replication (whether DRBD or future versions of MARS) while higher layers such as filesystems or even applications are already sacrificing them!

In summary, the **anytime consistency** provided by MARS is an argument you should consider, even if you need an extra hard disk for transaction logfiles.

^aSome people seem to need a bad experience before they get the difference between risk caused by reproducible effects and inverted luck.

^bHint: what's the *conceptual* difference beween an automatic and a manual re-connect? Yes, you can try to *lower* the risk in some cases by transferring risks to human analysis and human decisions, but did you take into account the possibility of human errors?

^cHint: a potential hurdle may be the fact that the current format of /proc/drbd does neither display the timestamp of the first *relevant* network drop nor the total amount of lag-behind user data (which is *not* the same as the number of dirty bits in the bitmap), while marsadm view can display it. So it is difficult to judge the risks. Possibly a chance is inspection of DRBD messages in the syslog, but quantification could remain hard.

 $^{^{18}\}mathrm{The}$ above argumentation also applies to Windows file systems in analogous way.

Requirements of Long-Distance Replication

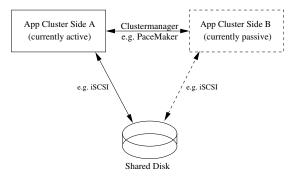
6.1. Avoiding Inappropriate Clustermanager Types for Medium and Long-Distance Replication

This section addresses some wide-spread misconceptions. Its main target audience is userspace developers, but others may profit from detailed explanations of problems and pitfalls. When the problems described in this section are solved somewhen in future, this section will be shortened and some relevant parts moved to the appendix.

Doing $\mathbf{H}\mathbf{A} = \mathbf{High}$ Availability (see section What is $\mathbf{H}\mathbf{A} = \mathbf{High}$ Availability) wrong at *concept level* may easily get you into trouble, and may cost you several millions of $\mathfrak C$ or \$ in larger installations, or even knock you out of business when disasters are badly dealt with at higher levels such as clustermanagers.

6.1.1. General Cluster Models

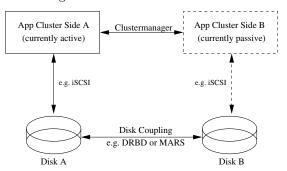
The most commonly known cluster model is called **shared-disk**, and typically controlled by clustermanagers like PaceMaker:



The most important property of shared-disk is that there exists only a single disk instance. Nowadays, this disk often has some *internal* redundancy such as RAID. At *system* architectre layer / network level, there exists no redundant disk at all. Only the application cluster is built redundantly.

It should be immediately clear that shared-disk clusters are only suitable for short-distance operations in the same datacenter, or better in the same room / rack. Although running one of the data access lines over short distances between very near-by datacenters (e.g. 1 km) would be theoretically possible, there would be no sufficient protection against failure of a whole datacenter.

Both DRBD and MARS belong to a different architectural model called shared-nothing:



The characteristic feature of a shared-nothing model is (additional) data redundancy at network level.

Shared-nothing "clusters¹" could theoretically be built for *any* distances, from short to medium to long distances. However, concrete technologies of disk coupling such as synchronous operation may pose practical limits on the distances (see chapter Use Cases for MARS).

In general, clustermanagers must fit to the model. Some clustermanager can be configured to fit to multiple models. If so, this must be done properly, or you may get into serious trouble.

Manager Hint 6.1:

Some people don't know, or they don't believe even when told them, that different architectural models like shared-disk or shared-nothing will *require* an *appropriate* type of clustermanager and/or at least a different configuration. Failing to do so, by selection of an inappropriate clustermanager type and/or an inappropriate configuration may be **hazardous**.



Pitfall: suchalike problems are typically appearing only during incidents.

It is dangerous to conclude from "stable ordinary operation" that the system is reliable. The real **risk** is that **data inconsistencies** are showing up at the **wrong moment**, when the clustermanager has to execute the right actions for compensation of a certain component failure.

Selection of the right model alone is not sufficient. Some, if not many, clustermanagers have not been designed for long distances (see section What is Geo-Redundancy).

As explained in section Special Requirements for Long Distances, long distances have further hard requirements. Disregarding them may be also hazardous!

6.1.2. Handover / Failover Reasons and Scenarios

From a sysadmin perspective, there exist a number of different **reasons** why the application workload must be switched from the currently active side A to the currently passive side B:

- 1. Some **defect** has occurred at cluster side A or at some corresponding part of the network.
- 2. Some **maintenance** has to be done at side A which would cause a longer downtime (e.g. security kernel update or replacement of core network equipment or maintainance of UPS or of the BBU cache etc hardware isn't 24/7/365 in practice, although some vendors claim it it is either not really true, or it becomes extremely expensive).

Both reasons are valid and must be automatically *handled* (but not necessarily automatically *triggered*) in larger installations. In order to deal with all of these reasons, the following basic mechanisms can be used in either model:

- 1. **Failover** (triggered either manually or automatically)
- 2. Handover (triggered manually²)

It is important to not confuse handover with failover at concept level. Not only the reasons / preconditions are very different, but also the *requirements*.

¹Notice that the term "cluster computing" usually refers to short-distance only. Long-distance coupling should be called "grid computing" in preference. As known from the scientific literature, grid computing requires different concepts and methods in general. Only for the sake of simplicity, we use "cluster" and "grid" interchangeably.

 $^{^2 \}mbox{Automatic triggering could}$ be feasible for prophylactic treatments.

Example 6.1:

Precondition for handover is that both cluster sides are healthy, while precondition for failover is that some really relevant(!) failure has been detected somewhere (whether this is really true is another matter). Typically, failover must be able to run in masses, while planned handover often has lower scaling requirements.

Not all existing clustermanagers are dealing with all of these cases (or their variants) equally well, and some are not even dealing with some of these cases / variants at all.

Some clustermanagers cannot easily express the concept of "automatic triggering" versus "manual triggering" of an action. There exists simply no cluster-global switch which selects either "manual mode" or "automatic mode" (except when you start to hack the code and/or write new plugins; then you might notice that there is no sufficient architectural layering / sufficient separation between mechanism and strategy).


Manager Hint 6.2:

Being forced to permanently use an automatic mode for **triggering** several hundreds or even thousands of clusters is not only boring, but bears a **considerable risk** when automatics do a wrong decision at hundreds of instances in parallel.

6.1.3. Granularity and Layering Hierarchy for Long Distances

Many existing cluster manager solutions are dealing with a single cluster instance, as the term "cluster manager" suggests. However, when running several hundreds or thousands of cluster instances, you likely will not want to manage each of them individually. In addition, failover should not only be triggered (not to be confused with executed) individually at cluster level, but likely also at a higher granularity such as a room, or a whole datacenter. Otherwise, some chaos is likely to happen.

Here is what you probably will **need**, possibly in difference to what you may find on the market (whether OpenSource or not). For simplicity, the following diagram shows only two levels of granularity, but can be easily extended to multiple layers of granularity, or to some concept of various *subsets of clusters*:



Notice that many existing clustermanager solutions are not addressing the datacenter granularity at all. Typically, they use concepts like **quorums** for determining failures at cluster level solely, and then immediately executing failover of the cluster, sometimes without clean architectural distinction between trigger and execution (similar to the "separation of concerns" between **mechanism** and **strategy** in Operating Systems). Sometimes there is even no internal software layering / modularization according to this separation of concerns at all.

When there is no distinction between different levels of granularity, you are hopelessly bound to a non-extensible and thus non-adaptable system when you need to operate masses of clusters.

Manager Hint 6.3: Minimum requirements for larger installations

A lacking distinction between automatic mode and manual mode in a cluster management solution, and/or lack of corresponding architectural software layers is not only a blatant ignoration of well-established best practices of software engineer-

ing, but will bind you even more firmly to an inflexible system, producing direct and indirect long-term follow-up cost.

Terminology: for practical reasons, we use the general term "clustermanager" also for speaking about layers dealing with higher granularity, such as datacenter layers, and also for long-distance replication scenarios, although some terminology from grid computing would be more appropriate in a scientific background.

Please consider the following: when it comes to long-distance HA, the above layering architecture is also motivated by vastly different numbers of instances for each layer. Ideally, the topmost automatics layer should be able to overview several datacenters in parallel, in order to cope with (almost) global network problems such as network partitions. Additionally, it should also detect single cluster failures, or intermediate problems like "rack failure" or "room failure", as well as various types of (partial / intermediate) (replication) network failures. Incompatible decisions at each of the different granularities would be a no-go in practice. Somewhere and somehow, you need one single³ top-most logical problem detection / ranking instance, which should be internally distributed of course, typically using some distributed consensus protocol; but in difference to many published distributed consensus algorithms it should be able to work with *multiple* granularities at the same time.

6.1.4. Discussion of Handover / Failover Methods

6.1.4.1. Failover Methods

Manager Hint 6.4:

Failover methods are only needed in case of an incident. They should not be used for regular handover, because preconditions are different. Inappropriate merges of both method classes will cause unnecessary indirekt cost.

STONITH-like Methods STONITH = Shoot The Other Node In The Head

These methods are widely known, although they have several serious drawbacks. Some people even believe that any clustermanager must always have some STONITH-like functionality. This is wrong. There *exist* alternatives, as shown in the next paragraph.

A historical motivation for STONITH was prevention of illegal modifications of the shared disk by amok-running defective clients. In those ancient times, disks were passive mechanical components, while their disk controller was often belongig to the server. In modern sharednothing scenarios, this motivation does no longer exist. Anyway, you can achieve disk fencing by various software means nowadays.



The most obvious drawback is that STONITH will always create a damage, by definition.

Example 6.2:

Typical contemporary STONITH implementations are using IPMI and relatives for automatically powering off your server, or at least pushing the (virtual) reset button. This will always create a certain type of damage: the affected systems will definitely not be available, at least for some time until it has (manually) rebooted.

³If you have logical pairs of datacenters which are firmly bound together, you could also have several topmost automatics instances, e.g. for each pair of datacenters. However, that would be very inflexible, because then you cannot easily mix locations or migrate your servers between data centers. Using k>2 replicas with MARS would also become a nightmare. In your own interest, please don't create any concepts where masses of hardware are firmly bound to fixed constants at some software layers.

6. Requirements of Long-Distance Replication

The STONITH damage leads to a *conceptual* contradiction: the reason for starting failover is that you want to restore availability as soon as possible, but in order to do so you will first *destroy* the availability of a particular *component*. This may be counter-productive.

Example 6.3:

When your hot standby node B does not work as expected, or if it works even *worse* than A before, you will *at least* loose some time until you *can* become operational again at the old side A. In addition, pushing the reset button bears the **risk of unnecessary data loss** from RAM buffers not yet written to disk, and in turn to **risk of data inconsistencies**, like need for a filesystem check. When some of the hardware is defective, like for example the boot disk or the boot sector, the system may not come up at all after reset.

Example 6.4: STONITH variant for shared-nothing

Here is an example method for handling a failure scenario. The old active side A is assumed to be no longer healthy anymore. The method uses a sequential state transition chain with a STONITH-like step:

Phase1 Check whether the hot standby B is currently usable. If this is violated (which may happen during certain types of disasters), abort the failover for any affected resources.

Phase2 Try to shutdown the damaged side A (in the hope that there is no serious damage).

Phase3 In case phase2 did not work during a grace period / after a timeout, assume that A is badly damaged and therefore STONITH it.

Phase4 Start the application at the hot standby B.

Notice: any cleanup actions, such as **repair** of defective hard- or software etc, are outside the scope of failover processes. Typically, they are executed much later when restoring redundancy.

Also notice: this method is a *heavily* distributed one, in the sense that sequential actions are alternated multiple times on different hosts. This is known to be cumbersome in distributed systems, in particular in presence of network problems.

Phase4 in more detail for DRBD, augmented with some pseudo code for application control:

- 1. at side B: drbdadm disconnect all
- 2. at side B: drbdadm primary --force all
- 3. at side B: applicationmanager start all

The same phase4 using MARS:

- 1. at side B: marsadm pause-fetch all
- 2. at side B: marsadm primary --force all
- 3. at side B: applicationmanager start all

This sequential 4-phase method is far from optimal, for the following reasons:

• The method tries to handle both failover and handover scenarios with one single sequential receipe. In case of a true failover scenario where it is already known for sure that side A is badly damaged, this method will unnecessarily waste time for phase 2. This could be fixed by introduction of a conceptual distinction between handover and failover, but it would not fix the following problems.

- Before phase 4 is started (which will re-establish the service from a user's perspective), a lot of time is wasted by *both* phases 2 *and* 3. Even if phase 2 would be skipped, phase 3 would unnecessarily cost some time. In the next paragraph, an alternative method is explained which eliminates any unnecessary waiting time at all.
- The above method is adapted from the shared-disk model. It does not take advantage of the shared-nothing model, where further possibilities for better solutions exist.
- In case of long-distance network partitions and/or sysadmin / system management subnetwork outages, you may not even be able to (remotely) execute STONITH at all. Thus the above method misses an important failure scenario.

Some people seem to have a *binary* view at the healthiness of a system: in their view, a system is either operational, or it is damaged. This kind of view is ignoring the fact that some systems may be half-alive, showing only *minor* problems, or occurring only from time to time.

It is obvious that damaging a healthy system is a bad idea by itself. Even *generally* damaging a half-alive system in order to "fix" problems is not generally a good idea, because it may increase the damage when you don't know the *real* reason⁴.

Even worse: in a distributed system⁵ you sometimes *cannot(!)* know whether a system is healthy, or to what degree it is healthy. Typical STONITH methods as used in some contemporary clustermanagers are **assuming a worst case**, even if that worst case is currently not for real.

Details 6.1: Advice

Avoid the following **fundamental flaws** in failover concepts and healthiness models, which apply to implementors / configurators of clustermanagers:

- Don't mix up knowledge with conclusions about a (sub)system, and also don't mix this up with the real state of that (sub)system. In reality, you don't have any knowledge about a complex distributed system. You only may have *some* knowledge about *some* parts of the system, but you cannot "see" a complex distributed system as a whole. What you think is your knowledge, isn't knowledge in reality: in many cases, it is *conclusion*, not knowledge. Don't mix this up!
- Some systems are more complex than your model of it. Don't neglect important parts (such as networks, routers, switches, cables, plugs) which may lead you to wrong conclusions!
- Don't restrict your mind to boolean models of healthyness. Doing so can easily create unnecessary damage by construction, and even at concept level. You should know from software engineering that defects in concepts or models are much more serious than simple bugs in implementations. Choosing the wrong model cannot be fixed as easily as a typical bug or a typo.
- Try to deduce the state of a system as **reliably** as possible. If you don't know something for sure, don't generally assume that it has gone wrong. Don't confuse missing knowledge with the conclusion that something is bad. Boolean algebra restricts your mind to either "good" or "bad". Use at least **tri-state algebra** which has a means for expressing "**unknown**". Even better: attach a probability to anything you (believe to) know. Errare humanum est: nothing is absolutely for sure.
- Oversimplification: don't report an "unknown" or even a "broken" state for a complex system whenever a smaller subsystem exists for which you have some knowledge (or you can conclude something about it with reasonable evidence).

⁴Example, occurring in masses: an incorrectly installed bootloader, or a wrong BIOS boot priority order which unexpectedly lead to hangs or infinite reboot cycles once the DHCP or BOOTP servers are not longer available / reachable.

⁵Notice: the STONITH concept is more or less associated with short-distance scenarios where **crossover cables** or similare equipment are used. The assumption is that crossover cables can't go defective, or at least it would be an extremely unlikely scenario. For long-distance replication, this assumption is simply not true.

Otherwise, your users / sysadmins may draw wrong conclusions, and assume that the whole system is broken, while in reality only some minor part has some minor problem. Users could then likely make wrong decisions, which may then easily lead to bigger damages.

- Murphy's law: **never assume that something can't go wrong!** Doing so is a blatant misconception at topmost level: the *purpose* of a clustermanager is creating High Availablity (HA) out of more or less "unreliable" components. It is the damn duty of both a clustermanager and its configurator to try to compensate any failures, regardless of their probability a, as best as possible.
- Never confuse **probability** with **expectancy value!** If you don't know the mathematical term "expectancy value", or if you don't know what this means in practice, don't take responsibility for millions of $\mathfrak C$ or $\mathfrak S$.
- When operating masses of hard- and software: never assume that a particular failure can occur only at a low number of instances. There are *unknown(!)* systematic errors which may pop up at the wrong time and in huge masses when you don't expect them.
- Multiple layers of fallback: *any* action can fail. Be prepared to have a plan B, and even a plan C, and even better a plan D, wherever possible.
- Never increase any damage anywhere, unnecessarily! Always try to miminize any
 damage! It can be mathematically proven that in deterministic probabilistic systems having finite state, increases of a damage level at the wrong place will introduce an additional risk of getting into an endless loop. This is also true for
 nondeterministic systems, as known from formal language theory^b.
- Apply the **best effort principle**. You should be aware of the following fact: in general, it is impossible to create an *absolutely reliable system* out of unreliable components. You can *lower* the risk of failures to any $\epsilon > 0$ by investing a lot of resources and of money, but whatever you do: $\epsilon = 0$ is impossible. Therefore, be careful with boolean algebra. Prefer approximation methods / optimizing methods instead. Always do *your* best, instead of trying to reach a *global* optimum which likely does not exist at all (because the ϵ can only *converge* to an optimum, but will never actually reach it).

The best effort principle means the following: if you discover a method for improving your operating state by reduction of a (potential) damage in a reasonable time and with reasonable effort, then **simply do it**. Don't argue that a particular step is no 100% solution for all of your problems. Any improvement is valuable. **Don't miss any valuable step** having reasonable cost with respect to your budget. Missing valuable measures which have low cost are certainly a violation of the best effort principle, because you are not doing your best. Keep that in mind.

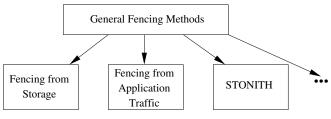
If you have understood this (e.g. deeply think at least one day about it), you will no longer advocate STONITH methods $in\ general$, when there are alternatives. STONITH methods are only valuable when you $know\ in\ advance$ that the final outcome (after reboot) will most likely be better, and that waiting for reboot will most likely $pay\ off$. In general, this condition is $not\ true$ if you have a healthy hot standby system. This should be easy to see. But there exist well-known cluster-manager solutions / configurations blatantly ignoring c this. Only when the former standby system does not work as expected (this means that all of your redundant systems are not healthy enough for your application), $only\ then^d$ STONITH is unevitable as a $last\ resort$ option.

In short: blindly using STONITH without true need during failover is a violation of the best effort principle. You are simply not doing your best.

• When your budget is limited, carefully select those improvements which make your system as reliable as possible, given your fixed budget.

- Create statistics on the duration of your actions. Based on this, try to get a balanced optimum between time and cost.
- Whatever actions you can **start in parallel** for saving time, do it. Otherwise you are disregarding the best effort principle, and your solution will be sub-optimal. You will require deep knowledge of parallel systems, as well as experience with dealing with problems like (distributed) races. Notice that *any* distributed system is *inherently parallel*. Don't believe that sequential methods can deliver an optimum solution in such a difficult area.
- If you don't have the **necessary skills** for (a) recognizing already existing parallelism, (b) dealing with parallelism at concept level, (c) programming and/or configuring parallelism race-free and deadlock-free (or if you even don't know what a race condition is and where it may occur in practice), then don't take responsibility for millions of $\mathfrak C$ or $\mathfrak S$.
- Avoid hard timeouts wherever possible. Use adaptive timeouts instead. Reason: depending on hardware or workload, the same action A may take a very short time on cluster 1, but take a very long time on cluster 2. If you need to guard action A from hanging (which is almost always the case because of Murphy's law), don't configure any fixed timeout for it. When having several hundreds of clusters, you would need to use the worst case value, which is the longest time occurring somewhere at the very slow clusters / slow parts of the network. This wastes a lot of time in case one of the fast clusters is hanging. Adaptive timeouts work differently: they use a kind of "progress bar" to monitor the progress of an action. They will abort only if there is no progress for a certain amount of time. Hint: among others, marsadm view-*-rest commands or macros are your friend.

ITON = Ignore The Other Node This strategy means fencing from application traffic, and can be used as an alternative to STONITH when done properly.



Fencing from application traffic is best suited for the shared-nothing model, but can also be adapted to the shared-disk model with some quirks.

^aNever claim that something has only low probability (and therefore it were not relevant). In the HA area, you simply **cannot know** that, because you typically have *sporadic* incidents. In extreme cases, the *purpose* of your HA solution is protection against 1 failure per 10 years. You simply don't have the time to wait for creating an incident statistics about that!

 $[^]b$ Finite automatons are known to be transformable to deterministic ones, usually by an exponential increase in the number of states.


cFor some special(!) cases of the shared-disk model, there exist some justifications for doing STONITH before starting the application at the hot standby. Under certain circumstances, it can happen that system A running amok could destroy the data on your single shared disk (example: a filesystem doubly mounted in parallel, which will certainly destroy your data, except you are using ocfs2 or suchalike). This argument is only valid for passive disks which are directly attached to both systems A and B, such that there is no external means for fencing the disk. In case of iSCSI running over ordinary network equipment such as routers or switches, the argument "fencing the disk is otherwise not possible" does not apply. You can interrupt iSCSI connections at the network gear, or you can often do it at cluster A or at the iSCSI target. Even commercial storage appliances speaking iSCSI can be remotely controlled for forcefully aborting iSCSI sessions. In modern times, the STONITH method has no longer such a justification. The justification stems from ancient times when a disk was a purely passive mechanical device, and its disk controller was part of the server system.

^dNotice that STONITH may be needed for (manual or partially automatic) repair in some cases, e.g. when you know that a system has a kernel crash. Don't mix up the repair phase with failover or handover phases. Typically, they are executed at different times. The repair phase is outside the scope of this section.

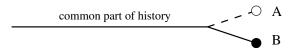
6. Requirements of Long-Distance Replication

The idea is simple: always route your application network traffic to the current (logically) active side, whether it is currently A or B. Just don't route any application requests to the current (logically) passive side at all.

For failover (and *only* for that), you *should not care about* any split brain occurring at the low-level generic block device:



Although having a split brain at the generic low-level block device, you now define the "logically active" and "logically passive" side by yourself by *logically ignoring* the "wrong" side as defined by yourself:



This is possible because the generic block devices provided by DRBD or MARS are completely **agnostic** of the "meaning" of either version A or B. Higher levels such as clustermanagers (or humans like sysadmins) can assign them a meaning like "relevant" or "not relevant", or "logically active" or "logically passive".

As a result of fencing from application traffic, the "logically passive" side will *logically* cease any actions such as updating user data, even if it is "physically active" during split-brain (when two primaries exist in DRBD or MARS sense⁶).

If you already have some load balancing at the network, or BGP, or another *mechanism* for dynamic routing, you already have an important part for the ITON method. Additionally, ensure by an appropriate *strategy* that your balancer status / BGP announcement etc does always coincide with the "logically active" side (recall that even during split-brain *you* must define "logically active" **uniquely**⁷ by yourself).

Example 6.5: Application fencing

Phase1 Check whether the hot standby B is currently usable. If this is violated (which may happen during certain types of disasters), do not start failover for any affected resources.

Phase2 Do the following in parallel^a:

- Start all affected applications at the hot standby B. This can be done with the same DRBD or MARS procedure as described in STONITH-like Methods.
- Fence A by fixedly routing all affected application traffic to B.

That's all which has to be done for a shared-nothing model. Of course, this will likely produce a split-brain (even when using DRBD in place of MARS), but that will not matter from a user's perspective, because the users will no longer "see" the "logically passive" side A through their network. Only during the relatively small time period where application traffic was going to the old side A while not replicated to B due to the incident, a very small number of updates *could* have gone lost. In fields like webhosting, this can be taken into account. Users will usually not complain when some (smaller amount of) data is lost due to split-brain. They will complain when the service is unavailable.

^aFor database applications where no transactions should get lost, you should slightly modify the order of operations: first fence the old side A, then start the application at standby side B. However, be

⁶Hint: some clustermanagers and/or some people seem to define the term "split-brain" differently from DRBD or MARS. In the context of generic block devices, split brain means that the *history* of both versions has been split to a Y-like **fork** (for whatever reason), such that re-joining them *incrementally* by ordinary write operations is no longer guaranteed to be possible. As a slightly simplified definition, you might alternatively use the definition "two incompatible primaries are existing in parallel", which means almost the same in practice. Details of formal semantics are not the scope of this treatment.

⁷A possible strategy is to use a Lamport clock for route changes: the change with the most recent Lamport timestamp will always win over previous changes.

warned that even this cannot guarantee that no transaction is lost. When the network between A and B is interrupted before the incident happens, DRBD will automatically disconnect, and MARS will show a lagbehind. In order to fully eliminate this possibility, you can either use DRBD and configure it to hang forever during network outages (such that users will be unable to commit any transactions at all), or you can use the shared-disk model instead. But in the latter case, you are introducing a SPOF at the single shared disk. The former case is logically almost equivalent to shared-disk, but avoiding some parts of the physical SPOF. In a truly distributed system, the famous CAP theorem is limiting your possibilities. Therefore, no general solution exists fulfilling all requirements at the same time.

This method is the **fastest** for restoring HA, because it doesn't try to execute any (remote) action at side A. Only from a sysadmin's perspective, there remain some cleanup tasks to be done during the following repair phase, such as split-brain resolution, which are outside the scope of this treatment.

By running the application fencing step *sequentially* (including wait for its partial successfulness such that the old side A can no longer be reached by any users) in front of the failover step, you may minimize the amount of lost data, but at the cost of total duration. Your service will take longer to be available again, while the amount of lost data could be *theoretically* somewhat smaller.

Details 6.2:

A few people might clamour when some data is lost. In long-distance replication scenarios with high update traffic, there is simply no way at all for guaranteeing that no data can be lost ever. According to the laws of Einstein and the laws of Distributed Systems like the famous CAP theorem (see section Explanation via CAP Theorem), this isn't the fault of DRBD+proxy or MARS, but simply the consequence of having long distances. If you want to protect against data loss as best as possible, and when you can afford it financially, then don't use k = 2 replicas. Use $k \ge 3$, and spread them over different distances, such as mixed small + medium + long distances. Future versions of MARS are planned to support adaptive pseudo-synchronous modes, which will allow individual adaptation to network latencies / distances.

The ITON method can be adapted to shared-disk by additionally fencing the common disk from the (presumably) failed cluster node A.

6.1.4.2. Handover Methods

Planned handover is conceptually simpler, because both sides must be (almost) healthy as a precondition. There are simply no pre-existing failures to deal with.

Here is an example using DRBD, some application commands denoted as pseudo code:

- 1. at side A: applicationmanager stop all
- 2. at side A: drbdadm secondary all
- 3. at side B: drbdadm primary all
- 4. at side B: applicationmanager start all

MARS already has a conceptual distinction between handover and failover. With MARS, it becomes even simpler, because a generic handover procedure is already built in:

- 1. at side A: applicationmanager stop all
- 2. at side B: marsadm primary all
- 3. at side B: applicationmanager start all

When using the systemd interface of marsadm (see mars-user-mnaual.pdf), this can be short-ened into only one command:

1. at side B: marsadm primary all

6.1.4.3. Hybrid Methods

In general, a planned handover may fail at any stage. Notice that such a failure is also a failure, but (partially) caused by the planned handover. You have the following alternatives for automatically dealing with such cases:

- 1. In case of a failure, switch back to the old side A.
- 2. Instead, forcefully switch to the new side A, similar to the methods described in section 6.1.4.1.

Similar options exist for a failed failover (at least in theory), but chances are lower for actually recovering if you have only k = 2 replicas in total.

Whatever you decide to do in what case in whatever priority order, whether you decide it in advance or during the course of a failing action: it simply means that according to the best effort principle, you should **never leave your system in a broken state** when there exists a chance to recover availability with any method.

Therefore, you should *implement* neither handover nor failover in their pure forms. Always implement hybrid forms following the best effort principle.

6.1.5. Special Requirements for Long Distances

Most contemporary clustermanagers have been constructed for short distance shared-nothing clusters, or even for *local* shared-nothing clusters (c.f. DRBD over crossover cables), or even for shared-disk clusters (*originally*, when their *concepts* were developed). Blindly using them for long-distance replication without modification / adaptation bears some additional risks.

- Notice that long-distance replication always requires a **shared-nothing** model.
- As a consequence, **split brain** can appear *regularly* during failover. There is no way for preventing it! This is an *inherent property* of distributed systems, not limited to MARS (e.g. also occurring with DRBD if you try to use it over long distances). Therefore, you *must* deal with occurrences of split-brain as a *requirement*.
- The probability of **network partitions** is much higher: although you should have been required by Murphy's law to deal with network partitions already in short-distance scenarios, it now becomes *mandatory*.
- Be prepared that in case of certain types of (more or less global) internet partitions, you may not be able to trigger STONITH actions at all. Therefore, fencing of application traffic is mandatory.

7. Advice for Managers and Architects

7.1. Maturity Considerations for Managers

7.1.1. Maturity of Architectures

Manager Hint 7.1:

Instances of storage system *architectures* (see section What is Architecture) typically have a **lifetime** of **decades**.

While implementations / components / storage vendors etc can often be exchanged or updated more frequently (typically lifecycles of 3 to 5 years for CAPEX reasons), **fundamental architectures** are much less flexible to change, and thus are *forcing* you into a **long-term strategy**.

In contrast, certain hardware technologies have a much lower lifetime, typically between 1 and 2 years. New server hardware / new disks / SSDs etc are hitting their market all the time, like waves in the ocean

System software technologies (OS layer) typically have a lifetime inbetween hardware and architecture lifetimes. Although their update cycles / minor release cycles are typically even faster than hardware releases, their fundamental product appearance points are rather stable¹. For example, the Linux kernel is now more than 20 years old, while its fundamental architecture has been copied from Unix and is now almost 50 years old.

Certain advocates are arguing with the *current* status of maturity of *components*. In a long-term business operated by professionals, there is an observable long-term trend:

Maturity of components is (almost) always improving over the years.

Of course, maturity is important. In sensible areas, so-called "banana software" may even kill you. In such a situation, the current maturity status is important. However, once an implementation is $mature\ enough$, and/or once only some nice-to-have features are deservable, the long-term maturity trend / forecast of implementations / components is more important than the current status. You can influence this with your long-term investment decisions.

There exists something which is even more important:

Maturity of fundamental architectures is most important, because they cannot improve. Architectures need to be $\underline{\text{right}}$ from scratch.

This is similar to mathematics: Pythagoras' theorem or Einstein's laws cannot be improved. They will last forever. At most, they can get old-fashioned or otherwise **outdated** / obsoleted. However, there are other chances and **opportunities**:

- New / better architetures may appear (rarely).
- Implementations of architectures should evolve slowly over time.
- Implementations may slowly migrate to other architectures, or even support multiple architectures at the same time (convergence properties).

¹Appearance of certain technologies may occur in hype cycles, caused by social effects. While there are founding wa ves for (sometimes similar) product classes, other solution appearances are more evenly spread over the decades. For example, appearance of many Unix clones / descendants appears to rather smoothly distributed over half a century.

Manager Hint 7.2: General advice

Pay more attention to fundamental architectures. Develop a <u>long-term strategy</u> for maturity of components and implementations.

7.1.2. Maturity of MARS

Notice that MARS itself is just a component. For a fully functional system, you will need some more infrastructure at several layers.

- MARS itself is in production since 2013, and on mass data (several petabytes) since 2014. MARS itself is *generic*, and can be used for a multitude of Linux application stacks.
- A cluster manager² is typically also needed for mass installations. You can use the systemd template engine of marsadm, see mars-user-manual.pdf, which is easily configurable by Linux sysadmins.
- Tpically, **monitoring** is anyway specific for each application stack. Adding some simple Icinga scripts or similar should be no problem for professional Linux admins.
- Automatic mass deployment: this is anyway specific for the deployment system used for your system plus application stack. At the moment, plugins for generic solutions like OpenStack etc are missing. This is an opportunity for other OpenSource projects!
- The **Football framework** is in mass production at 1&1 Ionos ShaHoLin since 2018. It has some plugin for driving the **systemd** cluster manager. Its plugin architecture should allow easy adaptation to other system and application stacks.
- Another opportunity for OpenSource projects: some web-based point-and-click dash-board similar to the Ceph Dashboard, but displaying and controlling sharded LVM pools which are replicated via MARS, and also controlling Football, would be a highly appreciated addendum.

7.2. Recommendations for Hard- and Software Project Setup

Big enterprises are often binding their technical projects (whether developmental or operational ones) to *specific* products, or to *specific* platforms. In addition, inter-team organisational structures are tending to *fragmentation*. This can can easily produce lots of **missed opportunties** for **synergy effects**.

Manager Hint 7.3:

In the storage field, missed synergy effects from projects are often creating considerable *direct* cost. For a total of petabytes, this can easily sum up to some millions. *Indirect* long-term cost, including insufficient flexibility for the market, can be even higher.

This section hints you at some countermeasures.

7.2.1. Hardware Projects and Virtualization

This section hints you at several pitfalls, which may result from misconceptions.

²1&1 Ionos ShaHoLin uses a self-built proprietray cluster manager called cm3. It works only with the internal 1&1 database infrastructure, and is not generic.

7.2.1.1. Physical Hardware vs Virtual Hardware

In theory, server hardware is independent from system software. For example, you may install both Windows and Linux onto the same server iron. In practice, however, each software application stack may have *different* requirements for ...

- CPU power
- RAM size
- IOPS demands

... independently from storage, whether it would be local one, or remote storage over network. In order to save cost, several companies are using **virtualization**.

Details 7.1: Capabilities of virtualization

Several people are believing that virtualization will *generally* improve things. While this is often true, there are *exceptions*.

For large applications requiring a lot of CPU and RAM, such as big databases, or masses of smaller databases, or webhosting with PHP as a primary consumer of resources, virtualization will *not* magically give you more resources. It can just *dynamically re-distribute* existing hardware resources across the same hypervisor iron, without magically creating new resources out of thin air.

Do not try to virtualize a system which is already virtualized. This can only be counter-productive. Many people do not know that **classical UNIX processes** are also a form of virtualization. When your system is already at its limit when carrying masses of conventional processes (e.g. by dynamically scaling the number of daemons / server processes), an additional KVM layer or masses of docker instances (lesser with an LXC layer or a low number of docker instances allowing resource sharing in the kernel) will not speed up your existing processes, but in contrary, will likely lead to **density regressions**.

Do not neglect the **overhead of virtualization**. Running several dozens to hundrets of KVM instances on one iron will consume a lot of RAM overhead, while the same amount of LXC containers is typically cheaper. For CPU overhead, the picture is similar, but typically less stronger, provided that CPU overbooking is *very moderate*. When overbooking CPU too much with KVM / qemu (or commercial alternatives like vmware), so-called **steal overhead** can grow considerably, depending on various influences.

Do not expect linear behaviour: steal overhead can *amplify itself* in various situations, and hardware-based SMP systems can also go into **RAM thrashing** / multilayer **CPU cache thrashing** when overloaded with too big workingsets (cf. section Explanations from DSM and WorkingSet Theory).

The so-called **noisy neighbour problem** has been publicly advocated a few years ago, thus it is known by more people. However, it is only a special sub-problem of more general workingset problems.

^aOriginally, processes have been invented at the beginning of the 1960s for better exploitation of expensive physical resources, originally by providing multiple "virtual computers" to different users. Later, the concept of "communicating sequential processes" (Hoare) become popular as a structuring aid for the same user, which is now standard, and has been extended in various ways.

Manager Hint 7.4: Capabilities of virtualization

Avoid the above detail problems, which can lead to **serious cost increase** (both direct and indirect cost), by careful checking in advance.

Let the check done by skilled experts who know what a workingset is, and how to measure it, and how to workaround corresponding problems.

7.2.1.2. Storage Hardware

It is easy to miss opportunities for cost savings, or even to produce *massive regressions* by *factors*, by **unexpected side effects** of management decisions.

Manager Hint 7.5: Missed: architecture had to follow organization

A frequent mistake is to organize teams or departments by introduction of a border between "storage admins" and "sysadmins", and assigning them more or less complementary technical responsibilities. Typical arguments can be heard that each could then better *concentrate* at his speciality.

What looks like a "good idea" at first glance, will likely prevent several cost-saving models like FlexibleSharding, see sections Variants of Sharding and FlexibleSharding. As explained there, this can increase cost by factors, and reduce reliability considerably (see section Optimum Reliability from Architecture).

Similarly: creating a department (or a team) which is **responsible for the whole storage of a divison or of the company** is a very bad idea. Besides the NOF risks explained in section Kirchhoff's Law: Suitability of Storage Networks, it can easily bind you for decades, likely to either cost-intensitive commercial storage appliances (depending on the gusto of involved people, see section Local vs Centralized Storage), and/or to some BigCluster architecture. It simply means that only **network-centric storage hardware** can be used in practice, and that an expensive storage network becomes mandatory in practice (otherwise capacity planning etc could become difficult). Other types of storage will become almost impossible. Changing such an architecture for some petabytes of data will be very cumbersome and time-consuming.

Manager Hint 7.6: Better: organization follows architecture

Always consider alternatives, and determine / estimate their TCO for at least 5 years, better 10 years. You need to include **migration cost** when both EOL storage hardware and EOL server hardware has to be replaced by newer one (hardware lifecycle).

Notice: the FlexibleSharding model is naturally well-suited for VMs of various types. If you want to splice the overall IT responsibility, then the VM layer is typically a much better candidate than introduction of a dedicated network-centric storage layer.

7.2.2. Software Project Recommendations

On one hand, software *appears* to be easier exchangeable than masses of hardware. However, this only applies to *components* in practice. More complex software stacks or networks are typically too complex, and are often containing lots of **hidden dependencies**.

In this section, we will look at various obstacles where software, and in particular the **fundamental architecture** of software, is **limiting flexibility** and producing **unnecessary cost**.

The scope of this section is exceeding the storage area. Most of the given advice will also apply to more general enterprise software.

7.2.2.1. Usefulness Scope of Software

Manager Hint 7.7:

A very important property of software: after it is **written once**, in general it can be **instantiated many times**.

While creation of copies of tangible goods typically costs a lot of effort and money, software copies as such are costing almost nothing. This is a major source of **cost** saving potential, while at the same time **improving quality** as explained below.

Observations from the whole industry, not very specific for a single company: in practice there exists *lots* of software which actually is installed only *once*. Most of it is constructed in such a way that it *cannot* be easily installed another time, or suchalike would not be useful, because it is **firmly bound** to a **singleton instance**.

Example 7.1: Singletons

So-called "enterprise databases" which often have their own enterprise-specific databasse schema, or even their own **product-specific schema**. Much of the software / scripts around them makes only sense for this particular schema.

Example 7.2: Workarounds for incompatibilities

So-called "middleware" is often translating and adapting between multiple singletons. It makes no sense to instantiate this type of "middleware" somewhere else.

Another frequent ill-design is placement of **business logic** in so-called "middleware". According to Dijkstra's layering rules (see section Layering Rules and their Importance), business logic should get its own layer, independently from cross-platform concerns (aka **separation of concerns**).

Manager Hint 7.8:

From the discipline of software engineering^a: non-instantiable singletons are an indicator of poor software design and practice.

Likely, your competitors will have similar problems, often without noticing them. If you are the first to **overcome them in long term**, you will get an **advantage**.

The usefulness of software and/or of its components can be roughly classified as follows:

^aThis usage of the term "middleware" is *incorrect* in strong sense. The original goal of middleware was providing **universally generic** marshalling and translation of data formats between "incompatible" "platforms" (where nowadays the latter term often is also used incorrectly, because a "platform" is a **stable interface** / foundation for a *multitude* of application *classes*).

 $[^]a$ Explanation: software engineering as a discipline has the *opposite* goal of *maximizing* several important KPIs of software.

Example 7.3: Globally useful software

The Linux kernel is installed at several *billions* of instances. From the biggest server, on supercomputers, down to *billions* of smartphones, and on tiny IoT gadgets. In order to support such a wide variety of hardware, it is **highly customizable** through thousands of compile-time config options, and lots of runtime options. Additionally, it has a high degree of automatic adaptation to hardware components, **automatic self-configuring**, etc. Its userspace API does not only support classical libc-based Unix software, but also the completely different execution engines of smartphones, and much more.

Example 7.4: **Domain-specific generic software**

Football (see football-user-manual.pdf) is domain-specific in the sense that it is only useful for sharded storage, but not for BigCluster storage. Its main part is generic, since it is extensible via plugins. For usage in other application areas than currently in production, some new plugins might be necessary.

Example 7.5: Instance-specific software

Tetris is the 1&1-internal name for the instance-specific customization *plugin* of Football. Its size is about 1/3 of the whole Football system. The Tetris plugin is only useful at the 1&1 Ionos ShaHoLin software instance, while the 2/3 generic parts are intended to be useful for *any* MARS installation.

In general, most non-modularized instance-specific software is *not* based on higher usability levels. Then the *whole* invest is practically not re-usable.

Tetris is an example how divergent requirements from broader usefulness desires can be combined with instance-specific requirements. The basic idea is an **extensible** plugin software architecture.

Manager Hint 7.9: Maximizing the usefulness KPI

In general, all three usefulness classes (globally useful / domain-specific generic / instance-specific) are needed for a healthy enterprise. It is not possible to operate your business purely with "globally useful software".

On the other hand, operating your whole business with instance-specific software would be theoretically possible, but extremely expensive, and likely un-economical / non-competitive.

You can **maximize the overall usefulness** by using *as much* from the upper classes *as reasonably possible*.

For example, you can make an inventory of all your software assets, including(!) free ones from OpenSource your people are just downloading and installing, and evaluate the usefulness according to the above classification, then determine the number of instances for each asset, and finally create a weighted KPI out of it.

It is *critical* to **not forget** *external* **OpenSource** assets which cost *nothing*, but heavily contribute to your business value, and/or contribute by risk reduction, etc. Beware of SAP & relatives, typically there exists no inventory for them.

You might derive further sub-KPIs, such as per-asset TCO, or business value, or risk indicators, etc.

As a side effect, you will likely find much more opportunities for long-term improvements of your enterprise than you can implement in short term. Evaluate their **potential**, and **prioritize** accordingly.

^aThe "size" or "development effort" for software components needs to be taken into account. They can vary by some orders of magitudes. Treating them as "equal-sized bricks" would massively overemphasize tiny helper scripts. Since there is often some binary-only proprietary software, a possibly weighting method could be the installed binary size in bytes. This will also lead to distortions, but typically less significant than "uniform bricks". Theoretically, you could discriminate between code and data (e.g. images), but this might lead to a high effort for inventory. Simple solutions are better in practice. Exceptional corrections can be applied when distortion are getting too high in certain places.

As a manager, the big question is: *how* can you achieve better usefulness in **long term**? Just use a KPI, or are there further aspects not modeled by KPIs?

For a better background, have a brief look at the following classification of **architectural potentials**.

7.2.2.2. Architectural Levels of Genericity

Managers only interested in an overview may skip the rest after the first graphics, showing 3 different levels of genericity. Architects should *not* skip the examples.

Here is a classification of genericity according to its re-use potential.

Manager Hint 7.10: Genericity and re-use

Re-use means that each time something needs to be implemented, or each time some requirements are changing, some new software components need not be implemented from scratch, but already existing components / parts are just **recycled** and used in a different way or in a different context.

In general, components / parts **need to be constructed for re-use**. When not prepared for re-use, artefacts will be less useful, or even not useful for re-use at all.

A good way for re-use preparation is **genericity**. It means that something is only "prepared for use", by providing some *concrete interface* for both use and re-use, such that any concrete usage is *relatively easy*.

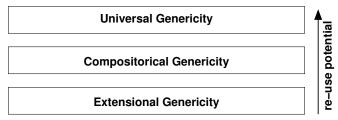
In other words: although the *first use* is slightly more expensive because of intermediate introduction of genericity and its documented or *self-documenting(!)* interfaces, *any* later *re-use* will then be **cheaper** than making everything from scratch again. When reuse is executed frequently enough, **investments into genericity** will **pay off rapidly**.

If you are **unsatisfied** with **software development productivity** in your company, consider the following. You need to **explicitly request** a certain level of genericity as a **preparation for long-term re-use**. Otherwise, you likely won't get it.

Reason: people want to finish their current projects as fast as possible, typically missing important opportunities for preparation of re-use (provided they have the necessary skills). This behaviour is often heavily amplified by deadlines.

7. Advice for Managers and Architects

The following can be used to classify not only the genericity of software itself or of programming styles, but also of **software architectures** (see section What is Architecture). The biggest potential of genericity is when applied at architectural level:



1. Universal genericity means that potentially an infinite number of re-usage variants (potential: ∞) can be derived **easily**, by **configuration** and/or by **convention**. A few examples:

Example 7.6: Unix files

Invented in the 1970s, Unix files are extremely universal. They can hold *anything*, from simple ASCII text to executables, and to complex database containers. This is possible by a **universally generic representation**: a file is nothing but a sequence of bytes^a, with an arbitrary length, which can change dynamically at runtime.

The genericity of Unix files is a striking example that sometimes **less code** is more value! Unix files are simpler than the unnecessary complexity of historical record-based predecessor file concepts.

The **only invest** for exploitation of fruitful generic simplification: **careful thinking** before starting an implementation, best from experienced software architects / experts. This can save you up to *factors*!

Example 7.7: Business process languages

Business process languages like BMPL and their execution engines are modern universally generic systems, but typically used for domain-specific purposes. There you can see that both concepts usefulness vs genericity are *orthogonal* to each other by some degree.

Example 7.8: Universal compilers / interpreters

LISP is one of the eldest programming languages in the world, invented 1959. It can be used to express **any mathematical problem**, while only a *subset* of them is actually **computable**, even by modern supercomputers. While the Unix file as such is just a *passive* item and thus not prone to computability problems, active items like LISP programs are **Turing Complete**, which is a two-sided sword in practice. Although *extremely capable*, it is not easy to understand and to control. Many modern **IT risks** (e.g. security risks) can be deduced from Turing Completeness.

There are universally generic compilers and interpreters, for example parser generators, which are *not* Turing Complete by their basic configuration language.

^aPredecessor filesystems were typically more complex, e.g. a file was a sequence of *records*. There was a variety of variants, like fixed-length records, variable-length records, indexed records, etc. These had further problems, because the *byte* was not yet standardized as exactly 8 bit. There were 6-bit bytes, or 12-bit bytes, etc.

Example 7.9: Macro mechanisms and C++ templates

Parameterization can be done via C preprocessor macros, or C++ templates, or other macro processors. Macro substitution can not only be applied to programming languages, but also to configuration data. An example is the systemd interface of marsadm, see mars-user-manual.pdf. It suffices to define a certain systemd unit template only once, and then let it automatically instantiate for hundrets or thousands of LVs and their application stacks.

Manager Hint 7.11: Recommendation

Universal genericity has the **highest potential**, and should be always considered for *passive* use cases. Several *active* systems, however, bear a relatively high risk when Turing Complete, when not developed and maintained and operated by **highly skilled staff** which can *really* deal with their complexity, and who are **really knowing what they are doing**.

2. Compositorical genericity is similar to the composibility of LEGO bricks: via a more or less uniform standard interface, numerous re-combinations / compositions can be easily created. Its potential is similar to **permutations**, thus factorial: O(n!).

Example 7.10: Pipe and filters style

A good example is an architectural style called **pipe and filters style**, which is the heart of the Unix Philosophy. In the original Unix concept, a relatively low number of simple^a basic operators were used for creation of an extremely wide variety of complex data processing pipelines.

There is a programming language which directly supports this style, called Bash Script in its modern version.

Example 7.11: Stacked block devices

Linux has inherited the concept from Unix. In Unix, "everything is a file", and thus Unix devices are also *represented* as a file. Block devices are a special case, where only certain access granularities like multiples of *sectors* are possible. Modern Linux has augmented the concept with several special operations, such as BLKDISCARD and other ioctl() syscalls. Nevertheless, block devices are stackable, for example for creation of software RAID. Stacks are very flexible, for example you may place MARS on top of LVM on top of software RAID, or in a different order, or you may insert SSD caches at various positions, etc. The number of *potential* combinations is very high.

For usage of stacked block devices, you don't need to be a programmer. Exploiting compositorical genericity is possible from sysadmin space.

However, *creation* of a new stackable component is a completely different story. Linux **kernel programming** requires completely different skills, and even among kernel hackers a junior level is all else but sufficient^a. As a manager, do not confuse these HR requirements!

^aModern Unix-like systems including GNU/Linux have much more complex operators, some with hundreds of options. Nevertheless, they can also be used for compositorical genericity.

^aC programming is one of many preconditions for kernel hacking. It is however not sufficient. The Linux kernel is a technical universe in itself. While many userspace C programmers need not deal with concurrency, or only with harmless standard cases, kernel programmers need

to know and have experiences with about a dozen of different concurrency models and their concrete implementations. This is required for SMP scalability, weak memory semantics / memory barrier hardware operations, RCU, and much more, in addition to classical interrupt-driven concurrency models.

Example 7.12: Electrical engineering

Electrical engineers have used compositorical genericity even before the digital computer had been invented. Their **wiring diagrams** are connecting basic **functional units**, for example transistors or resistors, or whole sub-circuits.

Manager Hint 7.12: Established use case for compositorical genericity

By using Linux, you automatically get it via ssh commandlines used by sysadmins. Experienced Linux seniors will confirm that its automation potential is beyond anything having a graphical point-and-click interface. System administration for several hundrets or thousands of servers would be an extreme effort, or almost impossible otherwise.

Manager Hint 7.13: New use cases for compositorical genericity

There are much more use cases where compositorical genericity would be extremely beneficial. Its potential is O(n!) where n is not the number of developers, but the number of functor instances^a.

The biggest practical obstacle is that too few people know of its enormous potential, and even less people have practical experiences with it in larger scale systems, such as Distributed Systems. When you have few excellent people with the necessary skills, don't force them to use so-called "standard paradigms" like OO, but let them exploit the much higher potential of compositorical genericity. Often, they won't be able to do so unless you help them by creating a special friendly working environment.

Don't be surprised when a single developer shows a **productivity** roughly equivalent to 10 conventional OO developers, or even more.

Do not confuse the roles of sysadmins with the roles of developers. Just because sysadmins usually are more used to pipe and filters style, this does not magically convert them into developers. A developer for compositorical genericity at large scale needs to know much more, at least at a master's level in computer science, if not at a PhD level.

Do not populate a team with OO addicts or with people who don't have the necessary skills, if you want to exploit the potential of compositorical genericity. Ask the inevitable *experienced technical leader*, who else may have the necessary skills, in order to qualify as additional team member. There exists practically no standard hiring profile at the job market.

3. Extensional genericity means that an existing component needs to be re-used by extending it. Its potential is only O(k) where k is a constant depending on your development resources.

^aIn general, a functor of a certain type can be instantiated several times, even in the same pipeline.

Example 7.13: Classical OO = Object Orientation

No detailed explanation necessary, because many people already know what **OO inheritance** is, and have some experiences with it.

Typically, programmer skills are required for non-trivial large-scale systems. Pure sysadmin skills are often not sufficient.

There are lots of programmers at the job market, qualifying for OO. However, many of them are often lacking some sysadmin skills when HA operations is required. Thus a *mixed team* with both skill sets is something you should consider for **enterprise-critical** application stacks. In addition, automated testing is highly recommendable.

Manager Hint 7.14: Classical OO = Object Orientation

Probably you are surprised that classical OO inheritance has the *least* potential, only O(k), while alternatives are much better, e.g. O(n!) or $O(\infty)$.

Reason: for any new OO functionality, some skilled programmer has to write some program code, which needs to be tested and made production-ready.



Thus real-life OO productivity is often lower than promised by advocates.

In general, programming language paradigms are *orthogonal* to levels of genericity. For example, compositorical genericity can be implemented with OO languages.

Example 7.14: Genericity in the Linux kernel

The Linux kernel has more than 20 millions of lines of code written in C. Many people are regarding C as an imperative language, some even condemning it as "high-level assembler". However, the kernel has many parts like stackable filesystems where OO techniques are used. Several parts, like the dm = device mapper infrastructure, are more or less following many principles from compositorical genericity. Universal genericity is also present, for example in firewall rules execution engines. Few people seem to know that even FP = Functional Programming style is possible in C, if you know how to do it.

Good C programming requires some skills. People who *really* have those skills are reaching a similar productivity than with other programming languages. Notice that C has some unique application areas where other languages are practically out of the game^a, such as kernel and deep system programming.

A good programmer is treating programming languages as **tools**, which have *no global* pros and cons, but each of them is more or less well-suited for each specific **application area**.

7.3. From OpenSource Consumers to Contributors to Leaders

The basic idea of OpenSource is very simple:

^aSeveral years ago, some Java advocates were claiming that operating systems would be better written in Java, thus C will vanish in the long term. This has not become true. Reason: it is not *reasonably* possible to write a JVM = Java Virtual Machine in Java, while all major JVMs are written in C.

Manager Hint 7.15: Fundamental idea of OpenSource

Several competitors and enthusiasts are meeting together in a common neutral play-ground, also called **commons** or **common land**. Each is contributing something useful to the commons.

As a *result* of collaboration, *each* of them is **getting back more value** than *each* of them have contributed.

OpenSource is much more than a particular component. In fact, it is a whole ecosystem.

This means: by definition, only globally useful software (see section Usefulness Scope of Software) can qualify as OpenSource commons. In some cases, domain-specific generic software may qualify also, but this needs to be checked.

This usability gap leaves you an opportunity for company-individual or product-specific customization even of your own OpenSource components, provided you manage to get an appropriate degree of genericity (see section Architectural Levels of Genericity).

Manager Hint 7.16: Best areas for OpenSource

Some people seem to fear that OpenSource might help their competitors too much.

When OpenSource is used for **basic infrastructure** instead of finished competitive products, then a **win-win** situation is always **improving competitiveness**.

There are a few *examples* where even giving away a *full product* can improve competitiveness. An example is Google Android.

In addition, each competitor may make better business by **strengthening a whole ecosystem**, e.g. attracting more customers in total, etc.

In particular, this can make sense when competition is more between whole $ecosystems^a$, than between individual companies.

 a Example: today there is an increasing competition between the webhosting ecosystem (including public blog software like WordPress), and account-based social media (e.g. Facebook & co).

Example 7.15:

The vast majority of companies will profit from the Linux kernel, because selling OS software is *not* their core business.

Details 7.2:

Several ecosystems are already **dominated by OpenSource**. Commercial competitors would not have a chance anyway^a, because the **world-wide total productivity** (e.g.**scaling effects**) of OpenSource is unbeatable in such areas.

Example 7.16:

MARS would not have a chance for long-term survival if it weren't OpenSource.

^aExceptions are confirming the rule: only certain near-by niches which aren't covered by OpenSource may have a chance for commercial products. When the nice is big enough, or when its importance increases, some existing nearby OpenSource projects may extend their coverage, or some new projects may jump in. The history of Linux has shown that even pre-existing elder commercial Unix systems were marginalized, and several disappeared eventually.

How to take advantage of OpenSource? The OSAMM = Open Source Adoption Maturity Model is explained in simplified form at https://baloise.github.io/open-source/docs/md/goals/uplift.html. More context can be found in Lofi Dewanto's presentation https://drive.google.com/file/d/1GHLogE3ibdyjPaYfK_04ELVtvUcE051R/view, in particular slide 24. There are 3 levels of OpenSource adoption which are interesting for most companies:

- 1. Use. Typically, OpenSource software is just downloaded, possibly compiled (depending on development model), and installed.
- 2. **Contribute**. Some code / documentation / feedback is flowing from in-house users back to the public project.
- 3. **Champion**. Somebody in the company has a leading role in the public project, and is thus leading a **movement**.

Manager Hint 7.17: Important OpenSource specialities

There are certain misconceptions about OpenSource, which can lead to **fatal failures**. Here are some extremely important explanations:

- OpenSource is more about a movement than about the "software as such".
- Several important OpenSource projects, like the Linux kernel, have been **founded by individuals** and *not* by companies. Such projects are following **different rules than company projects**.

Manager Hint 7.18: Rules in personal OpenSource projects

Managers who don't know the written and un-written rules of **personally led**OpenSource projects can easily create substantial damage, up to the destruction of a (sub-)project.

The principles behind OpenSource movement rules can be found at Eric Raymond's articles from the 1990s and early 2000s. You need to understand that OpenSource communities are a gift culture, aka meritocracy.

Example 7.17: Personal leadership in Linux

Practically everybody knows that Linus Torvalds has founded the Linux kernel. His name is even encoded into the project name.

As you can read at http://www.kernel.org, there is no chance to submit a patch originating from a company. Linus and the kernel hackers will simply ignore it. Only patches submitted by *individuals* are acceptable at all. It would be bad style to argue "you must accept this patch because I am from company XYZ, and I am paid by my company to create this patch". Even if the company name had three capital letters, it wouldn't help.

Example 7.18: Kernel modules like MARS

As mentioned above, MARS would have no long-term chance for survival unless OpenSource. Since it is a Linux kernel module, it *cannot exist* independently from Linux.

Consequence: anyone who wants to work at the core of the MARS project must accept the same rules as for the Linux kernel^a.

Eric Raymond's famous articles need to be obeyed, too. For example, as a company you *cannot decide* to replace the founder of the project (which started only upon personal initiative and *not* as a company project), with another person. Otherwise, the public OpenSource project would be either dead, or it would necessarily lead to a project fork. Only one of the forks could survive in long term, and be included into mainstream Linux. Which one will become clear to you, once you have read Eric Raymond's articles (if you cannot guess it anyway from terms like **meritocracy**).

7.4. Recommendations for Design and Operation of Storage Systems

7.4.1. Recommendations for Managers

When you are responsible for **masses of enterprise-critical data**, the most important point is to get people with **the right skills**, in *addition(!)* to the *right mindset*, and to assign the right roles to them.

Practical observation from many groups in many companies: which storage systems / architectures are in use, and how much they are really failure resistent and reliable, and how much they are really scalable for their workload, and what is their TCO = Total Cost of Ownership, does often not depend on real knowledge and on facts. It often depends randomly on personal habits and pre-judgement of staff³.

In essence, this results in a **gambling game** how safe / cost-effective etc your critical data *really* is.

In particular after company mergers, suchalike varieties need not remain a permanent disadvantage. You may turn it into an advantage. Once you have enough reliable and validated KPIs about each of the systems, and after you have checked that they are *really* comparable, you can derive a detailed comparison of competing architectures and/or of their actual implementations. Then you may start **merging** some of the technical platforms, provided there is a business case for it. Or, you may **bleed out** some old / obsolete technology.

When the game is about building up **new functionality** from scratch, it is much different. There are two main possibilities:

- 1. check whether your *best* platform can be extended with the new functionality. Good architectures are also **easily extensible**.
- 2. build a new platform.

The rest of this section focuses on architecture of new platforms. Always check whether existing experience can be re-used.

As explained throughout section Scalability Arguments from Architecture, there are many pitfalls, and there are only few people who know them, because more people are working

^aExample: grsecurity was technically a sub-project of Linux, but did not comply to the rules of the Linux community. Therefore it failed in 2017, after more of a decade of OpenSource activity. Some of its remains are now migrated into mainstream, but not by the original founder of the technical sub-project.

³This can be seen in a bigger company (e.g. after mergers etc) when very different architectures have been built by different teams for very similar usecases, although they are sometimes even roughly comparable in size and workload.

in small-scale systems than in large-scale enterprise ones. There are so many lots of people at the market who *claim* to have some experience, but in reality they don't know what they don't know (**second-order ignorance**).

Second-order ignorance is very dangerous, even for affected people themselves, because they are in good faith about their own skills, and that they would be able to control everything (sometimes they really want to control literally *everything*, even other people who have more real experience and knowledge). See for example wrong assumptions and "false proofs" about scalability, derived from different use cases (or even from workstation workloads). See the failed scalability scenario in section Example Failures of Scalability where some freelancers were consulted as "external experts".

Manager Hint 7.19: Pitfall "false experts"

Check your information sources! There is a *systematic reason* for ill-informed "experts": the internet.

On the internet, you can find a lot of so-called "best practices". Many of them propagating badly scaling storage architectures for enterprise workloads, sometimes even *generally* claiming they would "scale very well", which is however often based on *assumptions* instead of knowledge (and rarely based on *measurements* at the right measurement points for deriving substantial knowledge about your *real* application behaviour). Literally *anyone* can post incorrectly generalized "best practices" to the internet. Together with second-order ignorance about the non-transferability of "success stories" from usecase A to usecase B (resulting in *false* "proofs"), the internet is creating **information bubbles**.

Example 7.19: Superfluous load balancers

Good examples are HTTP or other IP-based load balancers placed in front of VMs. Almost always, this is an **expensive ill-design**.

Notice: as long as multiple VM instances are hosted on one hypervisor iron, load balancers are most likely completely useless^a. Instead, just assign more physical resources to a single VM. Only when the application load is really so high that 1 VM would fill up a hypervisor completely, only then a load balancer might be potentially useful. However, first check that there are enough RAM and SMP hardware threads. Only when state-of-the-art multi-socket CPUs with ≈ 128 or more CPU threads would be insufficient for a very high connection rate, and after tuning measures like PHP OpCache were not sufficient, a load balancer or another means for load distribution could become necessary.

Even then, there are often more intelligent alternative solutions, like wide-area distributed input traffic partitioning to geo-distributed servers, in place of a central load balancer acting as a SPOF in a single datacenter. For example, source-IP based routing can partition global traffic into per-continent datacenters, drastically reducing application traffic latencies. In essence, this is coarse granularity sharding at global level.

In a nutshell: compared to the scalability of sharding, load balancers would be **only** suitable for small-scale scalability. However, small-scale scalability is much easier to achieve

^aReason: on SMP servers, there already exists a "load balancer". The kernel and its **process scheduler** can do even better than any external load balancer, by better distribution of physical CPUs to processes, and by exploitation of **shared memory**, for example shared filesystem kernel caches, such as the Dentry Cache, and the fscache / Page Cache. Exceptions would only occur when there were per-VM global bottlenecks, such as interdependent processes. For instance, it is easy to misconfigure Apache logfiles to become such a bottleneck. Just fix such misconfigurations, before claiming that SMP scalability would be limited.

via hardware-based SMP = Symmetric MultiProcessing, at least in $most^4$ cases.

Never start a design with a load balancer by default. Only use load balancers when there is well-founded strong evidence that other scalability measures won't suffice. In particular, it needs to be very clear that sharding is really impossible, which in turn implies that there exists only 1 big customer, and that its data cannot be partitioned at all.

Manager Hint 7.20: Cost explosion by superfluous load balancers

Unnecessary load balancers are causing **follow-up cost by increased complexity**. In addition to the load balancer hardware and its setup / administration, *multiple* servers and/or VMs need to be set up and administered.

If you just need a redirection mechanism, read sections What is Location Transparency and Where to implement Location Transparency.

For example, the traffic from BGP = Border Gateway Protocol is executed by your **ordinary network routers**, without additional hardware, and they can distribute sharded traffic to wide-area geo-locations. In comparison, load balancers are just restricted **overkill**.

Never accept a system design with a *mandatory* load balancer. It will likely imply a BigCluster-like *architecture*, though typically only *implemented* as a SmallCluster.

Details 7.3:

Mandatory load balancers are often a creating some $O(n^2)$ behaviour, showing up somewhere, often unexpectedly. Even when reduced to O(n), load balancers are close to the **opposite of sharding** at concept level, because they try to distribute an unpartitioned load to servers needing **shared data** similar to DSM (see section 4.3.5), instead of first partitioning the data and thus also partitioning the corresponding traffic. Read section Error Propagation to Client Mountpoints about typical real scalability and reliability. When this doesn't help, read section Example Failures of Scalability where the load balancer was a major source(!) of massive scalability problems.

Do not mis-use load balancer hardware for achieving location transparency. Suchalike would need to be called "load *redirector*" in place of "load *balancer*". You pay a lot of money for functionality you don't need, see also section Layering Rules and their Importance. Traffic redirection is both cheaper and more performant when executed by your ordinary network routers.

Sharding architectures typically don't need any load balancers, although they are massively scalable *horizontally*. Typically, they rely on the scalability of DNS, and of IP routing. Notice: when DNS would reach its scalability limit, then the internet as such would not scale anymore.

In comparison, a load balancer is a SPOB = Single Point Of **Bottleneck**, where the traffic must physically **flow through** (thereby increasing hops and latencies), instead of dynamic wide-area routing.

^aThere are some rare potential exceptions, like **game servers** rendering scenes in **realtime**, consuming massive CPU and/or GPU power in relation to network bandwidth. Even there, sharding is often a better alternative. In contrast, ordinary video streaming typically consumes very low CPU power, because file streaming is executed by kernel **sendpage()** and partly offloaded to DMA hardware

⁴Personally, I have never seen a situation where a load balancer was really necessary. In all example cases, they were superfluous. In a few cases, they were even counter-productive.

acceleration.

Manager Hint 7.21: Load balancers vs sharding

As a manger, if you "buy" a *mandatory* load balancer, there is a high risk for **architecturally hindering long-term scalability** by sharding.

Check whether people are *really* experts, when they want to solve suspected(!) scalability problems via mandatory load balancers. It is just poor system design, often inducing DSM problems, and producing unnecessary follow-up cost. Unfortunately, load balancers are systematically promoted by **internet information bubbles**.

Real knowledge originates from evaluated sources, such as **scientific publications** which have undergone at least some minimum *quality check*, and which are trying to describe their preconditions and operating environments as precisely⁵ as possible.

Real experts will tell you when they don't know something. In addition, they will tell you *multiple* ways for obtaining such information, such as measurements, simulation, etc. In addition, real experts are able to do well-founded measurements and deriving forecasts from them. Later, when it works, their forecasts were roughly correct. Check the quality of forecasts afterwards!

If you don't have anyone in your teams who knows how **caching** really works, or if it is a single guy who cannot withstand the pressure from a whole group of "alpha animals", you are running an **increased** risk of unnecessary expenses⁶, worse services (indirect cost), failed projects, and sometimes even resulting in loss of market share and/or of stock exchange value.

The problem is that it *looks so easy*, as if everyone could build a *large(!)* storage and/or application system, with ease. It looks easy once a small prototype is running at a workstation. Some people believe that "just spend some more money" would all which is needed. Unfortunately, both "marketing drones" from commercial storage vendors, and even a few OpenSource advocates, are propagating this **dangerous mindset**.

As a responsible manager, how can you detect dangerous partly knowledge?

Good indicators are wrong usage of the term "architecture" (see definition in section What is Architecture), and/or confusion of architecture with implementation. When somebody confuses⁷ this, he does not really have an overview of different architectural solution classes. Instead, such people are tending to propagate their random "favourite solution" or their random "favourite product". For you as a responsible, this increases the **risk** of getting a non-optimum, or possibly even a bad / dangerous solution.

Another good indicator is advocacy of load balancers. See above boxes about the size of their real application area and their real value. Do not confuse people's belief with deep knowledge about Operating Systems and Distributed Systems. The latter also requires substantial theoretical background, in addition to practical experience.

Not everything which works in a garage, or in a student pool, or in the testlab (whether it's yours or from a commercial storage vendor), or in a PoC with so-called "friendly customers", is well-suited for large enterprises and their critical data (measured in petabytes / billions of files / etc), or is the optimum solution for TCO. Some rules of thumb, out of experience and observation:

• For each 1 or 2 orders of magnitude of the **size** of your data, you will need **better methods** for safe construction and operation, as would be sufficient for lower demands.

⁵Therefore, chances are better to get a real expert when he has some (higher) academic degrees, and was working in the area for a longer time.

⁶I know of cases which have produced unnecessary *direct* cost of at least € 20 millions, not counting further indirect cost such as power and rackspace consumption.

⁷Notice that there exist people who use the term "architecture" inadvertly. They even don't even know that they are confusing architecture with implementation. Pure usage of a certain term is no clear indicator that somebody is really an expert.

- For each 3 to 4 orders of magnitude (sometimes even for less), you will need better architectures, and people who can deal with them.
- For each 1 or 2 orders of magnitude of **criticality** of your data (measured by *losses* in case of certain incidents), you will also need better architecture, not just better components.

Manager Hint 7.22: Important advice



If you start a new platform from scratch, always **start with a** *good* **architecture**.

Once a platform is in production, even with a small number of customers, it becomes increasingly difficult to change its fundamental architecture. While bugs can be relatively easily fixed, and while single components can be exchanged with some effort, changing an architecture may turn out *close to impossible*, or at least very expensive.

7.4.2. Recommendations for Architects

In order of precedence, do the following:

- 1. Fix and/or limit and/or tune the *application*. Some extreme examples:
 - When you encounter a classical Unix **fork bomb**, you have no chance against it. Even the "best and the most expensive hardware⁸" is unable to successfully run a fork bomb. The only countermeasure is *limitation of resources*. Reason: unlimited resources do not exist on earth.
 - If you think that this were only of academic interest: several types of internet **DDOS** attacks are acting like a fork bomb, and **Apache** is also acting similar to a fork bomb when not configured properly. This is not about academics, it is about your survival (in the sense of Darwin).
 - If you think it cannot hurt you because you are running fast-cgi or another application scheme where forks are not part of the game (e.g. databases and many others): please notice that **network queues** are often acting as a replacement for processes. Overflow of queues can have a similar effect than fork bombs from the viewpoint of customers: they simply don't get the service they are expecting.
 - If you think this cannot hurt you, because you are working in a completely different area from Apache: *any* type of IP-based network traffic can show queueing behaviour. Complex queuing systems can show "unexpected" behaviour, and sometimes even a dangerous one.
 - Real-life example for application-level problems: some percentage of WordPress customers are typically and systematically misconfiguring their wp-cron cron jobs. They create backups of their website, which include their old backups. Result: in each generation of the backups, the needed disk space will roughly double. Even if you had "unlimited storage" on top of the "best and the most expensive storage system", and even if you would like to give "unlimited storage" to your customers, it simply cannot work at all. Exponential growth is exponential growth. After a few months of this kind of daily backup, you would need more storage than atoms exist in the whole universe. You must introduce some quota limits somewhere. And you must ensure that the wp-cron misconfiguration is fixed, whoever is responsible for fixing it.
 - Another WordPress example: the wp-cron configuration syntax is not easily understandable by laymen. It is easy to misconfigure such that a backup is created once per minute. As long as the website is very small, this will not even be noticed by sysadmins. However, for bigger websites (and they are typically growing over time), the IO load may increase to a point until even asynchronous replication over 10Gig interfaces cannot catch up. Even worse: the next run of wp-cron may start before

⁸There is an old joke from the 1980s: a Cray is a computer capable of running an endless loop in 10 seconds.

the old one has finished within a minute. Again, there is no chance except fixing the root cause at application level.

2. Choose the right overall architecture (not limited to storage).

An impressive example for architectural (cf section What is Architecture) ill-design can be found in section Example Failures of Scalability. Important explanations are in section 4.4.2, in particular subsection Influence Factors at Scalability, and section 4.4.4 on page 104. A strategic example is in subsection Case Study: Example Scalability Scenario. It is absolutely necessary to know the standard cache hierarchy of Unix (similarly also found in Windows) from section Performance Arguments from Architecture. More explanations are in this manual at many places.

In general, major ill-designs of overall architectures (end-to-end) cannot be fixed at component level. Even the "best tuning of the world" executed by the "best tuning expert" on top of the "best and most expensive storage *components* over the best storage *network* of the world" cannot compensate major ill-designs, such as $O(n^2)$ behaviour, or disregarding of Kirchhoff's laws (see section Kirchhoff's Law: Suitability of Storage Networks).

Similarly for reliability: if you have problems with too many and/or too large incidents affecting too many customers, read sections Reliability Arguments from Architecture and Reliability Differences CentralStorage vs Sharding.

3. Choice and tuning of components.

No further explanations necessary, because most people already know this. In case you think this is the *only* way: no, it is typically the *worst* and typically only the *last resort* when compared to the previous enumeration items. See example in section Example Failures of Scalability.

Exception: choice of wrong components with insufficient properties for your particular application / use case, or even hard restrictions as mentioned in section What is Architecture. But this is an *architectural* problem in reality, and belongs to the previous item, not to this one.

Part III. Appendices

A. Mathematical Model of Architectural Reliability

The assumptions used in the model are explained in detail in section 4.3.1.2 on page 82. Here is a quick recap of the main parameters:

- \bullet *n* is the number of basic storage units. It is also used for the number of application units, assumed to be the same.
- k is the replication degree, or number of replicas. In general, you will have to deploy N = k * n storage servers for getting n basic storage units. This applies to any of the competing architectures.
- s is the architecture-dependent spread exponent: it tells whether a storage incident will spread to the application units. Examples: s=0 means that there is no spread between storage unit failures and application unit failures, other than a local 1:1 one. s=1 means that an uncompensated storage node incident will cause n application incidents.
- p is the probability of a storage server incident. In the examples at section 4.3 on page 81, a fixed p = 0.0001 was used for easy understanding, but the following formulae should also hold for any other $p \in (0,1)$.
- T is the observational period, introduced for convenience of understanding. The following can also be computed independently from any T, as long as the probability p does not change over time, which is assumed. Because T is only here for convenience of understanding, we set it to T = 1/p. In the examples from section 4.3.1.2 on page 82, a fixed T = 10,000 hours was used.

A.1. Formula for DRBD / MARS

We need not discrimiate between a storage failure probability S and an application failure probability A because applications are run locally at the storage servers 1:1. The probability for failure of a single shard consisting of k nodes is

$$A_p(k) = p^k$$

because all k shard members have to be down all at the same time. In section 4.3.1.2 on page 82 we assumed that there is no cross-communication between shards. Therefore they are completely independent from each other, and the total downtime of n shards during the observational period T is

$$A_{p,T}(k,n) = T * n * p^k$$

When introducing the spread exponent s, the formula turns into

$$A_{s,p,T}(k,n) = T * n^{s+1} * p^k$$

A.2. Formula for Unweighted BigCluster

This is based on the Bernoulli formula. The probability that exactly \bar{k} storage nodes out of N=k*n total storage nodes are down is

$$\bar{S}_p(\bar{k}, N) = \binom{N}{\bar{k}} * p^{\bar{k}} * (1-p)^{N-\bar{k}}$$

Similarly, the probability for getting k or more storage node failures (up to N) at the same time is

$$S_p(k, N) = \sum_{\bar{k}=k}^{N} \bar{S}_p(\bar{k}, N) = \sum_{\bar{k}=k}^{N} {N \choose \bar{k}} * p^{\bar{k}} * (1-p)^{N-\bar{k}}$$

By replacing N with k*n (for conversion of the x axis into basic storage units) and by introducing T we get

$$S_{p,T}(k,n) = T * \sum_{\bar{k}=k}^{k*n} {k*n \choose \bar{k}} * p^{\bar{k}} * (1-p)^{k*n-\bar{k}}$$

For comparability with DRBDorMARS, we have to compute the application downtime A instead of the storage downtime S, which depends on the spread exponent s as follows:

$$A_{s,p,T}(k,n) = n^{s+1} * S_{p,T}(k,n) = n^{s+1} * T * \sum_{\bar{k}=k}^{k*n} {k*n \choose \bar{k}} * p^{\bar{k}} * (1-p)^{k*n-\bar{k}}$$

Notice that at s = 0 we have introduced a factor of n, which corresponds to the hashing effect (teardown of n application instances by a single uncompensated storage incident) as described in section 4.3.1.2 on page 82.

A.3. Formula for SizeWeighted BigCluster

In difference to above, we need to introduce a correction factor by the fraction of affected objects, relative to basic storage units. Otherwise the y axis would not stay comparable due to different units.

For the special case of k = 1, there is no difference to above.

For the special case of k = 2 replica, the correction factor is 1/(N-1), because we assume that all the replica of the affected first node are uniformly spread to all other nodes, which is N-1. The probability for hitting the intersection of the first node with the second node is thus 1/(N-1).

For higher values of k, and with a similar argument (never put another replica of the same object onto the same storage node) we get the correction factor as

$$C(k,N) = \prod_{l=1}^{k-1} \frac{1}{N-l}$$

Hint: there are maximum k physical replicas on the disks. For higher values of $\bar{k} \geq k$, there are $\binom{\bar{k}}{k}$ combinations of object intersections (when assuming that the number of objects on a node is very large such and no further object repetition can occur except for the k-fold replica placement). Thus the generalization to $\bar{k} \geq k$ is

$$C(k, \bar{k}, N) = {\bar{k} \choose k} \prod_{l=1}^{k-1} \frac{1}{N-l}$$

By inserting this into the above fomula, we get

$$A_{s,p,T}(k,n) = n^{s+1} * T * \sum_{\bar{k}=-k}^{k*n} C(k,\bar{k},k*n) * \binom{k*n}{\bar{k}} * p^{\bar{k}} * (1-p)^{k*n-\bar{k}}$$

B. Draft Definition of "*Scalabilty"

Here is a *proposal* of a *hopefully* more valuable definition of multiple variants of "*scalability" (as a DRAFT denoted in quotes) for *computer science*. Certainly, this draft needs some improvements. However, the author does not know a better definition, without the mentioned **academic deficiencies** from section 2.9. This draft tries to compensate much of them by introduction of some necessary properties for **enterprise-grade real-life systems**, which need to satisfy the management body of a company, which in turn needs to satisfy their stock holders.

For some index i the following has been already determined (otherwise a definition of "*scalability" in the following sense is $not \ possible$):

- (1) An existing real-life computer hardware or software system or sub-system S_i
- (2) An existing and measurable real-life workload W_i
- (3) From S_i and W_i an actual SLA conformance value $C(S_i, W_i)$ between 0% and 100% has been determined by measurement, and checked for validity.
- (4) An SLA conformance target T_0 between 0% and 100% had been given by an external product management, where the index 0 does not depend on i.

Now for another j > i the following can be determined (or at least predicted) for a future point in time, and checked for validity (or at least for sufficient prediction accuracy):

- (1b) it is possible to augment S_i to a truly bigger system S_j with $S_j \supset S_i$
- (2b) it is possible to increase the old workload W_i to a greater workload W_j with $W_j \supset W_i$
- (3c) it is possible to determine (or at least predict) the new SLA conformance value $C(S_j, W_j)$

The new system S_j is called a "better scaling system" than S_i if and only if $C(S_i, W_i) \geq C(S_i, W_i)$

This draft definition just tries to obey some *bare minimum* as needed by today's enterprises. In practice, the workloads W_i and W_j must be somewhat harder: they must **conform to the needs** of both the company and *enough* of its customers (defined by SLA) who are using the current system S_i , and will use the future system S_j .

Important: the current and future systems must obey some more business-relevant conditions, such as $\mathbf{cost} \ / \ \mathbf{risk} \ / \ \mathbf{etc.}$ Details would be out of scope of this guide.

Notice: we just have defined the term "better scaling" (or its potential contrary "worse scaling") on a given system. But this is *not yet* a definition of "scalability" as many people would like. Now comes the key in mathematical terms:

A. an existing system S_i is called "currently scalable", if and only if some index j > i exists, which satisfies

- (1) $S_j \supset S_i$
- (2) $W_j \supset W_i$
- (3) $C(S_j, W_j) \ge C(S_i, W_i) \ge T_0$

In management speak: when the workload is increasing from the current W_i to some future W_j , it must be possible to upgrade the current system S_i to some future S_j without violation of the SLA target T_0 , and not even just worsening the current service level (which means that the SLA could be potentially strengthened).

This does not include the **cost** of the upgrade, and some other business-relevant side effects like non-linear impact onto personal cost or datacenter cost or some external limitations etc. This should be added to a future improved version of this definition, which is just an attempt to convert an academic view of the problem space to a more practical view onto it.

B. an existing system S_i is called "unscalable", if and only if no index j > i exists, which satisfies

- (1) $S_j \supseteq S_i$ (notice that the hardware and/or software may stay unmodified)
- (2) $W_i \supset W_i$
- (3) $C(S_j, W_j) \ge T_0$ (notice that the current S_i may be already overloaded)

C. an existing system S_i is called "limited scalable", if and only if it was "currently scalable" somewhen in the past, and now it is neither "currently scalable" (see A) nor "unscalable" (see C).

D. the pure term "scalable" without any prefix is deliberately either undefined, or defined as \error.

Important for managers: when a relevant future system S_j exists which will be scalable from the current S_i , but there exists no even greater k > j which would be "future scalable" := "currently scalable" in future, then you will reach some Scalability Limit of your concrete system S_i .

¹In general, the mathematical lattice theory tells us that a Scalability Limit does *not* need to be unique, e.g. when following *different* hardware upgrade paths.

C. GNU Free Documentation License

GNU Free Documentation License Version 1.3, 3 November 2008

Copyright (C) 2000, 2001, 2002, 2007, 2008 Free Software Foundation, Inc. <http://fsf.org/> Everyone is permitted to copy and distribute verbatim copies

Everyone is permitted to copy and distribute verbatim copies of this license document, but changing it is not allowed.

O. PREAMBLE

The purpose of this License is to make a manual, textbook, or other functional and useful document "free" in the sense of freedom: to assure everyone the effective freedom to copy and redistribute it, with or without modifying it, either commercially or noncommercially. Secondarily, this License preserves for the author and publisher a way to get credit for their work, while not being considered responsible for modifications made by others.

This License is a kind of "copyleft", which means that derivative works of the document must themselves be free in the same sense. It complements the GNU General Public License, which is a copyleft license designed for free software.

We have designed this License in order to use it for manuals for free software, because free software needs free documentation: a free program should come with manuals providing the same freedoms that the software does. But this License is not limited to software manuals; it can be used for any textual work, regardless of subject matter or whether it is published as a printed book. We recommend this License principally for works whose purpose is instruction or reference.

1. APPLICABILITY AND DEFINITIONS

This License applies to any manual or other work, in any medium, that contains a notice placed by the copyright holder saying it can be distributed under the terms of this License. Such a notice grants a world-wide, royalty-free license, unlimited in duration, to use that work under the conditions stated herein. The "Document", below, refers to any such manual or work. Any member of the public is a licensee, and is addressed as "you". You accept the license if you copy, modify or distribute the work in a way requiring permission under copyright law.

A "Modified Version" of the Document means any work containing the Document or a portion of it, either copied verbatim, or with modifications and/or translated into another language.

A "Secondary Section" is a named appendix or a front-matter section of the Document that deals exclusively with the relationship of the publishers or authors of the Document to the Document's overall subject (or to related matters) and contains nothing that could fall directly within that overall subject. (Thus, if the Document is in part a textbook of mathematics, a Secondary Section may not explain any mathematics.) The relationship could be a matter of historical connection with the subject or with related matters, or of legal, commercial, philosophical, ethical or political position regarding them.

The "Invariant Sections" are certain Secondary Sections whose titles are designated, as being those of Invariant Sections, in the notice that says that the Document is released under this License. If a section does not fit the above definition of Secondary then it is not

allowed to be designated as Invariant. The Document may contain zero Invariant Sections. If the Document does not identify any Invariant Sections then there are none.

The "Cover Texts" are certain short passages of text that are listed, as Front-Cover Texts or Back-Cover Texts, in the notice that says that the Document is released under this License. A Front-Cover Text may be at most 5 words, and a Back-Cover Text may be at most 25 words.

A "Transparent" copy of the Document means a machine-readable copy, represented in a format whose specification is available to the general public, that is suitable for revising the document straightforwardly with generic text editors or (for images composed of pixels) generic paint programs or (for drawings) some widely available drawing editor, and that is suitable for input to text formatters or for automatic translation to a variety of formats suitable for input to text formatters. A copy made in an otherwise Transparent file format whose markup, or absence of markup, has been arranged to thwart or discourage subsequent modification by readers is not Transparent. An image format is not Transparent if used for any substantial amount of text. A copy that is not "Transparent" is called "Opaque".

Examples of suitable formats for Transparent copies include plain ASCII without markup, Texinfo input format, LaTeX input format, SGML or XML using a publicly available DTD, and standard-conforming simple HTML, PostScript or PDF designed for human modification. Examples of transparent image formats include PNG, XCF and JPG. Opaque formats include proprietary formats that can be read and edited only by proprietary word processors, SGML or XML for which the DTD and/or processing tools are not generally available, and the machine-generated HTML, PostScript or PDF produced by some word processors for output purposes only.

The "Title Page" means, for a printed book, the title page itself, plus such following pages as are needed to hold, legibly, the material this License requires to appear in the title page. For works in formats which do not have any title page as such, "Title Page" means the text near the most prominent appearance of the work's title, preceding the beginning of the body of the text.

The "publisher" means any person or entity that distributes copies of the Document to the public.

A section "Entitled XYZ" means a named subunit of the Document whose title either is precisely XYZ or contains XYZ in parentheses following text that translates XYZ in another language. (Here XYZ stands for a specific section name mentioned below, such as "Acknowledgements", "Dedications", "Endorsements", or "History".) To "Preserve the Title" of such a section when you modify the Document means that it remains a section "Entitled XYZ" according to this definition.

The Document may include Warranty Disclaimers next to the notice which states that this License applies to the Document. These Warranty Disclaimers are considered to be included by reference in this License, but only as regards disclaiming warranties: any other implication that these Warranty Disclaimers may have is void and has no effect on the meaning of this License.

2. VERBATIM COPYING

You may copy and distribute the Document in any medium, either commercially or noncommercially, provided that this License, the copyright notices, and the license notice saying this License applies to the Document are reproduced in all copies, and that you add no other conditions whatsoever to those of this License. You may not use technical measures to obstruct or control the reading or further copying of the copies you make or distribute. However, you may accept compensation in exchange for copies. If you distribute a large enough number of copies you must also follow the conditions in section 3.

You may also lend copies, under the same conditions stated above, and you may publicly display copies.

3. COPYING IN QUANTITY

If you publish printed copies (or copies in media that commonly have printed covers) of the Document, numbering more than 100, and the Document's license notice requires Cover Texts, you must enclose the copies in covers that carry, clearly and legibly, all these Cover Texts: Front-Cover Texts on the front cover, and Back-Cover Texts on the back cover. Both covers must also clearly and legibly identify you as the publisher of these copies. The front cover must present the full title with all words of the title equally prominent and visible. You may add other material on the covers in addition. Copying with changes limited to the covers, as long as they preserve the title of the Document and satisfy these conditions, can be treated as verbatim copying in other respects.

If the required texts for either cover are too voluminous to fit legibly, you should put the first ones listed (as many as fit reasonably) on the actual cover, and continue the rest onto adjacent pages.

If you publish or distribute Opaque copies of the Document numbering more than 100, you must either include a machine-readable Transparent copy along with each Opaque copy, or state in or with each Opaque copy a computer-network location from which the general network-using public has access to download using public-standard network protocols a complete Transparent copy of the Document, free of added material. If you use the latter option, you must take reasonably prudent steps, when you begin distribution of Opaque copies in quantity, to ensure that this Transparent copy will remain thus accessible at the stated location until at least one year after the last time you distribute an Opaque copy (directly or through your agents or retailers) of that edition to the public.

It is requested, but not required, that you contact the authors of the Document well before redistributing any large number of copies, to give them a chance to provide you with an updated version of the Document.

4. MODIFICATIONS

You may copy and distribute a Modified Version of the Document under the conditions of sections 2 and 3 above, provided that you release the Modified Version under precisely this License, with the Modified Version filling the role of the Document, thus licensing distribution and modification of the Modified Version to whoever possesses a copy of it. In addition, you must do these things in the Modified Version:

- A. Use in the Title Page (and on the covers, if any) a title distinct from that of the Document, and from those of previous versions (which should, if there were any, be listed in the History section of the Document). You may use the same title as a previous version if the original publisher of that version gives permission.
- B. List on the Title Page, as authors, one or more persons or entities responsible for authorship of the modifications in the Modified Version, together with at least five of the principal authors of the Document (all of its principal authors, if it has fewer than five), unless they release you from this requirement.
- C. State on the Title page the name of the publisher of the Modified Version, as the publisher.
- D. Preserve all the copyright notices of the Document.
- E. Add an appropriate copyright notice for your modifications adjacent to the other copyright notices.
- F. Include, immediately after the copyright notices, a license notice giving the public permission to use the Modified Version under the terms of this License, in the form shown in the Addendum below.
- G. Preserve in that license notice the full lists of Invariant Sections and required Cover Texts given in the Document's license notice.
- H. Include an unaltered copy of this License.
- I. Preserve the section Entitled "History", Preserve its Title, and add to it an item stating at least the title, year, new authors, and publisher of the Modified Version as given on the Title Page. If

there is no section Entitled "History" in the Document, create one stating the title, year, authors, and publisher of the Document as given on its Title Page, then add an item describing the Modified Version as stated in the previous sentence.

- J. Preserve the network location, if any, given in the Document for public access to a Transparent copy of the Document, and likewise the network locations given in the Document for previous versions it was based on. These may be placed in the "History" section. You may omit a network location for a work that was published at least four years before the Document itself, or if the original publisher of the version it refers to gives permission.
- K. For any section Entitled "Acknowledgements" or "Dedications", Preserve the Title of the section, and preserve in the section all the substance and tone of each of the contributor acknowledgements and/or dedications given therein.
- L. Preserve all the Invariant Sections of the Document, unaltered in their text and in their titles. Section numbers or the equivalent are not considered part of the section titles.
- M. Delete any section Entitled "Endorsements". Such a section may not be included in the Modified Version.
- N. Do not retitle any existing section to be Entitled "Endorsements" or to conflict in title with any Invariant Section.
- O. Preserve any Warranty Disclaimers.

If the Modified Version includes new front-matter sections or appendices that qualify as Secondary Sections and contain no material copied from the Document, you may at your option designate some or all of these sections as invariant. To do this, add their titles to the list of Invariant Sections in the Modified Version's license notice. These titles must be distinct from any other section titles.

You may add a section Entitled "Endorsements", provided it contains nothing but endorsements of your Modified Version by various parties -- for example, statements of peer review or that the text has been approved by an organization as the authoritative definition of a standard.

You may add a passage of up to five words as a Front-Cover Text, and a passage of up to 25 words as a Back-Cover Text, to the end of the list of Cover Texts in the Modified Version. Only one passage of Front-Cover Text and one of Back-Cover Text may be added by (or through arrangements made by) any one entity. If the Document already includes a cover text for the same cover, previously added by you or by arrangement made by the same entity you are acting on behalf of, you may not add another; but you may replace the old one, on explicit permission from the previous publisher that added the old one.

The author(s) and publisher(s) of the Document do not by this License give permission to use their names for publicity for or to assert or imply endorsement of any Modified Version.

5. COMBINING DOCUMENTS

You may combine the Document with other documents released under this License, under the terms defined in section 4 above for modified versions, provided that you include in the combination all of the Invariant Sections of all of the original documents, unmodified, and list them all as Invariant Sections of your combined work in its license notice, and that you preserve all their Warranty Disclaimers.

The combined work need only contain one copy of this License, and multiple identical Invariant Sections may be replaced with a single copy. If there are multiple Invariant Sections with the same name but different contents, make the title of each such section unique by adding at the end of it, in parentheses, the name of the original author or publisher of that section if known, or else a unique number. Make the same adjustment to the section titles in the list of Invariant Sections in the license notice of the combined work.

In the combination, you must combine any sections Entitled "History" in the various original documents, forming one section Entitled "History"; likewise combine any sections Entitled "Acknowledgements",

and any sections ${\tt Entitled}$ "Dedications". You must delete all sections ${\tt Entitled}$ "Endorsements".

6. COLLECTIONS OF DOCUMENTS

You may make a collection consisting of the Document and other documents released under this License, and replace the individual copies of this License in the various documents with a single copy that is included in the collection, provided that you follow the rules of this License for verbatim copying of each of the documents in all other respects.

You may extract a single document from such a collection, and distribute it individually under this License, provided you insert a copy of this License into the extracted document, and follow this License in all other respects regarding verbatim copying of that document.

7. AGGREGATION WITH INDEPENDENT WORKS

A compilation of the Document or its derivatives with other separate and independent documents or works, in or on a volume of a storage or distribution medium, is called an "aggregate" if the copyright resulting from the compilation is not used to limit the legal rights of the compilation's users beyond what the individual works permit. When the Document is included in an aggregate, this License does not apply to the other works in the aggregate which are not themselves derivative works of the Document.

If the Cover Text requirement of section 3 is applicable to these copies of the Document, then if the Document is less than one half of the entire aggregate, the Document's Cover Texts may be placed on covers that bracket the Document within the aggregate, or the electronic equivalent of covers if the Document is in electronic form. Otherwise they must appear on printed covers that bracket the whole aggregate.

8. TRANSLATION

Translation is considered a kind of modification, so you may distribute translations of the Document under the terms of section 4. Replacing Invariant Sections with translations requires special permission from their copyright holders, but you may include translations of some or all Invariant Sections in addition to the original versions of these Invariant Sections. You may include a translation of this License, and all the license notices in the Document, and any Warranty Disclaimers, provided that you also include the original English version of this License and the original versions of those notices and disclaimers. In case of a disagreement between the translation and the original version will prevail.

If a section in the Document is Entitled "Acknowledgements", "Dedications", or "History", the requirement (section 4) to Preserve its Title (section 1) will typically require changing the actual title.

9. TERMINATION

You may not copy, modify, sublicense, or distribute the Document except as expressly provided under this License. Any attempt otherwise to copy, modify, sublicense, or distribute it is void, and will automatically terminate your rights under this License.

However, if you cease all violation of this License, then your license from a particular copyright holder is reinstated (a) provisionally, unless and until the copyright holder explicitly and finally terminates your license, and (b) permanently, if the copyright holder fails to notify you of the violation by some reasonable means prior to

60 days after the cessation.

Moreover, your license from a particular copyright holder is reinstated permanently if the copyright holder notifies you of the violation by some reasonable means, this is the first time you have received notice of violation of this License (for any work) from that copyright holder, and you cure the violation prior to 30 days after your receipt of the notice.

Termination of your rights under this section does not terminate the licenses of parties who have received copies or rights from you under this License. If your rights have been terminated and not permanently reinstated, receipt of a copy of some or all of the same material does not give you any rights to use it.

10. FUTURE REVISIONS OF THIS LICENSE

The Free Software Foundation may publish new, revised versions of the GNU Free Documentation License from time to time. Such new versions will be similar in spirit to the present version, but may differ in detail to address new problems or concerns. See http://www.gnu.org/copyleft/.

Each version of the License is given a distinguishing version number. If the Document specifies that a particular numbered version of this License "or any later version" applies to it, you have the option of following the terms and conditions either of that specified version or of any later version that has been published (not as a draft) by the Free Software Foundation. If the Document does not specify a version number of this License, you may choose any version ever published (not as a draft) by the Free Software Foundation. If the Document specifies that a proxy can decide which future versions of this License can be used, that proxy's public statement of acceptance of a version permanently authorizes you to choose that version for the Document.

11. RELICENSING

"Massive Multiauthor Collaboration Site" (or "MMC Site") means any World Wide Web server that publishes copyrightable works and also provides prominent facilities for anybody to edit those works. A public wiki that anybody can edit is an example of such a server. A "Massive Multiauthor Collaboration" (or "MMC") contained in the site means any set of copyrightable works thus published on the MMC site.

"CC-BY-SA" means the Creative Commons Attribution-Share Alike 3.0 license published by Creative Commons Corporation, a not-for-profit corporation with a principal place of business in San Francisco, California, as well as future copyleft versions of that license published by that same organization.

"Incorporate" means to publish or republish a Document, in whole or in part, as part of another ${\tt Document}$.

An MMC is "eligible for relicensing" if it is licensed under this License, and if all works that were first published under this License somewhere other than this MMC, and subsequently incorporated in whole or in part into the MMC, (1) had no cover texts or invariant sections, and (2) were thus incorporated prior to November 1, 2008.

The operator of an MMC Site may republish an MMC contained in the site under CC-BY-SA on the same site at any time before August 1, 2009, provided the MMC is eligible for relicensing.

ADDENDUM: How to use this License for your documents

To use this License in a document you have written, include a copy of the License in the document and put the following copyright and license notices just after the title page:

Copyright (c) YEAR YOUR NAME.

Permission is granted to copy, distribute and/or modify this document under the terms of the GNU Free Documentation License, Version 1.3 or any later version published by the Free Software Foundation; with no Invariant Sections, no Front-Cover Texts, and no Back-Cover Texts. A copy of the license is included in the section entitled "GNU Free Documentation License".

If you have Invariant Sections, Front-Cover Texts and Back-Cover Texts, replace the "with...Texts." line with this:

with the Invariant Sections being LIST THEIR TITLES, with the Front-Cover Texts being LIST, and with the Back-Cover Texts being LIST.

If you have Invariant Sections without Cover Texts, or some other combination of the three, merge those two alternatives to suit the situation.

If your document contains nontrivial examples of program code, we recommend releasing these examples in parallel under your choice of free software license, such as the GNU General Public License, to permit their use in free software.